



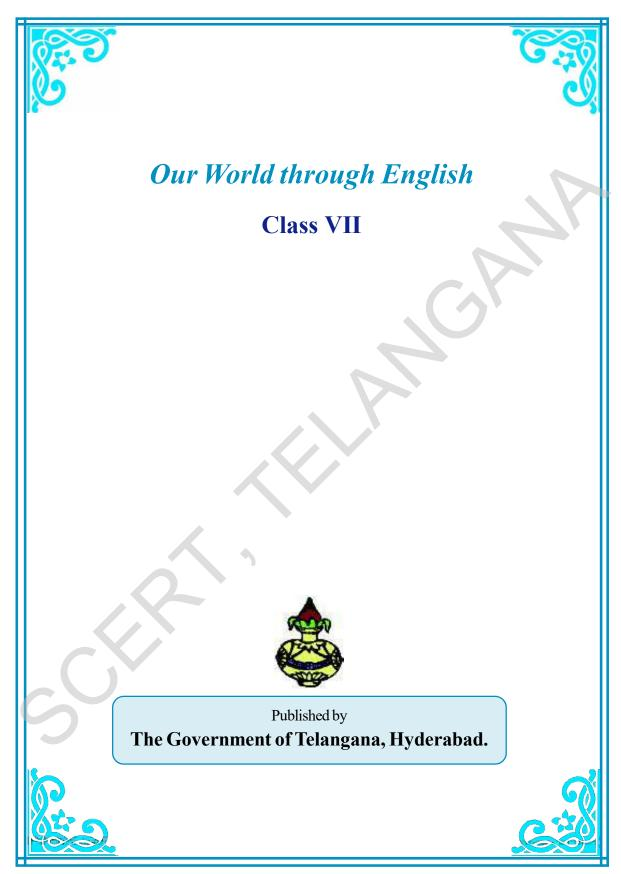
State Council of Educational Research and Training Telangana, Hyderabad



Published by The Government of Telangana

Government's Gift for Students' Progress







© Government of Telangana, Hyderabad.

First Published 2012

New Impressions 2013, 2014, 2015, 2016, 2017, 2018, 2019, 2020, 2021, 2022, 2023, 2024

All rights reserved

No part of this publication may be reproduced, stored in a retrieval system, or transmitted, in any form or by any means without the prior permission in writing of the publisher, nor be otherwise circulated in any form of binding or cover other than that in which it is published and without a similar condition including this condition being imposed on the subsequent purchaser.

The copyright holder of this book is the Director of School Education, Hyderabad, Telangana.

This book has been printed on 90 G.S.M. Maplitho Title Page 250 G.S.M. White Art Card

Government's Gift for Students' Progress 2024-25

Printed in India at the Telangana Govt. Textbook Press, Mint Compound, Hyderabad, Telangana.

Preface

The State Council of Educational Research and Training has developed the State Curriculum Framework - 2011 and Position Papers in tune with the National Curriculum Framework - 2005 and the Right to Education Act - 2009. Accordingly a new set of textbooks have been designed to be introduced in a phased manner. In the year 2012-13, the first of this series of textbooks have been developed for classes I, II, III, VI, and VII. Practicing teachers have been involved in the production of the books along with the state level and national level experts.

Hitherto, English was introduced in Non-English Medium Schools in class III. The State Government introduced English for the first time in class - I in 2011-12 in all Non-English Medium Schools also. This year, i.e., 2012-13, English is being introduced in class II in all Non-English Medium Schools. With this, all classes from I to X will have English as one of the subjects, irrespective of the medium of instruction. Therefore, in order to have parity among students of English and non-English medium students, a common English Textbook is introduced in all media from June 2012. Moreover, since IT enabled learning, multilingualism, and language across the curriculum would greatly enhance the child's learning, it would not be a problem for the non-English medium child to learn English as effectively as the child in English medium does. This single textbook norm is already in practice in many states including Tamilnadu, Bihar, and Kerala. Further, students of all media have a common English Textbook at Intermediate level in our state.

This textbook, "Our World through English" class VI, is an integrated one in the sense it has the Main Reader component, the Supplementary Reader component and the Workbook component interwoven into a single textbook. Hence, these components are found in each and every unit. The language skills like listening, speaking, reading, and writing are integrated in the larger context of the themes as suggested in the NCF - 2005. The activities are so designed as to ensure the holistic treatment of language.

Inclusion of Gender Sensitivity and Child Sexual Abuse in School Text Books published by School Education Department with support of UNICEF is taken up to ensure protection of children through various interventions like personal safety rules, gender sensitivity, child sexual abuse, self esteem and life skills. In these areas safety mechanisms and laws related to child protection are taken care of. Hence, the teachers must know about these things and bring awareness among all the stakeholders.

The main aim of teaching English is to help learners evolve themselves as independent users of English. I hope this textbook will help teachers and students achieve this by making the teaching-learning process effective.

I thank all the institutions and experts at the state and national level, the members of the textbook Production and Development Committees, the staff members of the SCERT, T.S, Hyderabad and all others who have contributed directly or indirectly for the successful production of this textbook.

Our special thanks to Faculty of School of Education Tata Institute of Social Sciences (TISS), Hyderabad and Sri Ramesh Khade, Communication Officer, CETE, TISS-Mumbai and Designers identified by SCERT for their technical support in redesigning of the textbooks.

Any suggestions for the improvement of this book are welcome. 29-02-2012

Hyderabad

Smt. B.Seshu Kumari Director, SCERT, Hyderabad



NATIONAL ANTHEM

Jana-gana-mana-adhinayaka, jaya he
Bharata-bhagya-vidhata.
Punjab-Sindh-Gujarat-Maratha
Dravida-Utkala-Vanga
Vindhya-Himachala-Yamuna-Ganga
Uchchala-Jaladhi-taranga.
Tava shubha name jage,
Tava shubha aasisha mage,
Gahe tava jaya gatha,
Jana-gana-mangala-dayaka jaya he
Bharata-bhagya-vidhata.
Jaya he, jaya he, jaya he,
Jaya jaya jaya, jaya he!

- Rabindranath Tagore

PLEDGE

"India is my country. All Indians are my brothers and sisters.

I love my country, and I am proud of its rich and varied heritage.

I shall always strive to be worthy of it.

I shall give my parents, teachers and all elders respect,
and treat everyone with courtesy. I shall be kind to animals.

To my country and my people, I pledge my devotion.

In their well-being and prosperity alone lies my happiness."

- Pydimarri Venkata Subba Rao

	CONTENTS				
Unit	Contents	Syllabus Coverage	Page No.		
Readiness Programme	Bridging gap activities	June			
1. A. Reading B. Reading (Poem) C. Reading	The Town Mouse and the Country Mous The Town Child & The Country Child The New Blue Dress	June-July	1-22		
2. A. Reading B. Reading (Poem) C.Reading	C.V.Raman, the Pride of India It's Change Susruta, an Ancient Plastic Surgeon	July	23-39		
3. A. Reading B. Reading (Poem) C. Reading	Puru, the Brave Home They Brought Her Warrior Dead The Magic of Silk	Aug	40-56		
4. A. Reading B. Reading (Poem) C. Reading	Tenali Paints a Horse Dear Mum The Emperor's New Clothes	Sept	57-71		
5. A. Reading B. Reading (Poem) C. Reading	A Trip to Andaman My Trip to the Moon Sindbad, the Sailor	} Oct-Nov	72-85		
6. A. Reading B. Reading (Poem) C. Reading	A Hero My Nasty Adventure Learn How to Climb Trees	Nov-Dec	86-101		
7. A. Reading B. Reading (Poem) C. Reading	The Wonderful World of Chess Chess Koneru Humpy] Jan	102-120		
8. A. Reading B. Reading (Poem) C. Reading	Snakes in India Trees A Letter from Mother Earth	} Feb	121-133		
APPENDICES Appendix-I: Texts for Listening 134-139 Appendix-II: About the Textbook and Assessment Procedures 140-148 Note: All the 'C' Readings are meant for pleasure reading and not for assessment.					

ACKNOWLEDGEMENTS

The State Council of Educational Research and Training, Telangana is most grateful to the following for their valuable contributions in the development of this book - Professor R.K.Agnihotri, Dr.A.L.Khanna, and Dr. K.N.Anandan.

The Council also thanks the following authors, copyright holders for permission to use stories, articles, and poems included in this book.

The New Blue Dress, Sindbad, the Sailor and The Magic of Silk from English – 400 developed by The English and Foreign Languages University, Hyderabad; C.V.Raman and Susruta, an Ancient Plastic Surgeon from the Children's Book Trust, New Delhi.

It has not been possible to trace the copyright in all the cases. The publishers apologise for any omissions and would be glad to hear from any such unacknowledged copyright holders






Unit 1

The Town Mouse and the Country Mouse



Look at these two pictures and answer the questions that follow:



- 1. Write the differences you notice between the things you see in the two pictures.
- 2. Where do you think life is peaceful? Why?
- 3. Do animals feel the same like you?

Oral Discourse: Talk on - The place you like to live (a town or a village).

Substantiate your opinion.

Here is the story of "The Town Mouse and the Country Mouse." Would you like to know how the Town Mouse feels when he visits the countryside?



The Town Mouse and the Country Mouse

The town mouse and the country mouse were cousins. They often wrote to each other. One day, the country mouse got this letter from his cousin.

*ഉ*യ്യാളെ അത്രെ പ്രത്യാള പ്രത്രത്യാള പ്രത്യാള പ

Kitchen Cupboard, Mouse Town. 11 March 2012.

Dear cousin,

I have been ill with cough and my doctor feels I need a holiday. He has advised me to spend a week in the country-side. May I stay with you? Please give me an early reply.

With warm regards,

Yours affectionately, Town Mouse


To

Country Mouse, The Mouse Hole, Mouse Country.

ജെത്തെയുതെയുതെയുത്തെയു

Receiving the invitation from the country mouse, the town mouse packed his bags and caught the next train to the countryside. The day was bright and sunny and soon the town mouse began to feel hot in the train.

"I wish there was an air-conditioned coach," he said to himself. "I feel very uncomfortable here".



However, there was nothing he could do about it. So, he grumbled to himself while the train chugged slowly into the country. The country mouse was waiting at the station.

"Oh, cousin", the town mouse said as soon as he got off the train. "The train was dreadful, I feel terribly hot and thirsty. I hope you have sometihing ice-cold for me to drink at home."

"Well, I have some water," said the country mouse. "But I can look around for some coconut water if you like."

"Coconut water?" asked the town mouse in horror. "Don't you have any orange juice or lemonade?"

"I am afraid not," replied his cousin. "But I found a very nice piece of root today and a tender bit of sugar-cane. I'm sure you will enjoy that."

"Root? Sugar-cane?" the town mouse exclaimed. "But I don't eat raw food like that."

The country mouse said, "This is what we eat in the country. So, I'm afraid you too have to eat this. Try it. It's not bad."

The town mouse did not enjoy his dinner at all. He nibbled at the root and the sugarcane and then said he wanted to sleep. The country mouse showed a corner in the mouse hole and said, "There you are; you can sleep there."

"On the ground?" asked the town mouse. "Do I have to sleep on the ground?"

"Yes, this is how we sleep in the country," his cousin answered.

As the town mouse lay down on the hard, cold ground, he suddenly thought of something. "Cousin," he called out.

"Yes, what is it?" the country mouse asked.

"Why is it so quiet here? Where are all the cars and lorries? Where are the radios and the televisions? Where are all the lights?"

"This is how it is in the country," his cousin replied. "It's always quiet in the country. Sometimes it is quieter than today. My grandfather says that our village is the quietest among all the villages in our district." "Oh! Is it? The country is a strange place," said the town mouse. But he said to himself, "I don't think I like this place."

Next morning, the town mouse found that there was no breakfast ready. His cousin told him that they had to go to the nearby farm in search of food.

"We are sure to find something there," he said. "A nice piece of root or a tender bit of sugar-cane."

But the town mouse had enough. "Thank you, cousin," he said. "But I think I'll catch the next train home. I have suddenly remembered that I have forgotten something."

A few days later, the country mouse wrote to his cousin, the town mouse. Here is the letter.

«incircircircircircircircircircircir

Mouse Hole, Mouse Country. 22 March 2012.

My dear cousin,

I hope you are well. I am worried about you. I would like to visit you and make sure you are alright.

With love,

Your cousin, Country Mouse

To
Town Mouse,
Kitchen Cupboard,
Mouse Town.



The town mouse received the letter and read it. Since he was in a hurry, he sent a telegram to the country mouse. Here is his telegram.

OVERJOYED (.) COME SOON (.) TOWN MOUSE

A few days later, the country mouse arrived in the town. He was surprised by the noise and the lights.

"Why are there lights even in the middle of the night?" he asked.

"This is the town," his cousin replied. "Here there are lights even in the middle of the day."

"And what is this dreadful noise that never stops?" asked the country mouse.

"That is the traffic," the town mouse replied. "That is the noise made by buses, lorries, cars and aeroplanes."

But the country mouse did not like it at all. "All this noise has made my head ache," he said. "Could I have some water to drink?"

"Why only water?" said the town mouse. "Look at what there is for you - ice cold lemonade, orange juice ... which one do you want?"

"Just some water," answered the country mouse. "Some water and a little bit of food."



"I have plenty of food, cousin," said the town mouse proudly. "You can eat as much as you like."

Sure enough, the house of the town mouse at the back of a kitchen cupboard was full of most delicious food.

There was bread and jam, different kinds of fruits, slabs of chocolate and a huge piece of lovely cheese.

"Eat, cousin, eat," said the town mouse. But just then, there was a sound like a thunder and the town mouse shouted. "Run, cousin, run, run."

The town mouse pushed the country mouse out through a hole in the back of the cupboard. The country mouse felt his heart beating very fast, "But what is it?" he asked.

"Sssh....," whispered the town mouse. "Wait".

When everything was silent again, the town mouse crept out of the hole. He was quite cheerful again.

"Come out now, cousin," he said. "That was only somebody opening the cupboard door. We are safe now."

But they were not safe for very long. Twice more, they had to run for safety when somebody opened the cupboard door.

The country mouse got quite tired of running and hiding. "I want to go back to the country," he said. "We may not get much food there, but at least we can eat in peace."

So, the next day, the country mouse went back to his house in the country and the town mouse stayed on in his cupboard in the town. And as far as I know, they did not visit each other again.



country (n): village/an area outside towns or cities with fields and farms.

affectionately (adv): lovingly/showing caring feelings and love

pack(v): to put clothes etc., into a bag in preparation for a trip away from

home

uncomfortable (adj): unpleasant

grumble (v): to complain about something in a bad-tempered way

chug (v): to move making the sound of an engine

dreadful (adj): very bad/unpleasant

I. Answer the following questions:

- 1. Why did the town mouse want to go to the countryside?
- 2. Describe the town mouse's experience in the countryside.
- 3. What differences do you find between the country and the town?
- 4. How can you say that the town mouse could not enjoy the dinner offered by the country mouse?
- 5. What would happen if the person who opened the cupboard found any of the mice?
- 6. Why did the town mouse travel in an ordinary train?
- 7. Why did the country mouse go back to his house in the country?
- 8. How can you say that the town mouse was not comfortable in the country?
- 9. How are the streets of a town different from those of a village?
- 11. Describe the life style of the country mouse in two or three sentences.
- 12. "The town mouse and the country mouse did not visit each other again." Why? Give reasons for your answer.

11.	Cho	pose the best answer from the choices given to complete each sent	ence.	
	1.	The town mouse and the country mouse are	()
		(a) friends (b) cousins (c) classmates		
	2.	The house of the town mouse was	()
		(a) a field in a village.		
		(b) a building in a village.		
		(c) a kitchen cupboard in a town		
	3.	The house of the town mouse was		
		(a) full of most delicious food.	71	
		(b) full of sugar-canes and roots.		
		(c) full of coconut water.		
	4.	At the end of the story the country mouse	()
		(a) went back to his country.		
		(b) stayed in the town.		
		(c) visited the town mouse.		
Ш	Sa	y whether the following statements are TRUE / FALSE. Correct	the wi	rong
111.		itements.	the W	· ong
	1	The country means lives in a term	(`
	1.	The country mouse lives in a town.	()
	2. 3.	The town mouse felt very comfortable in the train. It was hot when the town mouse travelled to the countryside.	()
	3. 4.	The town mouse liked to eat cooked food.	()
	5.	There are more lights, cars and lorries in the town than in the village.	()
	J.	There are more lights, cars and formes in the town than in the vinage.	(,
(*	A)	Vocabulary		
I.	Th	e following sentences are from your lesson. Read them carefully	v and	tick
1.) the correct meaning of the underlined word in each sentence.	, and	ticix
	1.	He has asked me to spend a week in the countryside.		
		(a) a land with towns and cities		
		(b) a neighbouring country		
		(c) a land outside towns and cities with fields, woods etc		
	2.7	Γhe town mouse <u>packed</u> his bags.		
		(a) put something in a container so that it can be stored		
		(b) put clothes etc., into a bag in preparation for a trip away from	ı home	;
		(c) put expensive things in a bag so as to keep them safe		

- 3. The day was bright and sunny.
 - (a) with a lot of bright light from the sun
 - (b) with a cool wind from the east
 - (c) without rain
- 4. He nibbled at the root and the sugar-cane.
 - (a) took a large quantity of food
 - (b) took a small quantity of food showing a slight interest
 - (c) took food with a great interest
- 5. The country mouse <u>arrived</u> in town.
 - (a) left for a place
 - (b) got to a place
 - (c) left a place
- II. Fill in the blanks using appropriate phrases given below.

looked around, plenty of, full of, piece of, got off

Rambabu started his journey to his grandfather's village in Warangal District. He caught a train to reach the village. The train arrived at the station. At that time, he was hungry and thirsty. As soon as he _______ the train, he wanted to drink and eat something. So he ______ but found nothing to eat or drink. He started walking towards his grandfather's house. On the way he found a shop which was ______ cool drinks. He had ______ money. So he bought a cool drink and a ______ bread.

III. Read the following sentence from your lesson and identify the underlined expression.

He nibbled at the root and the <u>sugar-cane</u>. The expression *sugar-cane* is a compound noun. It is a combination of two nouns.

sugar + cane = sugar-cane

Now read your lesson and pick out at least two compound nouns.

Let's form some compound nouns now.

Join each word in column $-\mathbf{A}$ with a suitable word in column $-\mathbf{B}$ to form compound nouns. The first one is done for you.

Column - A	Column – B	Compound Word
birth	cycle	birthday
door	bell	
fire	kerchief	
hand	light	
moon	shine	
motor	way	
sun	wood	
gate	day	



I. Read the following sentences and notice the underlined words.

It's always <u>quiet</u> in the country. Sometimes it is <u>quieter</u> than today. My grandfather says that our village is the <u>quietest</u> among all the villages in our district.

The underlined words are adjectives. But they are in different degrees of comparison. The first one is in positive degree. The second and the third are in comparative and superlative degrees respectively.

Positive Degree	Comparative Degree	Superlative Degree
quiet	quieter	quietest

Here is a list of adjectives. Write the other degrees of them. The first one is done for you. (Use a dictionary and check your work.)

Note: Usually short words take 'er' and 'est' as suffixes to form other degrees.

Positive Degree	Comparative Degree	Superlative Degree
dark	darker	darkest
small		
rich		
safe		
clever		
tall		
bright		

Note: Words with two or more than two syllables take	'more' and	'most' respective	ly in
comparative degree and superlative degree.		_	

	Positive Degree	Comparative Degree	Superlative Degree
	useful	more useful	most useful
	beautiful		
	interested		
	doubtful		
	precious		
	delicious		
	dreadful		
	cheerful		
No	te: Unlike the above so	me words change completely i	n other degrees.
	Positive Degree	Comparative Degree	Superlative Degree
	much	more	most
	good		
	bad		
	far		
II.	Read the following s	entence from your lesson an	d notice the underlined word.
	May I stay with yo	ou?	
			ed to take or give permission in a
	formal way.	1	
	But 'can' is used to tal	ke or give permission in an inf	formal way.
	* <u>Can</u> I leave this p	place? (Taking permission)	
	* You <u>can</u> go now.	(Giving permission)	
	'May' has another us	e also. It is used to express pos	rsibility.
	e.g. It <u>may</u> rain today		
1.	Read the following so from the choices giv		nean. Choose the right answer
	1. May I come in, Si	r?	()
	(a) giving permis	sion	
	(b) taking permiss	sion	
	(c) expressing po	ssibility	
	10 Go	vernment's Gift for Students' Progres	s

	2.	Sindhu may come to India next month.	()			
		(a) giving permission					
		(b) taking permission					
		(c) expressing possibility					
	3.	You may use my cell phone if you need.	()			
		(a) giving permission					
		(b) taking permission					
		(c) expressing possibility					
	4.	Can I take leave of you?)			
		(a) taking permission in a formal way					
		(b) taking permission in an informal way					
		(c) expressing possibility					
	5.	The dog may attack you if you run.	()			
		(a) giving permission					
		(b) taking permission					
		(c) expressing possibility					
2.	Rev	write the following sentences as directed.					
-• 1.		e boy seems to cry if you do not buy an ice-cream for him.					
•	1110	(Express this using 'may'.)					
Ans	wer	The boy may cry if you do not buy an ice-cream for him.					
2.		can use my camera if you need. (Give permission using 'may'.)					
A :							
3.	He	seems to be a nice man. (Express this possibility using 'may'.)					
A :	110	seems to be a mee man. (Express this possionity using may .)					
1.	You want to leave the class now. (Take permission using 'may'.)						
A :	100	was to the class no in (canto permassion using inaly i)					
5.	Rai	u wants to use your water bottle. (Give permission using 'may'.)					
A :							
	Res	ad the following sentence from your lesson.					
		ish there was an air-conditioned coach.					
		ve sentence expresses unreal past.					
		"wish + subject + past tense" to express unreal past. This sentence	means.	•••			
am	sor	ry there is no air- conditioned coach.					

Now express the wishes of the people mentioned below using unreal past (wish + subject + past tense). The first one is done for you.

- 1. Sindhu has missed her school bus. She has to go to school urgently. She wishes to have a car. How would Sindhu express her wish?
- A: I wish I had a car.
- 2. Anita wants to abolish the system of exams. She wishes to be the Prime Minister. How would Anita express her wish?

A:

3. Srinu's father has a car. He wishes to drive that car. But he doesn't know how to drive a car. How would Srinu express his wish?

A: _____

4. Sharmila wants to play tennis. But she doesn't have a tennis racket. How would Sharmila express her wish?

A:

5. Mahendra wants to get first rank in the class. But he can't. How would Mahendra express his wish?

A:



- I. Write a letter to your friend inviting him / her to your village to spend summer holidays. Write about your family and the places where you will take him/her.
- II. Imagine you were the town mouse / country mouse and write a description of your visit.

How well did I write?

Fill in the boxes using yes/ somewhat/ no.				
I was able to write a letter and description.				
The sentences I used were properly connected.				
I was able to express my ideas in apt words.				
The ideas were arranged in proper sequence.				
I used proper punctuation marks.				

How well did I edit my work?

Fill in the boxes using yes/ somewhat/ no.			
I deleted the excess words.			
I corrected the wrong forms of words.			
I corrected the punctuation errors.			
I added new words wherever necessary.			
I corrected the misspelt words.			



I. Study the table given below and observe the changing patterns of unemployment in some advanced countries. Answer the questions that follow.

UNEMPLOYMENT RATES (INPERCENT) IN ADVANCED COUNTRIES

COUNTRY	2000	2001	2002	2003	2004	2005	2006	
U.S.A	4.0	4.8	5.8	6.0	5.5	5.2	5.2	Ī
GERMANY	7.8	7.9	8.7	9.6	9.2	9.5	9.3	
FRANCE	9.1	8.4	8.9	9.5	9.7	9.8	9.6	
ITALY	10.6	9.5	9.0	8.7	8.5	8.1	7.8	
SPAIN	13.9	10.6	11.5	11.5	11	9.1	8.0	
JAPAN	4.7	5.0	5.4	5.3	4.7	4.3	4.1	Į.
U.K.	5.5	5.1	5.2	5.0	4.8	4.7	4.8	F
CANADA	6.9	7.2	7.7	7.6	7.2	6.8	6.7	ט

- 1. How many countries are compared in the given table?
- 2. What period does the table represent?
- 3. Which country has the least unemployment rate in 2005?
- 4. Which country has a decrease of nearly 6% in unemployment rate between 2000 and 2006?
- 5. In the case of every country we can notice that (Choose the correct answer.)
 - (a) the unemployment rate is steadily increasing.
 - (b) the unemployment rate is steadily decreasing.
 - (c) the unemployment rate is fluctuating i.e., sometimes it rises and sometimes it falls.
- 6. Which year recorded the highest unemployment rate for many countries?
- 7. Which country recorded the least fluctuations in the unemployment rate?

Listening & Speaking

I. An old student of your school visits your school. Your teacher introduces her to your class like this. (Now the teacher has to read the following passage.)



My dear students! Look, who is here! This is Kumari Nithya. I am very happy to introduce her to you. She was my student; I mean, a student of this school. You know, she is now working as a software engineer in a big company. When I remember Nithya, I see a pretty little girl with two plaits sitting in the first row eagerly waiting for a chance to speak. She would answer any question at the drop of a hat.

When I talked to others, she would become restless and went on saying ma'am, ma'am, thrusting her hand into air. No wonder she passed S.S.C. in first class and scored more than 550 marks. I hope you have seen her name in our H.M.'s room, haven't you?

Going by her marks, don't think she is just a bookworm. She did equally well in sports and games. She led our school kabaddi team to state level competitions. There are many other things that I would like to share with you, but I'm leaving them, especially the naughty things, for her to share with you.

Now Nithya will address you. Nithya!

Imagine you are all grown up and have come back to visit your school. Introduce yourself to the teacher and the class, saying what you are doing in your life and how you feel about it.


II. Listen to the conversation between Sulochana and Madhavi. (Now the teacher has to read the conversation given in Annexure - 1, Unit - 1)

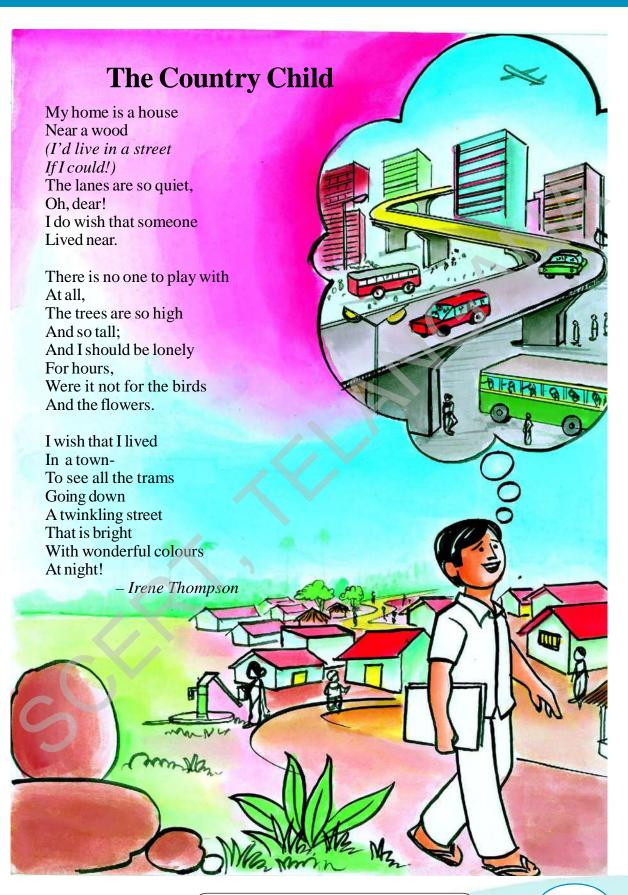
Now, work in pairs and talk about your experience of living in a town / village.

- III. In groups, read the story The Town Mouse and the Country Mouse by following the ideas given below. Convert the story in to a play. Write the script for first scene and perform a short play.
 - Read the story once again.
 - Identify the scenes.
 - Identify the characters for each scene.
 - Pick out the dialogues of the characters.
 - Identify the locations of the events.
 - Decide settings according to the scenes.
 - Assign roles to the members of the groups.
 - Enact the drama before the whole class.
- IV. Have a discussion in the whole class on how the performance could be improved in terms of delivery of dialogues, costumes, action, settings, etc.
- V. You have already written the script for one scene. Develop the other scenes in the same manner and make it a complete script for the play.

How well did I write the play script?

Fill in the boxes using yes/ somewhat/ no.			
I was able to fix the events of the play well.			
I fixed the characters of the play.			
I used appropriate dialogues in my play.			
I was able to express the feelings of the characters			
I concluded my play well.			
I was able to express my ideas in apt words.			
The sentences I used were properly connected.			
I used proper punctuation and spacing.			







feet (n): (here) people who walk in streets

tram (s): an electric vehicle that transports people in cities

meadow (n): a field with grass and often wild flowers

castle (n): a large strong building

lane (n): a narrow road in the countryside or in a town

twinkling (adj): shining strongly and then weakly

I. Answer the following questions:

- 1. Where does the town child want to live?
- 2. Why is there smoke in the towns?
- 3. There is one thing that the town child loves. What is it?
- 4. "There is no one to play with at all." This sentence means.....
 - (a) There are no people in villages.
 - (b) There are no players in villages.
 - (c) The villages have lesser population than the towns.
- 5. What is the wish of the country child?
- 6. Which child is able to watch meadows and lambs?
- 7. Why are the lanes in the country so quiet?
- 8. Why are nights colourful in towns?
- 9. Pick out the rhyming words from both the poems.

The first one is done for you.

go	row
hear	
bright	
blue	
hours	
near	

10. If you were given an option to live in a town or a country, where would you prefer to live? Give reasons for your option.



Conduct a Survey:

Study the following questionnaire and discuss the points in small groups.

Is your body something	Yes	No	May be
you keep clean and healthy?			
you respect and take care of?			
you use to express your feelings?			
you feel comfortable in?			
you feel secure and happy about?			
you feel peaceful about?			
that helps you create?			
you love?			
you know how to keep safe?			
you give and receive respect?			

Contact any five people in your school/your locality and ask the above questions. Collect information by ticking in the relevant column.

Analyse the results in the group and write a brief report on the result of your survey and present it before the class.

Use phrases as following:	
Most people think that	
A few people think that	
Anyone hardly thinks that	
No one thinks that	



The New Blue Dress

When spring came to the city of Cleveland in 1909, it did not change Gates Avenue. People who lived on the pretty streets near Gates Avenue were making gardens and painting their houses. But Gates Avenue continued to look dirty and ugly.

Gates Avenue was a short street, but it seemed longer because it was so ugly. Most of the families who lived there had very little money. They never expected to have any more.

Their houses had not been painted for many years, and they did not even have running water. The street itself was ugly too. There was no pavement, there was no streetlight; and the railroad at the end of Gates Avenue added noise and dirt.

The other girls in the school near Gates Avenue wore new and pretty clothes that spring. But the little girl from Gates Avenue still wore the dirty dress that she had worn all winter. Probably that was the only dress she owned.

Her teacher was very unhappy. The little girl was so nice! She always worked hard in school; she was always friendly and polite. Her face was dirty and her hair was untidy, but anyone could see that she was pretty under the dirt.

One day the teacher said, "Won't you wash your face before you come to school tomorrow morning? Please do that, just for me."

The next morning the child's pretty face was clean, and her hair tidy. Before the little girl went home that afternoon, the teacher said, "Now, dear, please ask your mother to wash your dress."



But the girl continued to wear the same dirty dress. "Her mother is probably not interested in her" the teacher thought. So she bought a bright blue dress and gave it to the little girl. The child took the gift eagerly and rushed home.

The next morning she came to school in the new blue dress, and she was very clean and tidy. She told her teacher, "My mother couldn't believe her eyes when she saw me this morning in my new dress. My father wasn't at home, but he'll see me at supper tonight." She was full of excitement.

When her father saw her in the new blue dress, he was amazed to find that he had a very pretty little girl. When the family ate supper, he was even more amazed to see a cloth on the kitchen table. The family had never used a table cloth before. "We're going to begin to be tidier here," his wife said. "I'm ashamed to be dirty when our daughter is so clean."

After supper, the mother began to wash the kitchen floor. Her husband watched silently for several moments. Then he went outside and began to repair the fence. The next evening, with the family's help, he began to make a garden.

During the following week, the man in the next house watched what his neighbour was doing. And by the end of the week, the man began to paint his house — for the first time in ten years. A few days later, the young minister of a church near Gates Avenue passed these two houses and saw two men working. For the first time he noticed that there was no pavement on Gates Avenue, and no streetlight, and no running water. "People who are trying so hard to make decent homes here deserve help," the minister thought. He asked some important citizens in the city to help them.

A few months later, because of the young minister, there was a pavement on Gates Avenue. There was a streetlight on the corner, and the houses had running water. Six months after the little girl got her new blue dress, Gates Avenue had become a tidy street where respectable citizens lived.

When people in other places heard the story of Gates Avenue, they began to organise their own 'clean up' campaigns. Since 1913, more than seven thousand towns and cities have organised campaigns for painting and repairing homes and making better lives for the people who live in them.

Who knows what will happen when a teacher gives a little girl a new blue dress?



running water: water coming from the main supply when taps are turned on

pavement (n): footpath

excitement (n): strong feeling

amazed (adj): filled with great wonder

decent (adj): respectable

community (n): people living in the same locality, who are considered as a unit

organise (v): to arrange / to make preparation

campaigns (n): series of planned activities to do something.

How well did I read?

Fill in the boxes using yes/ somewhat/ no.			
I enjoyed reading the passage.			
I got the idea of the passage on my own.			
I got the idea with the help of my friends in the group.			
The teacher helped me to understand the passage.			
I used the glossary given at the end of the passage.			

I. Answer the following questions:

- 1. What kind of street was Gates Avenue at the beginning of the story and what happened at the end?
- 2. Why do you think the teacher gave the blue dress to the little girl?
- 3. What change did the new blue dress bring in the little girl's house?
- 4. How did the change in the little girl's house influence the neighbours?
- 5. Do you think behaviour of people influence others all the time? Give examples?

Self Assessment

How well have I understood this unit?

Read and tick (\checkmark) in the appropriate box.

Indicators	Yes	Somewhat	No
I was able to talk about the place I like to live (Face sheet)			
I read and understood the text:			
A. The Town Mouse and the Country Mouse			
B. The Town Child and the Country Child (poem)			
C. The New Blue Dress			
I was able to understand the phrases, meanings and compound words, and able to do the exercises given under 'Vocabulary'.			
I was able to understand 'Degrees of comparison', the usage of 'may' and did the exercises given under 'Grammar'.			
I was able to write letter and description given under 'Writing'.			
I was able to do the activity given under Study Skills.			
I listened to and understood the conversation and performed a skit given under 'Listening and Speaking'.			
I was able to complete the 'Project Work' and present it to the class.			_

Unit 2

C.V. Raman, the Pride of India



Look at the pictures and answer the questions that follow:













- 1. Who are these people?
- 2. Tell your class what you know about them.
- 3. Do you want to be a scientist? Why?

Oral Discourse: Talk on - "Impact of scientific inventions on human life."

B Reading

On the busy Bowbazaar Street in Calcutta there was an old building. It was the headquarters of the Indian Association for Cultivation of Science. In December, on a fine evening in 1927, there was much excitement in one of its laboratories. Chandrasekhar Venkata Raman was showing a visitor some of his instruments when a young man, K.S.Krishnan, rushed in and announced, "Professor Compton has won the Nobel Prize."

Raman was equally delighted. "Excellent news," he said, smiling at the visitor and then he was lost in thought. "But look here, Krishnan," he said turning to the young man, "if this Compton Effect is true of X-rays, it must be true of light too."

A few years earlier, A.H.Compton had shown that the nature of X-rays changes when passed through matter. The

change was dependent on the kind of matter. This effect was called the 'Compton Effect.'



Could light also change its nature when passed through a transparent medium? That was the question that Raman asked himself. For five years he had been doing research in optics, the science of light. No sophisticated equipment was available in his laboratory, but Raman was confident that he could find the answer with some modifications in his equipment.

Four months later, on March 16, 1928, Raman announced his discovery of 'new radiation' (describing the behaviour of a beam of light passing through a liquid chemical) to an assembly of scientists at Bangalore (now called Bengaluru).

The world hailed the discovery as the 'Raman Effect'. For scientific research in this country, it was a red-letter day. His discovery caught the attention of the world. With equipment worth hardly Rs. 200/- and limited facilities, Raman was able to make a discovery which won him the Nobel Prize in physics in 1930.



Raman was born on November 7, 1888. Tiruchirapalli in Tamil Nadu. His father was a physics teacher in a college. He was a brilliant student right from the start. When Raman passed his matriculation, his parents were keen to send him abroad for higher studies. But on medical grounds, a British surgeon advised them against it and Raman stayed in the country to do the M.A. course at Presidency College in Madras (now called Chennai).

Science had already made an impression on him and he began to write research papers for science journals. When he was only 19, he became a member of the Indian Association for Cultivation of Science. Meanwhile, respecting his parents' wishes, he took up an administrative job in the Finance Ministry in Calcutta. His interest in science, however, did not flag. He used to spend his hours after office in the lab of the Association working throughout the night.

In his youth, Raman was mainly interested in acoustics, the science of sound. He studied how stringed instruments like the violin and the sitar could produce harmonious music.

He was elected to the Royal Society of London in 1924 and the British Government made him a knight of the British Empire in 1929. It was a high honour for any great scientist.

His advice to young scientists was to look at the world around them and not to confine themselves to their laboratories. "The essence of science," he said, "is independent thinking and hard work, not equipment."

C.V.Raman was the first Indian scholar who studied wholly in India and received the Nobel Prize. He was the first Asian and the first non-white to win such a great award in science. He passed away in 1970 on November 21. But his memories are with us. February 28, the day on which he discovered the 'Raman Effect', is celebrated as National Science Day to commemorate his remarkable achievement in science.

(Adapted from SCIENTISTS OF INDIA published by Children's Book Trust, New Delhi)



lost in thought: giving all your attention to something so that you do not notice

what is happening around you

transparent (adj): allowing you to see through it

sophisticated (adj): advanced and capable

equipment (n): the things that are needed for a particular activity

modification(n): change

discovery (n): the process of finding something that was not known about

before

red-letter day (idiom): an important day

surgeon (n): a doctor who is trained to perform surgery

abroad (adv): in or to a foreign country flag (v): decline, become less

stringed instrument (n): any musical instrument with strings (eg. the violin, the sitar etc.)

harmonious (adj): very pleasant

knight (n): a man of high social rank / a person with the title

confine (v): to restrict

How well did I read?

Fill in the boxes using yes/ somewhat/ no.				
I enjoyed reading the passage.				
I got the idea of the passage on my own.				
I got the idea with the help of my friends in the group.				
The teacher helped me to understand the passage.				
I used the glossary given at the end of the passage.				

I. Answer the following questions:

- 1. Why was Raman happy when he learnt that Professor Compton had won the Nobel Prize?
- 2. What does the "Compton Effect" tell us?
- 3. What was Raman's advice to young scientists?
- 4. Which paragraph tells about the ill health of C.V. Raman?
- 5. What was the challenging situation when Raman started his experiment on light?
- 6. What was the unseen force working behind Raman for reaching great heights?
- 7. What is "Raman Effect"?
- 8. If A.H. Compton had not discovered the Compton Effect, do you think Raman would have discovered the Raman Effect? Give your reasons.
- 9. In what way was Raman different from other Indian scientists? List them and justify your answer.
- 10. If you were a scientist, what would you like to invent / discover?

II. Find whether the following statements are true or false and correct the false statements.

1.	C.V. Raman was born in Calcutta.	()
2.	The Compton Effect was a discovery made by C.V.Raman.	()
3.	Raman's mother was a college physics teacher.	()
4.	Raman was an average student at school.	()
5.	Raman studied how the drum could produce music.	()
6.	Raman spent only two hundred rupees to win the Nobel Prize.	()
7.	Raman was only 42 when he won the Nobel Prize.	()



I.		O	es are from your lesson. Reang of the underlined word in ϵ	· ·
	1.	His parents were <u>l</u>	<u>keen</u> to send him abroad for high	ner studies.
		(a) particular	(b) eager	(c) worried
	2.	The world <u>hailed</u> (the discovery as the 'Raman Effe	ect'.
		(a) admired	(b) called	(c) thought
	3.	In his youth Rama	n was mainly interested in acous	stics.
		(a) primarily	(b) simply	(c) certainly
	4.	The British <u>made</u>	Raman a knight of the British Er	npire.
		(a) appointed	(b) managed	(c) placed
	5.	Raman <u>passed aw</u>	ay on November 21, 1970.	
		(a) was killed	(b) died	(c) left
II.	Read	the following ser	ntence.	
	Rama	ın was equally deli	ahted	
_	_	ding noun forms	delight.' Now look at the follo Noun or the feeling ex	-
	1.	enjoyed	enjoyment	
	2.	surprised		
	3.	disappointed		
	4.	worried		
	5.	satisfied		<u> </u>
	w fill in tence.	the blanks with	the suitable noun forms of the	e underlined words in each
1.		·	see a snake in his room bun no time.	it he recovered from his
2.	He pr		diaved but in fact he did not he	
3.		etended to look <u>re</u>	me ved but, in fact, he did not ha	ve any
	I can	understand your _	But do not be so	

III. (1) Read the following sentence and notice the underlined part.

Raman stayed in the country to do the M.A. course.

The underlined letters in capitals denote an abbreviation. The full form of this abbreviation is 'Master of Arts'.

Here is a list of some common abbreviations. Write their full forms.

Abbreviation	Full form		
B.A			
A.D			
B.C			
C.M			
C.D			
D.V.D			
a.m			
p.m			

(2) Read the following sentence and notice the underlined word.

He used to spend his hours after office in the <u>lab</u>.

The underlined word "lab" is the short form of "laboratory."

Look at the following list of short forms and write their full forms. The first one is done for you. (Use a dictionary)

Short form of the word plane	Full form of the word aeroplane
kilo	
para	
specs	
photo	
bike	
mike	

IV. In the paragraph 4 you have learnt that 'optics' is the study of light. Do you know the word for the *study of living beings*? It is 'biology'. It comes from 'bio' (means 'life') + 'logus' / 'logy' (means 'study or science'). So the suffix '-logy' adds the meaning 'the study of'.

Guess the meanings of the words under Column A and match them with the phrases under Column B.

1					В
1.	Archaeology	()	(a)	the study of the mind
2.	Physiology	()	(b)	the study of animals
3.	Psychology	()	(c)	the study of earth
4.	Geology	()	(d)	the study of the cultures of the past
5.	Zoology	()	(e)	the study of the bodies of living things
G	Frammar				C

- I d words are used before dates, years and the names of places.
 - 1. Raman was born on November 7, 1888. (Para 6)
 - 2. Raman passed away in 1970 on November 21. (Para 11)
 - 3. Raman did his M.A. course at Presidency College in Madras. (Para 6)
 - <u>In December</u>, <u>on</u> a fine evening <u>in</u> 1927, there was much excitement. (Para 1) 4.

Note: 'on', 'in' and 'at' are prepositions of time and place. In sentence 1 & 2 'on' is used before a date. In sentence 2, 3 & 4 'in' is used before a year (in 1970), before the name of a big city (in Madras) and before the name of a month (In December). In sentence 3 'at' is used before the name of a small place / area.

Now fill in the blanks with 'in' or 'on' or 'at'.

Sarathchandra and Keerthana are	e brother and sister. Sarat	hchandra was bo	orn
25 th April 2000. Keerthana	was born I	December 2, 20	01. They are
with their parents. They live	Masaipet, a small villa	ge Me	dak District.
They play games school. It	is usually very hot	May _	their
village. So they spend their summer _	Hyderabad	their u	ncle's house.
Mr. Srisailam is their uncle. He resides	High Court C	Colony	_Hyderabad
with his wife, Jagadeeswari and his day	ıghter, Vishnu Priya.		

II. Revision of 'Articles'.

- 1. 'a' is used before singular common nouns/in noun phrases beginning with consonant sounds.
- 2. 'an' is used before singular common nouns / in noun phrases beginning with vowel sounds.
- 3. 'the' is used
 - (a) before words / phrases that indicate unique things ("It was the headquarters of **the Indian Association**')
 - (b) in situations where the sentence itself contains a clue to identify the thing or the person referred to (e.g. His advice to young scientists was to look at **the world around them**)
 - (c) in social situations where the identity of the person / object is understood ("But ... look here, Krishnan," he said turning to **the young man**...").
 - (d) before the names of 'musical instruments ("He studied how stringed instruments like **the violin** ...")
- III. List 20 phrases from the text that begin with 'a'/ 'an' or 'the'. Then put 1,2, 3(a), 3(b), 3(c), or 3(d) against them depending on how 'a'/ 'an' or 'the' is used. One is done for you.

an old building – 2

Now fill in the blanks with 'a', 'an' or 'the'.

1.	In 1987 M.S. Swaminathan was awardedRamon Magsaysay Award.
2.	We dined yesterday at Maurya Sherton hotel.
3.	Tejaswini lent me interesting book.
4.	My father is school teacher.
5.	M.S.Swaminathan worked at Indian Agricultural Research Institute.
6.	Rekha boughtlong notebook yesterday.
7.	Sravani is eating mango now.
8.	Ganesh always carries umbrella with him.
9.	Rambabu is English teacher in a high school.
10.	Manjula and Sruthi play guitar well.



I. Write the Biography of J.C. Bose using the information given below. You must use the right linkers to join the sentences.

J.C. Bose – Indian scientist – born 30-09-1858 – St. Xavier's School, Calcutta – abroad for higher studies – returned in 1885 – published a monograph, Response in the Living and Non-living – became famous – Fellow of the Royal Society in 1920 – wireless telegraphy in 1895 – the Crescograph – plants have life – the Bose Institute in Calcutta – devoted to the study of plants – died 23-11-1937.

Share your draft with your partner and refine your draft in the light of the suggestions offered by him.

How well did I write?

Fill in the boxes using yes/ somewhat/ no.			
I was able to write the biography.			
The sentences I used were properly connected.			
I was able to express my ideas in apt words.			
The ideas were arranged in proper sequence.			
I used proper punctuation marks.			

How well did I edit my work?

Fill in the boxes using yes/ somewhat/ no.			
I deleted the excess words.			
I corrected the wrong forms of words.			
I corrected the punctuation errors.			
I added new words wherever necessary.			
I corrected the misspelt words.			

II. Editing

The passage given below has some errors in the use of capital letters, verbs, prepositions and articles. Edit the passage by underlining the incorrect parts and writing them correctly over the space available. The first one is done for you.

born

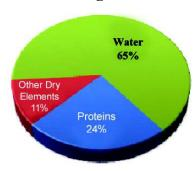
Raman was <u>borne</u> on November 7, 1888, in tiruchirapalli at tamil nadu. He finishes his m.a. course at Presidency college in chennai. He became member of the indian association for cultivation of science. He took up a administrative job in the finance

ministry in Calcutta. He was elected to the royal society of London in 1924 and the british government made him a knight of the british empire in 1929. He was first indian scholar who studied wholly in india and received the nobel prize.



I. Study the pie charts and answer the questions given below them.

Distribution of Weight in Human Body





- 1. Which of the following constitute most of the weight in the human body? (
 - (a) water
- (b) proteins
- (c) dry elements
- (d) bones
- 2. Which of the following statements is correct?


- ()
- (a) Proteins constitute 11 per cent of the human body.
- (b) Dry elements constitute 15 per cent of the human body.
- (c) Hormones, enzymes and other proteins constitute 2/5 of the human body.
- 3. If a person's weight is 100 kilograms, how much do his bones weigh?
- 4. If the proteins in a person weigh 12 kilograms, what will be his weight?
- 5. Are the bones in our body heavier than the water in our body? Support your answer.

Listening & Speaking

Your teacher will read the passage 'The Inventor of Inventors.' Listen carefully and answer the questions given below:









I. Say whether the following statements are true or false.

- 1. When Edison was twelve, he established a school.
- 2. Edison discovered an important scientific principle known as the Edison Effect.
- 3. Edison was a poor observer.
- 4. Edison's father was a school teacher.
- 5. Edison loved to mix liquids and powders to observe the reaction.

II. Here is a list of inventions. Put a (\checkmark) against them if it was invented by Edison.

Name of the Invention	
light bulb	✓
aeroplane	
electric engine	
watermark pen	
phonograph	
pedestal fan	
printing machine	
radio	
kinetograph	
computer	
power generator	

III. Oral Activity

1. Thomas Alva Edison invented electric bulb. If there were no electric bulbs, how would be our life?

2. Debate the following proposition:

'Science has proved to be more a curse than a blessing.' Divide the groups into two sets. One set of students speak in favour of the motion and the other against it. They may use the words / expressions listed in the box.

at the outset	may I begin by saying that	in his speech Mr. X said that
first of all	I look at it this way	I now draw your attention to
secondly	I'd like to explain	on the one hand / on the other hand
thirdly	the subject before us today	now because of this we have to support
lastly	I must add that	and for all these reasons, I propose
to conclude	I must take strong exception to	and there are similar cases such as

IV. Listen to the conversation between Sindhu and Mary.

Sindhu: Mary, where have you been all the week?

Mary: Um...I have been to Hyderabad.

Sindhu: Hyderabad? Why? Why did you go there?

Mary : You know, my uncle lives there. I went there to visit him.

Sindhu: That's nice. But did you visit any place?

Mary : Oh!Yes, I visited a museum. It's wonderful.

Sindhu: Really! What kind of museum is it?

Mary: It's a science museum.

Sindhu: Science museum? But it should be boring.

Mary: Not a bit. I learnt a lot about many interesting things. You must see it.

Sindhu: Is it that much interesting? Could you tell me something more about it?


Mary : Oh! It takes a long time. Now I am in a hurry. I will talk about it later.

Now work with your partner and ask and answer questions about the science fair that might have been organised in your school or district. Use the following questions too.

- 1. When did you go to the science fair?
- 2. What things did you see there?
- 3. Which was the most interesting thing you noticed there?

B Reading (Poem)

It's Change......



Mum, I don't want to go to school today, 'Cause I fear our world is in decay.

I feel my teachers are part of the plot, I'm the only one who sees through the rot.

Scientists are cloning pigs and sheep, Saying, it's change — a quantum leap.

Biologists are making stem cells grow, Saying, it's change — the way to go.

Geologists are finding cracks in our earth, Saying, it's change — predicting its birth.

Archaeologists are digging up fossils and bones, Saying, it's change — time for clones.

Yes, scientists are causing me great concern, Giving us kids too much to learn!

- Emma Gorrie



plot (n): a secret plan made to do something wrong

see through (phrasal v): understand

the rot (n): (here) the situation is getting worse cloning (v): producing an exact copy of an animal quantum leap (n): a sudden, great and important change

stem cell (n): a basic type of cell from which all other cells develop

fossil (n): the remains of an animal or a plant which have become hard and

turned into rock

concern (n): worry

How well did I read?

Fill in the boxes using yes/ somewhat/ no.	
I enjoyed reading the poem.	
I got the idea of the poem on my own.	
I got the idea with the help of my friends in the group.	
The teacher helped me to understand the poem.	
I used the glossary given at the end of the poem.	

I. Answer the following questions:

- 1. Who is the speaker of this poem? Guess her age. Support your answer.
- 2. What is the speaker's concern?
- 3. How would you feel if a scientist cloned you?
- 4. What is the speaker's concern? Which line in the poem shows it?
- 5. 'Yes, scientists are causing me great concern.' –
 How is this statement true in view of the speaker? What is your view?
- 6. What does an archaeologist do?
- 7. What would you like to be when you grow up?

II. Read the following lines from your poem and notice that the underlined words end with the same sound. Such words are called rhyming words.

Mum, I don't want to go to school today,

'Cause I fear our world is in decay.

Now match the following words that rhyme. One is done for you. Add two more words to each pair that rhyme with them.

Part -A	Part – B
plo <u>t</u>	<u>go</u>
sh <u>eep</u>	ro <u>t</u>
gr <u>ow</u>	l <u>eap</u>
ear <u>th</u>	bir <u>th</u>
bo <u>nes</u>	l <u>earn</u>
conc <u>ern</u>	clo <u>nes</u>

Correct Pair of Words					
plot	rot	cot	lot		



I. Collect information about any five scientists and write it in your notebooks in the format given below:

SI. N	0.	Name of the Scientist	Country	Discovery / Invention	Award
1					

From the list write biography of one scientist and present it before the class.



Susruta, an Ancient Plastic Surgeon

It was midnight when Susruta was awakened by a frantic knocking at the door.

"Who's out there?" asked the aged doctor, taking a lighted torch from its socket in the wall and approaching the door.

"I'm a traveller, my revered Susruta," was the anguished reply. "A tragedy has befallen me. I need your help...."

Susruta opened the door. What he saw was a man kneeling before him, tears flowing from his eyes and blood from his disfigured nose.

"Get up, my son, and come in," said Susruta. "Everything will be all right. But be quiet, now."

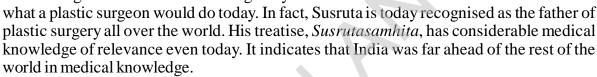
He led the stranger to a neat and clean room, with the surgical instruments on its walls. He washed his face with water and the juice of a medicinal plant. He then offered him a mug of wine and began preparing for the operation.

With a large leaf of a creeper brought from the garden, he measured the size of the stranger's nose. Taking a knife and forceps from the wall, he held them over a flame and cut a strip of flesh from the stranger's cheek. The man moaned, but the wine had numbed his senses.

After bandaging the cut in the cheek, Susruta cautiously inserted two pipes into the stranger's nostrils and transplanted the flesh to the disfigured nose. Moulding the flesh into shape he dusted the nose with powdered liquorice, red sandalwood and an extract of Indian barberry. He then enveloped the nose in cotton, sprinkled some refined oil of sesame on it and finally put a bandage.

Before the traveller left, he was given instructions on what to do and what not to do and a list of medicines and herbs he was to take regularly. He was also asked to come back after a few weeks to be examined.

In this manner Susruta mended a nose some 26 centuries ago. And what he did is not greatly different from



Born in the sixth century B.C., Susruta was a descendant of the Vedic sage Viswamitra. He learnt surgery and medicine at the feet of *Divodasa Dhanvantari* in his hermitage at Varanasi. Later, he became an authority in not only surgery but also in other branches of medicine.

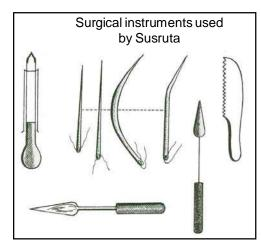
He was the first physician to advocate what is today known as the 'caesarean' operation. He was also an expert in removing urinary stones, locating and treating fractures and doing eye operations for cataract. His suggestion to give wine to patients about to be operated upon makes him also the father of anaesthesia.

In his treatise, Susruta listed 101 types of instruments. His *Samdamsa Yantras* are the first forms of the modern surgeon's spring forceps and dissection and dressing forceps.

In fact, his system of naming surgical tools after the animals or birds they resemble in shape, for example crocodile forceps, hawksbill forceps, is adopted even today.

Susruta was also an excellent teacher. He told his pupils that one could become a good physician only if one knew both theory and practice. He advised his pupils to use carcasses and models for practice before surgery.

(Adapted from SCIENTISTS OF INDIA published by Children's Book Trust, New Delhi)



I. Answer the following questions:

- 1. Why did Susruta offer the traveller a mug of wine?
- 2. Why was Susruta recognized as the father of plastic surgery today?
- 3. What made him the father of anaesthesia?
- 4. Who could become a good physician according to Susruta?
- 5. What was his advice to his pupils?

Do You Know?

- 1. It takes about 20 seconds for a red blood cell to circle the whole body.
- 2. It has been proven that people can lessen reactions to allergies by laughing.
- 3. Six-year-olds laugh on an average of 300 times but adults laugh only 15-100 times a day.
- 4. Water freezes at 32°F and boils at 212°F. There are 180 degrees between freezing and boiling because there are 180 degrees between the North and South.

Self Assessment

How well have I understood this unit?

Read and tick (\checkmark) in the appropriate box.

Indicators	Yes	Somewhat	No
I was able to take part in the discussion on 'Impact of scientific inventions on human life' (Face sheet)			
I read and understood the text:			
A. C.V. Raman, the pride of India			
B. It's Change (poem)			
C. Susruta, an Ancient Plastic Surgeon			
I was able to understand the usage of verbs and their corresponding noun forms, abbreviations and their full forms and able to do the given exercises under 'Vocabulary'.			
I was able to understand the usage of prepositions and articles and able to do the given exercises under 'Grammar'.			
I was able to write a biography and able to do the 'Editing' task given under 'Writing'.			
I was able to do the activity given under Study Skills.			
I listened and understood the passage "The Inventor of Inventors" answered the given questions and I was able to take part in the debate given under 'Listening and Speaking'.			


I was able to complete the 'Project Work' and present it to the class.



Puru, the Brave



Look at the picture and answer the questions that follow:



- 1. What do you see in the picture?
- 2. What do you think may be the causes of wars in the world?

Oral Discourse: Talk on - Impact of wars on human life.



Puru, the Brave

Characters:

Alexander: the king of Macedonia

who conquered Greece, Persia etc.,

Puru : a king of northern India

Four Greek generals and six soldiers

The camp of Alexander on the banks of the Jhelum. Alexander is sitting on a high chair and his four generals are sitting on low chairs. Two Greek soldiers are standing at the door. Alexander is having a talk with his generals.



Alexander : The battle of Jhelum will go down in the history of our country.

First general : It'll go down in the history of India, too.

Second general : It'll go down in the history of the world.

Third general : I've never fought such a battle before.

Fourth general : I haven't either. Until the last moment, I couldn't believe that

we would be able to defeat the army of Puru.

Alexander : Yes, it has been a great battle—perhaps the greatest of my life.

I must say every Indian soldier fought like a tiger.

First general : They fought like devils, Your Majesty.

Alexander : The Indians are good soldiers. They know how to fight. They

fight better than our men.

Second general : But their generals aren't so good as ours.

Alexander : If you mean they aren't so brave as the Greek generals, I don't

agree with you.

Second general : But they aren't very skilful, Your Highness.

Alexander : I see what you mean, and here I agree with you. The Indian

generals are still following the old methods of warfare. Their battle plans are faulty and they depend too much upon their elephants. But as fighters they are wonderful. I have the highest

respect for them.

Third general : I was amazed to see how Puru fought in the battle of Jhelum.

Fourth general : He continued to fight even when others had left the field. I

think he killed at least a hundred of our men with his sword.

Second general : And injured many more.

First general : He was badly injured himself.

Second general : That's why we were able to capture him.

Alexander : Oh! He is a brave man and a great soldier. I wish he were one

of my generals.

Second general : He is a proud man, Your Majesty.

Alexander : A soldier is not a soldier if he is not proud. I'm not angry with

him at all. He was not frightened by the news of my victories

and refused to bow before me.

First general : He will be brought to Your Majesty soon. Let us see how he

behaves.

Alexander : I'm sure he will not behave like a coward.

(A soldier enters and bows to Alexander.)

Soldier : Sir, Puru has been brought to the camp.

Alexander : Has he been put in chains?

Soldier : Yes, Your Majesty.

Alexander : Go and remove the chains, and bring him in. I don't want to see

a brave man in chains.

(The soldier bows and goes out.)

Alexander : They should not have put him in chains. He is a king besides

being a great soldier.

(Puru enters with four Greek soldiers following him. Alexander and the generals stand up to greet him. Puru joins the palms of his hands and raises them to his forehead to return the greeting.)



Alexander : (to the soldiers) You may go.

(The soldiers bow and go out.)

Alexander : (to Puru) Well, how are you, king?

Puru : My name is Puru.

Alexander : All right. Are you sorry for the mistake you made, Puru?

Puru : I made no mistake, sir.

Alexander : Didn't you reject my proposal?
Puru : I did. I refused to be your vassal.

Alexander : Do you know that many kings have gladly agreed to be my

vassals?

Puru : I know that, and I also know that none of them is Puru.

First general : (softly to the second General) He is, indeed, a very proud man.

Alexander : Don't you realize that you are my prisoner?

Puru : I do, but that doesn't make any difference to me. I'm still the

lawful king of my country.

Alexander : How shall I treat you?

Puru : As a king should treat another king.

Alexander : Puru, you are a brave man. I'm pleased with you. I want to make

friends with you. Will you be a friend to me?

Puru : On one condition.

Alexander : What is that condition?

Puru : My kingdom should remain independent and you should treat

me as your equal.

Alexander : Agreed. (after a pause) I'm proud of your friendship, my brother.

Puru : I'll do my best to be worthy of the friendship of Alexander the

Great.

(The generals bow to Alexander and Puru.)



go down (phr.v) : to be recorded

Your Highness (n) : a title of respect used when talking to or about a member of

the Royal family

warfare (n) : the act of fighting a war

Your Majesty : the way of addressing Royal people

vassal (n) : a man promising to fight for a king in return for the right to

hold land

How well did I read?

Fill in the boxes using yes/ somewhat/ no.			
I enjoyed reading the passage.			
I got the idea of the passage on my own.			
I got the idea with the help of my friends in the group.			
The teacher helped me to understand the passage.			
I used the glossary given at the end of the passage.			

I. Answer the following questions:

- 1. Who is Alexander?
- 2. Why did the generals and Alexander think that the battle of Jhelum would go down in the history of the world?
- 3. What do you think is the reason for Indian soldiers' defeat?
- 4. What made Alexander respect Puru?
- 5. Do you believe that Puru was really proud? Give reasons. Do you justify his pride? How?
- 6. If you were Alexander, what would you do with Puru?

II. Tick (\checkmark) the correct answers.

- 1. Alexander asked his soldiers to remove the chains of Puru because
 - a) he was sympathetic to Puru.
 - b) he did not like a brave man like Puru in chains.
 - c) Puru requested Alexander to remove his chains.
 - d) Alexander did not dare see Puru in chains.
- 2. Puru did not accept Alexander's proposal to be a vassal because
 - a) he was very proud.
 - b) he was very brave and patriotic.
 - c) he was not very wise.
 - d) he did not have respect for Alexander.
- 3. Alexander made friends with Puru because,
 - a) Puru accepted that Alexander was really great.
 - b) Alexander wanted to make use of Puru's services.
 - c) Alexander liked Puru's bravery and self-respect.
 - d) Alexander was very kind.
- 4. Alexander was really great because,
 - a) he defeated Puru.
 - b) he made friends with a brave king like Puru.
 - c) he defeated Puru, set him free, respected him, and made friends with him.
 - d) he was the conqueror of the world.



I. Pick out the antonyms from the text for the words given below.

victory	timid	humble	accept	dependent

II. Fill in the blanks in the following paragraph with the words given in the box.

respect	skilful	proposal	lawful	capture
worthy	amazed	conquered	frightened	remain

I know that you are very	and	of the position you
hold. But I am really to	know that you feel as though	you have the
world. These days nobody is being	by the other	I would like to make a
so that you will	humble and	I hope my words
your imagination and	you me as you	r teacher.



- I. Let's have a look at the following sentences from the text.
 - 1. My kingdom should remain independent.
 - 2. You should treat me as your equal.
 - 3. I <u>must</u> say every Indian soldier fought like a tiger.

In sentence 1, **should** indicates obligation whereas in 2, it indicates condition.

In sentence 3, 'must' is used to indicate insistence on the part of the speaker / necessity. It is also used when the speaker has authority over the listener.

It is important to understand how the modals 'should' and 'must' are used.

(People sometimes use **should** to indicate something that is desirable and **must** to indicate obligation. However, some people use them interchangeably.)

Now read the conversation between a doctor and a patient and fill in the blanks with should (should not) and must(must not).

Doctor : Mr. Rao, what exactly is your problem?

Patient : I've been suffering from gastric problem for a long time.

Doctor : Mr. Rao, I say you eat

non-vegetarian or spicy food for some time.

Patient : Can I eat boiled eggs or omelettes, doctor?

Doctor : Isn't an egg non-vegetarian? You eat any non-

vegetarian food for quite some time. In fact, you have stopped eating it long ago. Youconsult me in a week.

Patient : I am sorry, doctor. I won't eat non-vegetarian food any longer.

You are quite correct, doctor. I take your advice and avoid eating non-vegetarian and spicy food. Thank

you very much, doctor.

Doctor : Yor are welcome. I think you remember my advice.

II. Look at the following sentences from the text:

- 1. But their generals are not so good as ours.
- 2. The Indian generals are not so skilful as the Greek generals.
- 3. It has been a great battle perhaps the greatest of my life.

In the above sentences 1&2, the Indian generals are compared with Greek generals. The third sentence means that it was the greatest or the best battle of all his (Alexander's) battles. When we want to compare one thing with the other, we use degrees of comparison – positive, comparative and superlative forms of adjectives.

If we compare two things or two sets of things, we use positive or comparative forms of adjectives. If we compare more than two things or two sets of things, we use the superlative form of adjectives. We can transform positive degree into comparative and superlative and vice versa.

Let us observe the sentences 1 and 2 above.

- 1. Their generals are not so good as ours.
- 2. The Indian generals are not so skilful as the Greek generals.

The underlined words in the above sentences are adjectives. These are the positive forms of adjectives. The other forms of these adjectives are given below.

Positive	Comparative	Superlative
good	better	best
skilful	more skilful	most skilful

The two sentences are said to be in the positive degree since the adjectives are in the positive degree.

They can be transformed into comparative degree by changing the adjectives into comparative degree and making certain other changes.

Sentences 1 and 2 can be changed into comparative forms as shown below:

- 1. Our generals are better than their generals.
- 2. The Greek generals are more skilful than the Indian generals.

Now look at the third sentence.

It is the greatest battle of my life.

The above sentence can be turned into the comparative and positive degrees as shown below.

It is greater than any other battle of my life.

No other battle of my life is so great as this.

Now look at the following sentence in the superlative degree of comparison:

Puru is one of the bravest kings in the world.

This sentence means that there are a few kings in the world who are as brave as Puru. It also means that Puru is not the only bravest king in the world. Let's see how the above sentence can be transformed into comparative and positive degrees of comparison.

Puru is braver than many other/ most other kings in the world. (Comparative) Very few kings in the world are as brave as Puru. (Positive Degree)

Observe the following forms of comparison of some adjectives.

P	Positive Degree	Comparative Degree	Superlative Degree
	nice	nicer	nicest
	short	shorter	shortest
	big	bigger	biggest
	great	greater	greatest
	fast	faster	fastest
	worthy	worthier	worthiest
	frightened	more frightened	most frightened
	lawful	more lawful	most lawful

Change the following sentences into other forms of comparison as indicated in the brackets.

- 1. Rahul Dravid is one of the greatest batsmen in the world.(comparative degree)
- 2. Alexander was the greatest soldier in the world.(positive degree)
- 3. India is one of the fastest developing countries in the world. (comparative degree)
- 4. No other river in the world is so long as the Nile. (superlative degree)
- 5. Hindi is one of the most popular languages in India. (positive degree)
- 6. Lara is not so great as Tendulkar.(comparative degree)
- 7. Rekha is one of the most beautiful girls in the class.(positive degree)
- 8. Very few metals are as expensive as platinum. (comparative degree)
- 9. Shimla is colder than all other hill stations in the Himachal Pradesh.(superlative degree)
- 10. Delhi is one of the most crowded cities of India. (positive degree)



I. Given below are some jumbled sentences. Rearrange them in the right order and write a meaningful paragraph by using appropriate connectives.

- 1. Alexander asked Puru why he had rejected his offer.
- 2. Alexander defeated many kings besides Puru, became the world conqueror, and was called Alexander the Great.
- 3. Alexander was born in Greek and he was the disciple of the greatest Greek philosopher, Aristotle.
- 4. Puru lost the battle though his generals and soldiers fought very bravely.
- 5. Alexander asked his soldiers to remove the chains and bring Puru to him.
- 6. Puru killed more than one hundred soldiers but he was gravely injured and chained in the battle.
- 7. Puru lost the battle as he had used the oldest methods of warfare and elephants.
- 8. Puru said that he was the lawful owner of his kingdom.
- 9. Puru was a brave king and a great soldier of Northern India.
- 10. Alexander liked Puru's bravery and self-respect, so he became his best friend.
- 11. There was a great battle between Alexander and Puru on the banks of Jhelum.
- 12. Alexander asked Puru to be his vassal but he refused.

II. Rewrite the playlet 'Puru, the Brave' as a short story. You may follow the steps given below:

Read the drama script as many times as necessary.

- 1. Identify the major events depicted in the drama.
- 2. Take turns and share the major events in the order they occur.
- 3. Expand each event in terms of
 - the location where it takes place.
 - the characters involved.
 - what they say / think / feel.
- 4. Write the first draft.
- 5. Edit and refine the draft.

How well did I write?

Fill in the boxes using yes/ somewhat/ no.
I was able to convert the play into a story.
The sentences I used were properly connected.
I was able to express my ideas in apt words.
The ideas were arranged in proper sequence.
I used proper punctuation marks.

How well did I edit my work?

Fill in the boxes using yes/ somewhat/ no.	
I deleted the excess words.	
I corrected the wrong forms of words.	
I corrected the punctuation errors.	
I added new words wherever necessary.	
I corrected the misspelt words.	



There are many words which can function as more than one part of speech. For instance 'talk' can be used as a verb as well as a noun.

She <u>talks</u> at length about her dress.

Her talk is boring.

I. Refer to a dictionary and say whether the following words can be used as different parts of speech like a noun, a verb, an adjective, etc. The first one is done

for you.

Word	Noun	Verb	Adjective
battle	✓	✓	✓
chain			
conquer			
fight			
like			
refuse			
reject			
respect			
talk			
treat			



Your teacher will read the passage "Nepal and the Himalayas." Listen carefully and answer the questions given below:





I. Choose the right answer from the choices given below:

1.	The passage is about	()
	a) Nepal.		
	b) the Himalayas.		
	c) the Himalayas and the Sherpas.		
	d) none of these.		
2.	The Sherpas came from	()
	a) Nepal. b) Tibet.		
	c) China. d) none of these.		
3.	Lower down the Himalayas we can see	()
	a) colourful butterflies.		
	b) kites.		
	c) eagles.		
	d) all of these.		
4.	The most useful animals for Sherpas are	()
	a) cows.		
	b) buffaloes.		
	c) yaks.		
	d) none of these.		

II. Read the following sentences and say whether they are true or false.

Mount Everest is in India.
 There are many roads in the Himalayas.
 Even the children of Sherpas carry heavy loads.
 One can find flowers on the tops of the Himalayas.

III. Work in groups. Ask and answer the following questions:

- 1. What are the modes of transport in the Himalayas?
- 2. Why do Sherpas look like the people of Tibet?
- 3. What interesting things would you find in the Himalayas?

Listen to the following conversation:

Teacher : Meghana! Have you ever been to the Himalayas?

Meghana : No, sir. I have never been to the Himalayas.

Teacher : Do you have any idea about the Himalayas?

Meghana : Yes, I do.

Teacher : Tell me whatever you know about it.

Meghana : Sir, the Himalayas are the highest mountains in the world.

Teacher : Oh! Are they? Then tell me which is the highest peak among them?

Meghana: Mount Everest, sir.

Teacher : What sort of help is available to the climbers in the Himalayas?

Meghana : Sir, there are plenty of Sherpas.

Teacher : Who are these Sherpas?

Meghana : Sir, they are helpers in the mountains.

They carry our luggage to earn their living.

Teacher : Good, Meghana.

Meghana: Thank you, sir.

Work in groups and share your experiences about the place you have visited. You may talk about the following:

- The place you have visited
- How you have travelled?
- When was it? Where did you stay?
- Who went with you?
- The places you have visited. The places you liked and disliked.
- Any memorable experience or anecdote.

B Reading (Poem)

Home They Brought Her Warrior Dead

Home they brought her warrior dead She nor swooned, nor uttered a cry: All her maidens, watching, said, 'She must weep or she will die'.

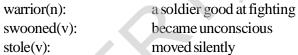
Then they praised him, soft and low. Called him worthy to be loved, Truest friend and noblest foe; Yet she neither spoke nor moved.

Stole a maiden from her place, Lightly to the warrior stepped, Took the face-cloth from the face; Yet she neither moved nor wept.

Rose a nurse of ninety years, Set his child upon her knee – Like summer tempest came her tears – 'Sweet my child, I live for thee'.

-Alfred Lord Tennyson



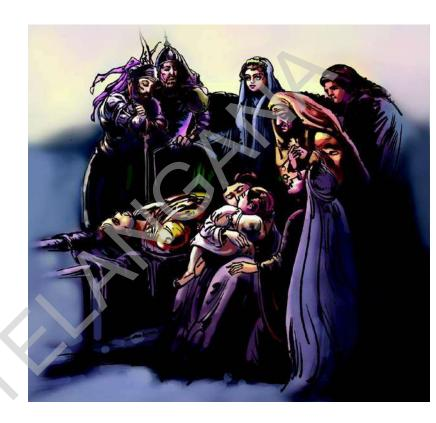


foe(n): enemy

tempest(n): storm in the ocean

I. Answer the following questions:

- 1. How do you think the warrior lost his life?
- 2. What was unnatural with the warrior's wife?
- 3. What did the maidens do to make her cry?
- 4. Why did they want her to cry?
- 5. Who succeeded in making the woman cry?
- 6. Look at the word order in the title. Normally we say "They brought her dead warrior home." Why do you think the poet changed the word order? Is it beautiful? Discuss. Find other lines with a similar order in the poem.





I. Here is a list of a few states in India. Collect the information about the heads mentioned below in the table. After collecting this information present it before the class and display it in "Our Reading Corner" (ORC).

State	Famous Personalities	Tourist places	Dance forms	Food items
Telangana				
Andhra Pradesh			2	
Tamil Nadu				
Kerala				
Karnataka				
Orissa				
Punjab				



The Magic of Silk

This is a story from China. Along, long time ago, there lived an old woman in a hut in the forest. Her husband had been killed by a tiger some years ago. She was old and weak. Life was difficult for her and her daughter, Siew Mei.

Siew Mei did all the cooking and cleaning herself. She also looked after the silkworms in their garden. The worms gave them fine thread to make beautiful silk. Siew Mei sold the silk to travellers in the village market. In this way, she got enough money to buy food and other things.

One day as Siew Mei was returning home, it started to rain heavily. It was getting dark, too. Siew Mei ran into the first hut she saw. The door was open and there was no one inside.

"Is anybody in?" she called loudly, again and again. But there was no reply.

Siew Mei looked around the hut. The floor was very dirty. Bowls and pots were left unwashed. Siew Mei swept the floor and washed all the bowls and pots.

By the time she had finished, the hut was as clean as a new one. By then the rain had stopped too. "I had better go home," she said to herself. "Mother will be worried."



As she walked out of the hut, she saw a strange old man. His long beard reached down to his waist. He looked about a hundred years old. The old man looked at Siew Mei and smiled.

"Uncle," she said, "I went into the hut because it was raining. I hope you don't mind."

"Not at all, young girl," replied the old man. His eyes fell on the clean floor and on the bowls and pots. "Did you clean the hut for me?"

"Yes," answered Siew Mei. "Let me help you into the hut." The old man was very happy. "You're a very kind girl," he said. "I must give you a present."

He took out a pair of scissors and cut off a little of his long white beard. He put it in a piece of old cloth, tied it up, and gave the bundle to her.

"Do not give it to anyone," said the old man. "Open it when you get home."

Siew Mei thanked him and went home. Her mother was very glad to see Siew Mei safe. Siew Mei told her mother about the old man.

Siew Mei opened the bundle to show her mother the old man's white beard. To their surprise, they saw the finest silk thread in the whole of China. They began to weave with the

silk thread. When they had finished weaving, they had made the finest silk they had ever seen. They noticed that the bundle of silk thread still remained exactly the same size as before.

News of their wonderful silk spread far and wide. The old woman and her daughter became famous and lived happily ever after.



I. Answer the following questions:

- 1. Who do you think the old man is? Justify your reasons.
- 2. Do you believe in miracles? Are magic and miracles same? Give your reasons.
- 3. If you were Siew Mei, how would you feel?
- 4. Whatever good we give out comes back to us. Do you believe in this? Give reasons?

Self Assessment

How well have I understood this unit?

Read and tick (\checkmark) in the appropriate box.

Indicators	Yes	Somewhat	No
I was able to talk about what is happening in the picture? My opinion on it. (Face sheet)			
I read and understood the text:			
A. Puru, the Brave			
B. Home They Brought Her Warrior Dead (poem)			
C. The Magic of Silk			
I was able to do the exercises given under 'Vocabulary'.			
I was able to understand the usage of 'should', 'must', 'Degrees of comparison' and able to do the given exercises given under 'Grammar'	•		
I was able to write a story given under 'Writing'.			
I was able to do the activity given under Study Skills.			
I listened and understood the passage "Nepal and the Himalayas" and answered the questions and taken part in speaking activity given under 'Listening and Speaking'.			
I was able to complete the 'Project Work' and present it to the class.			



Tenali Paints a Horse



Look at the picture and answer the questions that follow.



- 1. Look at the title and guess what you are going to read about.
- 2. Who do you think is the person with the turban?
- 3. Can you name the person sitting on the throne?
- 4. What do you think Tenali Raman will do in the story?
- 5. Can you share a story about Tenali Raman?

Oral Discourse: Each one of you share a joke before your class.

B Reading

Tenali Raman was a poet and jester in the court of King Krishnadevaraya of Vijayanagar. He was famous for his wit and intelligence. This interesting play provides an example of his wit. Read the drama and answer the questions that follow.

Characters:

Raja Krishnadevaraya: King of Vijayanagar

Tenali Raman: Poet and jester in the court

1st courtier 2nd courtier 3rd courtier 4th courtier

SCENE 1

One day, Raja Krishnadevaraya and his courtiers watch as an artist shows his paintings to the king. The king and most of his courtiers are impressed with the paintings. However, one of the courtiers, Tenali Raman, looks displeased.

Raja : That is really a beautiful painting. I can almost feel the peace of the village

scene. You are a very talented artist. Here is a bag of gold for you. We shall be very pleased if you can stay on at our court and make more beautiful paintings

like these.

Artist: Your Highness is very kind. It will be an honour to paint for Your Majesty.

Tenali: I do not think they are such good paintings at all!

Raja : How can you say that? I think they are perfectly lovely.



Tenali: For one thing, where is the other side of these two men? You can only see their

one side. For another, where is the face of that cow?

Raja : What an ignorant fool you are! Everything cannot be painted. You must imagine

the bits that are missing.

Tenali: I bet I can paint better than that. Well, I could if I had the paints.

Raja : I bet a bag of gold that you can't. I'll give you the paints and the paper. You

may also take leave from the court for a month. If at the end of the month you bring me a painting that is half as good as the one we saw today,

I promise you a bag of gold and the title 'King of Artists!'

Tenali : I agree. After a month, I will show you a better painting than that one.

(The courtiers start smiling thinking that he would lose the bet. They know Tenali Raman cannot paint at all. Tenali looks at the giggling courtiers angrily and walks out.)

1st Courtier : You have really caught him out, Sir. He thinks he's the smartest person in

the world.

2nd Courtier: He has really painted himself into a corner. I'd like to see him get out of

that one.

Raja : I wouldn't be too certain of that. He is really very clever.

SCENE 2

(A month is over. The courtiers are waiting eagerly for Tenali to bring in his painting. They are smiling and whispering to each other.)

Raja : So, what do we do today?

lst Courtier : Sir, the day has arrived when Tenali Raman shows you his painting.

Raja : Where's he? It's late and almost time for my lunch.

2nd Courtier: Perhaps he's so busy with his painting that he has lost track of the days.

3rd Courtier : Perhaps his painting is so good that he can't bear to part with it.

Raja : Well, I can't wait anymore. Somebody should go to his house and tell him

that he has lost his bet and the bag of gold.

4th Courtier : It's only fair that if he doesn't make good his boast, he should pay a penalty.

I feel he should pay the court a bag of gold.

1st Courtier: Indeed, yes. I agree, Sir, that he should.

3rd Courtier: Ah, there he is. He seems to have brought it. But it is covered with cloth.

(Tenali comes in with two men carrying a painting covered with a sheet of cloth. When Tenali gestures, the men lifted the cloth to display an empty canvas. The painting has only a few curved strokes of black on the right-hand edge and a few green lines at the bottom below it.)

Tenali : Good afternoon, Sir. See what a beautiful horse I have drawn. It's a

magnificent black stallion with a white star on its forehead. Look at the polished leather saddle on it. Hmm, I wonder if I should have the reins

trail like that.



Raja : What's this? I cannot see a horse! This is very insulting. You're trying to

make a fool of me. There's nothing on this canvas.

Tenali : Well, you were the one who told me that we had to use our imagination

when we looked at paintings. Imagine that the rest of the horse is just outside the canvas grazing at some lush green grass. Look, you can see the

edge of its tail in that corner.

Raja : You old rascal, you have got the better of me. Minister, where is that bag

of gold? Give it to Tenali Raman, the cleverest man in my kingdom!



wit(n): the ability to say clever and amusing things

jester(n): a man who tells jokes and funny stories

gestures(v): signals with hand

stallion(n): an adult male horse

How well have I read?

Fill in the boxes using yes/ somewl	nat/ no.
I enjoyed reading the passage.	
I got the idea of the passage on my own.	
I got the idea with the help of my friends in the group.	
The teacher helped me to understand the passage.	
I used the glossary given at the end of the passage.	

I. Answer the following questions:

- 1. Why did Tenali Raman look displeased?
- 2. How did the King reward the artist? What would you have done if you had been in the king's place?
- 3. Why did the King call Tenali Raman an ignorant fool?
- 4. What do you think is the reason for the courtiers' giggling?
- 5. What was the bet between the king and Tenali Raman?
- 6. If you were Tenali Raman, would you accept the bet?
- 7. How did Tenali Raman win the bet?
- 8. Could you predict that Tenali Raman would win the bag of gold?
- 9. If you were Tenali Raman, what would you do?
- 10. Can you suggest a different ending to the play? Discuss it in your group.



I. Fill in the blanks with suitable words given below.

	covered	imagination	jester	pleased	penalty
	Birbal was			court of Akbar.	
2.	The teache	er was —		ith the nice work	done by his pup
3.	Sarada pai	d a ————	for not paying	ng the fees on tim	ne.
4.	When I vis	ited Kashmir, the r	nountains we	re ———	–with snow.
5.	You should	d use your ———		— when you look	at a painting.

II. Phrasal verbs

A phrasal verb is a phrase which consists of a verb and a preposition or an adverb or both, the meaning of which is different from the meaning of its separate parts.

You have really **caught** him **out**, Sir.

Perhaps his painting is so good that he can't bear to **part with** it.

The words in bold are Phrasal verbs. The phrase 'caught out' means 'showed that somebody does not know much.' The phrase 'part with' means 'to give something to somebody else, especially something that you would prefer to keep.'

- 1. Consult a dictionary and list other phrasal verbs beginning with 'catch' and 'part'. Write some sentences of your own for each phrasal verb.
- 2. Read the following passages, circle the phrasal verbs, and guess their meanings. You may choose the meanings from the list given in the box. Write the phrasal verbs and their meanings in your notebook. Write one sentence of your own for each phrasal verb.

managing, investigating, compensated for, avoid or escape, taking care of, notice someone, succeed.

- i. Ramana Rao's house was robbed off. Venkateswara Rao, the inspector of police who was looking into the case released the picture of the suspect and asked the people to look out for him. In a press release, he said that he had some clues and that the robber could not get out of the case.
- ii. Bhanu joined a new company. In the beginning, she had problems with her manager. But now she is getting on with her new boss very well. Initially, she had problems with her paying-guest accommodation too. But the superb food her host served made up for the uncomfortable room. Now the problem is with looking after the host's children. They are like little devils. God only knows how she would get through this.

III. Idioms

Read the following sentence from the play:

It's only fair that if he doesn't make good his boast...

The underlined phrase is an idiom. What is an idiom? An idiom is a phrase similar to the phrasal verbs you have just learnt. It is difficult to guess the meaning of an idiom by looking at the individual words. Here 'make good' means 'to carry out a promise'. Some other idioms that begin with make are: make merry, make do, make it, make the most of something, make something of yourself, and make like.

Look up these idioms in a dictionary and find out what they mean.

Here are some more idioms. Guess their meanings and use them in your own sentences:

- 1. once in a blue moon
- 2. bury the hatchet
- 3. to make both ends meet
- 4. to burn the midnight oil



I. Short forms

You have already learnt that an apostrophe shows that something belongs to someone or something before it. It has another use. When one or more letters are omitted in a phrase, an apostrophe is put where they have been left out; thus making it a short form of the original word. Short forms are used when we write a conversation, as it was done in the

play you read. However, when these elements are used as main verbs, (Kamala is a lawyer) or used for emphasis (I will do it.), they are not contracted.

	Full form		Short form	Full form		Short form
	cannot	-	can't	will not	-	won't
ı	we have	-	we've	I would	-	ľd
ı	I am	-	I'm	you will	-	you'll

- 1. Pick out some short forms(contracted forms) used in the play and write their full forms in your notebook as shown above.
- 2. Read the following conversation between Sarada and Usha and rewrite it in your notebook using the short forms wherever necessary.

Sarada : What are you going to do after school?

Usha : I will go home and take rest for an hour.

Sarada: Then, when will you cook supper for your children?

Usha : I need not cook today. I have made some *Pulihora* in the morning. We will

eat it for supper too.

Sarada: Forgot to tell you this. I planned a quiz for 6th class children. Are you coming

tomorrow?

Usha: I will not. I am taking leave for two days.

Sarada : Why? Are you going somewhere?

Usha : I would love to do that. But my mother-in-law is visiting us tomorrow.

Sarada: Then you will have a hard time, I suppose.

Usha: I do not think so.

II Adverbs of manner

Revision:

Adjectives describe nouns. Eg. Mani is a safe driver.



Adverbs describe verbs. Eg. Mani <u>drives</u> <u>safely</u>.



We can make adverbs from adjectives by adding –ly as shown below:

 $\begin{array}{llll} \textbf{Adjective} & + \textbf{ly} & = & \textbf{adverb} \\ \text{safe} & + \textbf{ly} & = & \text{safely} \\ \text{eager} & + \textbf{ly} & = & \text{eagerly} \end{array}$

However, you should remember that all adverbs are not formed in the same way. For example you can't add—ly to the following adjectives to make adverbs: *good*, *fast*.

Adverbs of manner tell us the manner in which something happens. They are usually placed after the main verb or after the object.

Look at the following sentences from the play you have read

- 1. The courtiers are waiting <u>eagerly</u> for Tenali to bring in his painting.
- 2. Tenali looks at the giggling courtiers <u>angrily</u> and walks out.

In the first sentence the adverb 'eagerly' comes after the main verb 'waiting'. In the second sentence the adverb 'angrily' comes after the object 'courtiers'.

Complete the following sentences with the correct form of the words in brackets. Tick (\checkmark) against the sentences where the adverb of manner is put after the object and put a cross(x) against the sentences where the adverb of manner is put immediately after the main verb.

1.	Sriram speaks English. He speaks English (correct)
2.	Saleem is a tailor. He makes dresses (careless)
3.	You always speak Please speak (loud, quiet)
4.	Be and do your homework (careful, correct)
5.	Nandu is a reader. He reads books very (slow)
6.	Please be or do your work I want to sleep. (quiet)
7.	My mother shouted when I showed my progress card.(loud)
8.	Please listen(careful)
9.	P.T.Usha is a runner. She runs very (fast)
10.	Raghavathi is a teacher. She teaches very (good, well)

III Editing

Read the following passage. Every numbered sentence has an error. Identify and edit it.

(1) The oddest fellow on my class was Bodh Raj. (2) All of us was afraid of him. (3) He always had a catapult in his hand and was a excellent shooter. His favourite targets were birds. (4) He would stand under a tree, take aim and shoot a pebble and the catapult. (5) The next moment a bird would fell down.



I. Imagine that you were the King Krishnadevaraya. Now narrate an account of what had happened in your court. You can start like this:

One day, an artist came to my court and showed me some paintings. They were very beautiful. I liked them very much. Everyone in the court liked them except Tenali Raman...

How well did I write?

Fill in the boxes using yes/ somewhat/ no.				
I was able to narrate well.				
The sentences I used were properly connected.				
I was able to express my ideas in apt words.				
The ideas were arranged in proper sequence.				
I used proper punctuation marks.				

How well did I edit my work?

Fill in the boxes using yes/ somewhat/ no.					
I deleted the excess words.					
I corrected the wrong forms of words.					
I corrected the punctuation errors.					
I added new words wherever necessary.					
I corrected the misspelt words.					

Study Skills

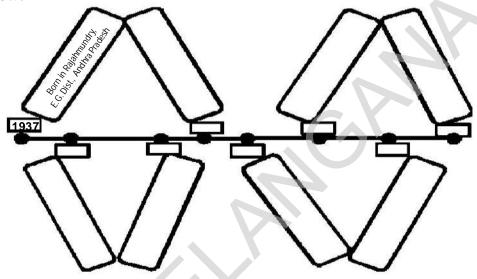
Jesters used to entertain people with their wit and humour. Now we have comedians in films doing that job. Here is an interesting passage about one such comedian Mr. Rajababu. Read on:

Sri Rajababu was a famous comedian in Tollywood. He was born in Rajahmundry, East Godavari District in Andhra Pradesh on 20 October, 1937. He entered Tollywood in 1960 and acted until 1981. In his 21 year film career, he acted in more than 550 movies.

Can you imagine what he was doing before entering the Telugu Film Industry? Believe it or not, he was working as a Telugu teacher! Imagine how much fun his students might have had. Between 1955 and 60 he acted in many dramas. 1960 was a milestone in his life because that was the year in which he had his first chance to act in a film called 'Samajam'. Then onwards he never looked back. He married Lakshmi Ammalu in 1965. In 70's, he became a very popular comedian and won many Filmfare Awards. His combination with Ramaprabha was a super hit and they were considered the best comedy pair.

In 1972 he acted as a hero for the first time in the movie 'Tata Manavadu.' He acted as a hero in four more films. He produced films too. In 1974 he produced the film 'Evariki Vare Yamuna Theere'. His film career came to an end in 1981 with the film 'Gadasari Atta Sogasari Kodalu'. He could not act because of his ill health. This wonderful comedian, who was fondly called 'Haasya Nata Chakravarthi' passed away on 7 February, 1983.

Now, write the important events in the life of Mr. Rajababu on the timeline given below:





Your teacher will read the story 'The Miser'. Listen carefully and answer the following questions:

- 1. Why did the rich man eat cheap food?
- 2. Did the rich man like the smell of fish? Do you think he likes eating fish too?
- 3. If you had a lot of money, would you be a miser? Give reasons.
- 4. "Please cook it every day. I like the smell very much." Who said this?
- 5. Do you think the watchman is honest? Support your answer.
- I. Work in groups. Some groups can work on scene 1 and the others on scene 2. Rehearse and then present it before the class.
- II. Put yourself in the shoes of Tenali Raman and narrate what had happened in the court.

B Reading (Poem)

Dear Mum

While you were out a cup went and broke itself. A crack appeared in the blue vase your great-great granddad brought back from China. Somehow, without me even turning on the tap the sink mysteriously overflowed. A strange jam stain about the size of a boy's hand appeared on the kitchen wall. I don't think we'll ever discover exactly how the cat managed to turn on the washing machine (especially from the inside) or how the self-raising flour managed to self-raise. I can tell you I was scared when, as if by magic, a series of muddy footprints appeared on the new white carpet. I was being good (honest) but I think the house is haunted. So, knowing you're going to have a fit. I've gone over to gran's for a bit. -Brian Patten



mysteriously (adv): strangely

scared (adj): frightened of something

haunted (adj): (of a building) believed to be visited by ghosts

have a fit: to be very shocked, upset or angry

self-raising flour (n) flour that contains a substance which makes cakes swell when they

are cooked

gran (n): grandmother

How well did I read?

Fill in the boxes using yes/ somewhat/ no.					
I enjoyed reading the poem.					
I was able to interpret the poem on my own.					
I got the idea with the help of my friends in the group.					
The teacher helped me to understand the poem.					
I used the glossary given at the end of the poem.					

I. Answer the following questions:

- 1. Who do you think is responsible for all the mischievous deeds?
- 2. Why was there a strange jam stain on the kitchen wall? How do you think did it happen?
- 3. Did the boy play only indoors? Support your answer?
- 4. How do you think his mother felt when she came home from work and saw the house in a mess?

II. Work in pairs and discuss.

- 1. Have you ever been mischievous? Share with your partner some mischievous deeds that you have done in the past.
- 2. If you were mischievous like the boy in the poem, how would your mother react?



I. Collect one story of Tenali Raman/Birbal/Nasruddin or any other humorous story.

II. Make a fun cap.

Kings have gone. Jesters have gone. Now, we have only jokers in circuses or comedy shows. They wear fancy dresses and a round cap on their heads. Work in pair, one student should give the following instrction and other has to follow it and do accordingly.



1. Take a round colour drawing sheet and cut it along the dotted lines.

- 2. Hold both the corners of the sheet and overlap the cut parts to fit like a cap.
- 3. Use two paper clips to hold the shape or apply gum along the edge to fix.
- 4. Decorate your cap by pasting shapes of different colours. (e.g. triangles, flowers, squares, circles, etc.)
- 5. Cut long strips of different colours.
- 6. Make a small cut on the top of your cap and push the ends of the long strips inside through the hole and paste them inside.

Now, wear the fun cap and present a humorous story that you have collected before the class.





The Emperor's New Clothes

Many years ago there was an Emperor who was so fond of new clothes that he spent all his money on them. One day, two men came to the Emperor's court. "We're weavers," they said. "We can make the most beautiful cloth in the world." The Emperor was very happy.

"Our cloth is also very special," said the men. "Only wise men can see it, fools cannot."

"That's very good," thought the Emperor. "When I wear the clothes made with it, I will know who is wise and who is foolish."

The Emperor gave the men a lot of money. "Start weaving at once," he told them.

They set up two looms, and pretended to be very busy, though they had nothing at all on the looms. They asked for the finest silk and the purest gold thread. They put these in their own bags, and they worked at the empty looms until late at night.

"I should like to know how those weavers are getting on with my cloth," thought the Emperor. "Only wise men can see the cloth. I'll send my old minister, who is the wisest man in the court." So the good old minister went into the room in which the men were working at the empty looms. "What can be the meaning of this?" thought the old man, opening his eyes very wide. "I cannot see anything on the looms!"

"Come a little nearer," said the men to the minister. "Isn't the cloth beautiful?"

They pointed to the empty looms. The poor old minister looked hard; he could see nothing on the looms, for nothing was there.

"What!" he thought. "Is it possible that I am a fool?" "Well, Sir," said one of the men, "how do you like the cloth?"

"Oh, it's splendid!" said the minister.

Now the Emperor thought he would like to see the cloth. So he called his officers and went with them to the weavers' room. "Isn't the cloth beautiful!" said the old minister, pointing to the empty looms. "How is this?" said the Emperor to himself. "I can see nothing at all. Am I a fool?" "Oh, it's beautiful!" said the Emperor aloud.


All the officers looked keenly. They saw nothing on the looms. But they all said, "It's very beautiful!" "For the great procession next week," said the old minister, "kindly wear robes made of this cloth." The Emperor agreed.

The weavers worked harder than ever. At last they said the cloth was ready. They cut in the air with a huge pair of scissors; they stitched the clothes with needles without any thread in them.

"See!" they cried at last. "The Emperor's new clothes are ready."

The Emperor went to the weavers with his officers. The weavers raised their arms in the air, and said, "These are the trousers. And this is the coat."

"It's so light," said one of them. "You won't even feel the cloth," said the other.



"That's the beauty of it," said one officer. "Yes," said all the others. "That's the beauty of it." But they couldn't see anything; there was nothing to see.

"Will Your Majesty take off your clothes?" said the men. "Then you can put on your new clothes." The Emperor took off all his clothes. The men made a show of putting new clothes on him. The Emperor stood in front of a mirror and turned round and round. "How well his Majesty looks in his new clothes!" cried all his officers.

Then the Emperor walked along in the procession. People in the streets cried, "How beautiful the Emperor's new clothes are!" "But he's got nothing on at all!" said a little child. And one person said to the other, "He has nothing on at all. He has nothing on." "He has nothing on!" cried all the people. The Emperor felt unhappy. He knew that the people were right; he had nothing on. But the procession had to go on.

Answer the following questions:

- 1. Was the King wise?
- 2. What would have happened if the old minister had told the King the truth?
- 3. Why did everyone pretend that they could see the cloth?
- 4. There are people who cheat as the weavers did. Share with your classmates what you know about such cheats.

Self Assessment

How well have I understood this unit?

Read and tick (\checkmark) in the appropriate box.

Indicators	Yes	Somewhat	No
I was able to share a joke talk about the picture (Face sheet)			
I read and understood the text:			
A. Tenali Paints a Horse			
B. Dear Mum(poem)			
C. The emperor's New Clothes			
I was able to understand the phrasal verbs and able to do the given exercises under 'Vocabulary'.			
I was able to understand the short forms and adverbs of manner and did the exercises given under 'Grammar'.			
I was able to write a narrative given under 'Writing'.			
I was able to do the activity given under Study Skills.			
I listened to and understood the story "The Miser", answered the questions and presented narrative before the class given under 'Listening and Speaking'			
I was able to complete the 'Project Work' and present it to the class.			



A Trip to Andaman



Look at the picture and answer the following questions:



- 1. What do you see in the picture?
- 2. Have you ever been to a beach? If yes, which beach did you go to?
- 3. What do you guess this lesson is going to talk about?

Oral Discourse: Description - Describe the tourist place that you have visited.

A Reading

We had been longing to make a trip to Andaman; and Dad made it possible for us during the last summer holidays. Soon after the examinations, Mom made preparations for the trip. On the 25th of April, we took the Pinakini Express from Vijayawada and reached Chennai Central by 1 p.m. After lunch, we hired a taxi for the port.





In the evening, we boarded a ship for Port Blair, the capital of the Andaman and Nicobar Islands. The ship looked much bigger than our school building. It had four storeys. It set out after sounding a loud horn. People who had come to see off their friends and relatives cheered them up by waving their hands. My sister Amala and I too waved our hands while Mom and Dad smiled at us.

Tall buildings, cell towers and factory chimneys began to vanish gradually. After a while, the twinkling lights of Chennai bade us farewell. Soon everything around us began to look dark and calm but inside the ship it was all bright and beautiful. When we closed the windows and doors of our cabin, we did not feel the movement of the ship.

On the second day, we came to know that we were in the middle of the sea. The weather was pleasant on the sea. The day was sunny and the sea was reflecting the clouds like a flat mirror. We saw Dolphins swimming along the ship. They sprang and dived again and again. It was quite amusing.

I was curious to know what other people were doing on the ship. So I went around. I saw some watching films and some others eating and drinking in the restaurants. A few were buying things in the fancy stores. I was surprised to see some in a saloon getting their hair cut.

The medical staff was busy treating the patients suffering mostly from sea-sickness. The sanitary workers were on their job of keeping the cabins, corridors and toilets neat and clean. The crew of the ship was very friendly and courteous. They gladly answered all my queries about the ship.

It was the third day. Early in the morning, Mom woke us up to show us the magnificent spectacle of the dawn at the sea. After two days, we reached Port Blair.

"Dad, do you have any idea about these islands and the people who live there?" I asked.

Dad said, "I know a little. There are about six hundred islands. They are located between India's coast and Myanmar. Only 37 of them are inhabited. They have plant, animal and marine life in abundance."



We learnt that the inhabitants of the islands were the aboriginal tribes. Some of them lived far away from the civilized society. Despite this, the islands today look like a miniature India. We saw people of different languages, cultures, and faiths living together happily.

We visited a famous national monument, the Cellular Jail. We learnt that the Cellular Jail was built by the British. It was no longer a jail. It had been converted into a big hospital.

Mahatma Gandhi Marine National Park

After a while, we reached an exciting place, the Mahatma Gandhi Marine National Park. The park was spread over a wide area of 15 islands. Open creeks running through the park area were a special attraction. We watched coral reefs, fishes of different colours and sea turtles through glass-bottomed boats. For some time, we felt ourselves as a part of them. Amala and I cheered the fish and turtles.



We travelled by a ferry from Port Blair to a place called Havelock island. The ferries carry people, vehicles and goods. We enjoyed *panipuri*, *samosas* and *gharam chai* during the ferry journey.

Havelock Island

A majestic lighthouse greeted us on our arrival at the Havelock Island. We felt as if the sandy beaches and greenish-blue sea were warmly welcoming us.



Some foreign tourists on the beaches were basking in the sun and enjoying themselves. We saw tourists enjoying swimming in the sea, and riding on elephants. Silky sands, foaming tides and cool breeze of the sea attracted us very much. We took lots of pictures of the beautiful scenery.

Scuba diving

We visited the beach called Elephant beach. To our amazement, we saw some swimmers diving into the sea from the motor boats. They were dressed in a different way. They put masks on their faces and carried air cylinders on their backs.

I asked Dad "Why are the swimmers diving into the sea?"

Dad replied, "They want to watch the coral reefs and beautiful coloured fishes and sea turtles. They stay for a long time beneath the sea and swim along with them.It is called scuba diving." The scuba diving filled my heart with a spirit of adventure. I wished I could do it.

Elephant ride on the beach

Lastly, we visited Radhanagar beach. It was a beautiful place with white sand and thick green forests along the coastline. We saw a man riding an elephant. He offered rides on payment. My sister Amala and I enjoyed a jolly ride on the elephant. We tasted delicious Tandoori fish and other seafoods on the islands. My mouth still waters when I remember those moments. I cherish the memory of the great fun we had. I'll never forget my trip to Andaman.





longing (n): strong feeling or desire

vanish (v): disappear

treating (v): curing an illness or injury

inhabited (v): lived

aboriginal (adj): original people belonging to a place

creek (n): a narrow area of water where the sea flows into the land

coral reefs (n): a hard substance that is red, pink or white in colour and that forms

on the bottom of the sea

ferry (n): a boat or a ship that carries people, goods, vehicles across a river

How well did I read?

Fill in the boxes using yes/ somewhat/ no.					
I enjoyed reading the passage.					
I got the idea of the passage on my own.					
I got the idea with the help of my friends in the group.					
The teacher helped me to understand the passage.					
I used the glossary given at the end of the passage.					

I. Answer the following questions:

- 1. Based on your reading of the passage, list out the tourist attractions of Andaman Island. Which one of them has fascinated you the most? Why?
- 2. Would you like to go to Andaman during holidays? Give reasons for your answer.
- 3. Which means of transport is, in your opinion, more enjoyable for visiting a place like Andaman? Give reasons for your answer.
- 4. The Andaman and Nicobar Islands have been called a miniature India. Do you agree with this view? Give reasons for your answer.
- 5. What does "I" refer to in the passage?
- 6. The writer saw many interesting things on the ship. But which one surprised him the most? Why?
- 7. How did the tourists enjoy on the beach?
- 8. Who guided the family on the Islands?
- 9. Why do you think the Scuba divers need air cylinders?
- 10. Have you ever visited any tourist place? Share your experience.

II. Tick the correct answer.

1. How did the author feel, when the windows and doors of their ca	ıbin were c	losed.
A) The author felt the ship sinking.	()
B) The author felt uncomfortable.	()
C) The author did not feel the movement of the ship.	()
D) The author felt the fast movement of the ship.	()

	2.	The most favour	able time to visit	Andaman is th	e		
		A) winter.				()
		B) spring.				()
		C) summer.				()
		D) monsoon.				()
	3.	Why did the fam	ily go to Andama	ın?			
		A) to learn abou	t the aborigines.)
		B) to watch how	foreigners enjoy	themselves.)
		C) to explore a t	ourist spot.			6)
		D) to view only	the sea beaches.			()
*	T (E	Vocabulary					
I.		d the antonyms ebooks. Also, w					your
		·				•	
		mpossible lim	suddenly above	ugly hostile	bright	tasteless notorious	
		11111	above	nostne	cloudy	Hotor rous	
II.		nd the following Terently:	sentences and	notice how th	e word 'wave'	has been	used
	1. N	1y sister Amala aı	nd I too waved ou	ır hands while N	Mom and Dad si	miled at us.	
		ilky sands, foami					
	I	n sentence 1 'way	e' is used as a ver	b in the past ten	se and in senten	ice 2, it is use	ed as
		n its plural form. A					
a no		it refers to 'raise	ed lines of water	that move acr	oss the surface	of a sea an	d an
	III L	ho blanka with	annuanuista fau	ms of the work	la givon in the	hmaalzata 7	Phov
can		he blanks with a sed both as nou		ms of the word	ls given in the	brackets. T	They
	be u		ns and verbs. of our school				
1.	be to	e volleyball team (s excellent. (play)	ns and verbs. of our school	four matc	thes. The fourth	day's	
1. 2.	The was	e volleyball team (s excellent. (play)	of our school ot of problems.	four mate I am sorry to se	thes. The fourth	day's	·

5. When I answered a question correctly, the English teacher _____ me on my back and said, "Well done, Smarty." Her _____ made me feel very happy and proud. (pat)

III. Read the following sentences from the passage.

- 1. The ship set out after sounding a loud horn.
- 2. People who came to <u>see off</u> their friends and relatives <u>cheered</u> them <u>up</u> by waving their hands.

The sets of words underlined are 'phrasal verbs'.

Pick out from a dictionary more phrasal verbs beginning with the word 'set', find out their meanings, and use them in sentences of your own.



L. Simple Past Tense

Read the following lines taken from the lesson:

Soon after the examinations <u>were</u> over, Mom <u>made</u> preparations for the trip. On the 25th of April, we <u>took</u> the Pinakini Express from Vijayawada and <u>reached</u> Chennai at 1 p.m.

The underlined words are verbs in the simple past tense and refer to actions that took place in the past. The Simple Past Tense is used here to talk of completed actions in the past.

Given below is the action plan prepared by the Headmaster of Zilla Parishad High School, Quthbullapur for a tour to Nagarjuna Sagar Project. They finished the tour on 15th October. Describe the tour in the past tense by making appropriate changes in the verbs given in the action plan.

6.00 a.m.	board the bus at the school
8.30 a.m.	stop at Chintapalli
12.00 noon	reach the spot
1.00 p.m.	take lunch
1.30 to 3.30 p.m.	visit the Nagarjuna Sagar project
3.30 to 4.30 p.m.	visit the museum
4.40 p.m.	visit Ettipothala falls
5.00 p.m.	board the bus
8.30 p.m.	take supper at Chintapalli
10.30 p.m.	reach the school

You can start like this:

On 15th Otcober, the students of ZPH school, Quthbullapur started their tour to Nagarjuna Sagar Project. They boarded the bus at the school at $6.\overline{00}$ a.m...

II. Past Continuous Tense

Read the following lines taken from the lesson:

Some foreign tourists on the beaches were basking in the sun and enjoying themselves. The underlined verbs 'were basking' and '(were) enjoying' are in the Past Continuous Tense. The Past Continuous Tense is used to talk about or describe an action which someone was doing or an event which was happening at a particular time in the past.

[.	Fil	in the blanks with appropriate forms of the verbs given in the brackets.
	1.	They with each other when the police(fight, arrive)
	2.	When Rajesh, hedown and his leg.(run, fall, injure)
	3.	While he it to rain.(play, begin)
	4.	The childrena film when the lights off.(watch, go off)
	5.	My mother was when the guests (still cook, arrive)
	6.	The teacher when the principal the room.(teach, enter)
	7.	Father was the T.V. when the telephone bell (watch, ring)
	8.	We ready for our journey when the power off. (get, go)
Wo	rk i	n pairs:

II. Narrate what your family members were doing yesterday when you reached home after school.



- Arrange the following sentences in proper sequence using appropriate connectors and replacing 'we' with 'they'. You can add some more information you may have liked in the passage.
 - 1. We visited a beach called Elephant beach.
 - 2. We reached Port Blair.
 - 3. We travelled by a ferry from Port Blair to a place called Havelock island.
 - 4. In the evening we boarded a ship for Port Blair.

- 5. We visited Radhanagar beach.
- 6. After a while, we reached an exciting place, the Mahatma Gandhi Marine National Park.
- 7. We had been longing to make a trip to Andaman.
- 8. We visited a famous national monument, the Cellular Jail.

II. Describing a place

You have read about a famous tourist place, Andaman. After reading the description don't you feel that you have actually visited the place? This is because the author has given a vivid picture of the place through the description of the place and the activities. When you want to describe a place you need to find answers for the following questions:

- 1. Where is the place located? What is it famous for?
- 2. How can one reach there? How is the weather during the time of the visit? What is the best time to visit? What things are to be carried? What sort of accommodation is available?
- 3. What places and things can be seen on the way to the place?
- 4. What are the major tourist attractions?

One of your friends wishes to visit the place you have visited recently. Write a letter to your friend describing the details mentioned above to help him make his/her trip successful.

How well did I write?

Fill in the boxes using yes/ somewhat/ no.				
I was able to write a description.				
The sentences I used were properly connected.				
I was able to express my ideas in apt words.				
The ideas were arranged in proper sequence.				
I used proper punctuation marks.				

How well did I edit my work?

Fill in the boxes using yes/ somewhat/ no.			
I deleted the excess words.			
I corrected the wrong forms of words.			
I corrected the punctuation errors.			
I added new words wherever necessary.			
I corrected the misspelt words.			



This table shows the climate of Port Blair.

Climate	Jan	Feb	Mar	Apr	May	June	July	Aug	Sept	Oct	Nov	Dec
Temperature high (°C)	27	28	29	30	29	28	27	27	27	28	28	27
Temperature low (°C)	23	23	24	26	26	26	25	25	25	25	25	25
Precipitation(mm) (Rain, snow, etc. that falls)	46	27	29	69	360	501	424	425	463	301	235	155

Write briefly in your own words the best and the most uncomfortable time to visit Port Blair. Give reasons.



I. Your teacher will read the story 'Gulliver in Lilliput'. Listen carefully and answer the following questions:

- 1. Why did Gulliver go to Lilliput?
- 2. Why did the little people shoot arrows at Gulliver?
- 3. What do you think is the size of the Lilliputian's house?
- 4. How many Lilliputians can you carry in your bag?
- 5. Would you like to live among such strange people?
- 6. Pigmies are also very small people. Find out who is smaller? A Pygmy or a Lilliputian?
- 7. Why did the king like Gulliver?

II. Oral Activity

Work in pairs. Ask and answer the following questions:

- 1. If you were the king, how would you use Gulliver?
- 2. If you lived in Lilliput, what problems would you face?
- 3. In stories, we often come across very small people like elves and dwarfs. How are they different from Lilliputians?

III. Here is a list of places of South India Tourism. Tell your group about the city you would like to visit and why. What is special about the city? What should visitors do there?

Tirupati Araku Valley Amaravathi Hyderabad Nagarjuna Sagar Warangal Kerala Kanyakumari

Reading (Poem)

My Trip to the Moon

I was sitting alone in my house,

Studying the structure of a mouse,

My exams were going on,

And science I hadn't done.

Suddenly the lights went out,

Then I heard a loud burst,

Someone was there, outside,

I went out to look, full of fright.

I saw a huge rocket,

And an astronaut in white,

He invited me on a flight to the moon,

We reached there by afternoon.

We jumped around

As we couldn't walk on the ground.


It was a lot of fun,

I reached home before the setting sun.

My science test went very well,

But no one knows the secret,

Which even now inside me dwells.



– Akriti Goel

Answer the following questions:

- 1. Do you think the child really went to the moon?
- 2. What was the child's feeling about his trip to the moon?
- 3. Why couldn't the astronaut and the child walk on the moon?
- 4. How would you feel if you were in his place?
- 5. If you were given a chance, which planet would you visit?
- 6. Can you guess the secret that dwells inside the child's mind?



Take any three important tourist places of Telangana state, collect a few pictures and paste them on a big chart with a small write up under each picture present it before the class and display this in your classroom. The write up should include the following.

The name of the place How to reach the place Its importance Salient features of the place



Sindbad, the Sailor

I bought a substantial stock of goods to trade, and sailed on a ship with a number of my merchant friends. We placed ourselves in the care of Allah and set off. Soon we reached an island.

We decided to go ashore. My friends went to gather fruits and flowers, but I took my food packet to a place in the shade. I had a good meal and lay down to sleep under the trees. I don't know how long I slept, but when I awoke and looked out to sea, the ship had gone. I was all alone. Not knowing what to do, I climbed up to the top of a tall tree and looked over the island on all sides. In the distance I could see something white, and decided to find out what it was.

Soon, I came to what seemed like a huge white ball. When I touched it, it felt very smooth. It was so high that I could not see the top of it, and it was more than fifty paces round. There was no door on any side, and it was too smooth to climb.

Suddenly, the sky above me became dark, as if a huge cloud was covering it. Looking up, I saw that the darkness was caused by the shadow of a huge bird that was flying towards me. I had often heard sailors talk of a great and wonderful bird, called a 'roc'. This must be a roc, I thought, and this huge ball must be its egg!



The bird came nearer and sat on its egg. I soon crept close to the egg. Near me was one of the bird's legs, which was as big as a tree. I decided to tie myself to the leg of this bird with my turban so that when it flew away from the island, it would carry me with it.

At day break, the bird flew up so high that I was carried out of sight of the island. Then it came down again so fast that I lost my senses. When I found myself on the ground, I quickly untied the turban. The bird caught up a snake and flew away.

This time I found myself surrounded on all sides by immense mountains that seemed to reach above the clouds. The sides of the valley looked so steep that there was no

possibility of climbing them. When I began to look around the valley, I found that there were large diamonds lying on the ground.

I was excited to find such riches lying around me. Then I saw something else that made me very frightened. All around the valley there were huge serpents, some of them big enough to even eat an elephant! These came out of their holes at nightfall. During the day, I suppose, they hid themselves from the rocs.

I found a small cave where I decided to spend the night. At the entrance I put a large stone to protect myself from the serpents, but the noise of their hissing outside made sleep impossible. I was glad that they went to their holes as daylight came on, and I was able to come out again. But I was still frightened - in fact, I found myself walking upon diamonds without a thought of their value! At last, being very tired, I decided to eat a little of my food, and then to have a short sleep in the sun.

I was suddenly awakened by something which fell near me. I sat up, and found that it was a huge piece of raw meat! At the same time, more pieces fell down from the rocks above the valley. I had heard stories in the past about this valley of

diamonds, but had not believed them. Now I saw with my own eyes what the local merchants did to obtain the jewels; they used huge eagles to carry up the diamonds for them!

When the eagles have young ones in their nests among the rocks, they fly down into the valley to get food for them. So, the merchants would throw down large pieces of raw meat; the diamonds stick to the meat, and in this way get carried to the eagles nests. Each merchant has his own nest, and considers its jewels his. The idea came to me that I too could use these eagles -I myself could be lifted up from this deep valley, and thus escape from it! The eagles were so big and strong that my weight would seem little.

First, I collected a number of large diamonds. These I put in my wallet and tied the wallet to my waist. Next, I tied one of the large pieces of meat to the middle of my back with my turban. I then lay down with my face to the ground, and waited there. There was the sound of huge wings around me. Then I felt myself lifted up and carried to the top of the rocky walls of the valley.

Soon I was in one of the nests. The merchants were surprised to see me there, and when they heard my story, they helped me to find a ship to go home. When I got back to Baghdad, 1 was a very wealthy man. I gave large amounts of money to the poor and lived peacefully in my own home.

Answer the following questions:

- 1. Who changed the fate of Sindbad? How?
- 2. What would you want to become in your life? Would you like to become a sailor? Why? Why not?
- 3. How would you have handled the encounter with a roc?
- 4. What factors would you change to make the story more adventurous and thrilling?
- 5. Describe Sindbad's preparations for his journey.

Self Assessment

How well have I understood this unit?

Read and tick (\checkmark) in the appropriate box.

69.47.12.4
100738224°
MALCON A
P5W2I1

\			
Indicators	Yes	Somewhat	No
I was able to describe a tourist place. (Face sheet)			
I read and understood the text:			
A. A Trip to Andaman			
B. My Trip to The Moon (poem)			
C. Sindbad, the Sailor			
I was able to understand the usage of words as nouns and verbs and phrasal verbs given under 'Vocabulary'.			
I was able to understand simple past tense and past continuous tense and able to do the exercises given under 'Grammar'.			
I was able to write a letter and a description given under 'Writing'.			
I was able to do the activity given under Study Skills.			
I listened to and understood the story "Gulliver in Lilliput", answered the questions and described a place that I would like to visit given under 'Listening and Speaking'.			
I was able to complete the 'Project Work' and present it to the class.			

85

Unit 6

A Hero



Read the following proverb and answer the questions that follow:


Fortune favours the brave.'

- 1. You may have heard this proverb before. Do you know what it means?
- 2. Tell the class why the government rewards the brave and adventurous children.

Oral Discourse: Talk on - "Bravery of a boy or a girl who have shown an act of bravery." (real incident/collection from newspaper/magazine/stories)

A Reading

Father was sitting under the hall lamp and reading the newspaper. He looked over the newspaper and said, "Swami, listen to this: News has been received about the bravery of a village lad who was returning home by the jungle path. While he was in the middle of the jungle, he came face to face with a tiger." The newspaper gave a detailed account of the boy's fight with the tiger. It also described how the boy flew up a tree where he stayed half a day. At last some people came that way and killed the tiger.



After reading it through, Father looked at Swami fixedly and asked, "What do you say to that?" "I think he must have been a very strong and grown-up person, not a boy at all," said Swami. "How could a boy fight a tiger?"

"You think you know better than the newspaper?" Father said crossly. "A man may have the strength of an elephant and yet be a coward. "Another may be a mere skeleton; but if he has real courage, he can do anything. Courage is everything; strength and age don't matter much." "How can that be?" said Swami. "Suppose I had a lot of courage, but what could I do if a tiger attacked me?"

"Can you prove you have courage?" said Father with a scowl. "Let me see if you can sleep alone tonight in my office room."

Swami had always slept beside his granny in the porch. The two always had their beds side by side. Any change in this arrangement kept him trembling and awake all night.

He hoped at first that Father was only joking. He tried to change the topic by saying, "Father, our captain says we shall have some elders also in our cricket club. He has asked me to tell you.""We'll see about that later," Father cut in. "Hereafter you must sleep alone."

"From the first of next month, I'll sleep alone," Swami said very humbly, trying to please his Father. "No, you must do it right from today," Father said sternly. "Sleeping beside Granny or Mother like a baby is disgraceful. You are now in the Fifth Standard and I don't like the way you are being brought up."

Father lifted the newspaper to his face and started reading it again. Swami rose quietly from his place and tiptoed to his bed in the porch. Granny was sitting up in her bed, and she said, "Boy, are you already feeling sleepy today? Don't you want to hear a story?"

Swami made no reply. He threw himself on the bed and pulled the blanket over his face.

"Don't cover your face," said Granny. "Are you really so sleepy?"

Swami uncovered his face a little and whispered, "Please, please, Granny! Don't talk to me, and don't let anyone disturb me even if the house is on fire. I shall .perhaps die if I don't sleep at once."

Then he turned over and curled under the blanket. He started snoring but soon found his blanket pulled away. Father was standing over him.

"Get up, Swami," Father commanded. He looked like a ghost in the semi-darkness of the porch. Swami stirred and groaned as if in sleep. "Get up, Swami," said Father a second time. "Why do you disturb him?" Granny pleaded.

"Get up, Swami," said Father for the third time and Swami got up.

Father rolled up his bed, took it under his arm and said, "Come with me."

Swami looked at Granny, hesitated for a moment, and then followed his father into the office room. "Let me sleep in the hall, Father," Swami pleaded. "Your office room is very dusty and there may be scorpions behind your law books."

"There are no scorpions, boy. You can sleep on the bench if you like."

"Can I have a lamp burning in the room?"

"No. You must learn to be brave. You must not be afraid of darkness; it is only a question of habit." "Will you at least leave the door open?" Swami said very humbly.

"All right," said Father. "But promise you won't roll up your bed and go to your granny's side at night. If you do it, I'll tell your teacher and make you the laughing-stock of the whole school."

Swami was pained and angry. He did not like the cruelty his father was showing. He cursed the newspaper that had printed the tiger's story. He wished that the tiger had not spared the boy.

The night advanced and the silence in the house deepened. Swami's heart began to beat faster. He remembered all the stories of devils and ghosts he had heard. He was almost faint with fear.

Swami hurriedly got up and spread his bed under the bench and crouched there. It seemed to be a much safer place. He shut his eyes tight and encased himself in his blanket. Unknown to himself, Swami fell asleep. In his sleep he had a terrible dream.


A tiger was chasing him. Swami tried hard to escape but his feet could not move. He tried to open his eyes but his eyelids would not open. He groaned in despair.

At last, using utmost effort he opened his eyes. He put his hand out to feel his granny's presence, as was his habit. But he only touched the wooden leg of the bench! At once his lonely state came back to him. He shook in fear and closed his eyes. He heard a little rustling noise in the room.

'What can this be?" thought Swami and slowly opened his eyes.

Something was moving in the darkness. Swami lay gazing at it in horror. He was certain that his end had come. The devil would soon pull him out and tear him to pieces!

"So what is the use of waiting?" Swami thought.



As it came nearer, Swami crawled out from under the bench. At once he clutched its leg and dug his teeth in.

There was a painful cry: "Aiyo! Something has bitten me." Then there was heavy tumbling and falling amidst furniture. Everyone in the house was awakened by the loud noise. In a moment, Father and a servant came running with a light.

Both of them fell on the burglar who lay amidst the furniture with a bleeding knee.

The next day was a day of congratulations for Swami. His classmates looked at him with respect. His teacher patted his back for his courage and bravery. The headmaster said that he was a true scout. Swami had bitten into the knee of a notorious house-breaker and the police were grateful to him.

When Father returned home from the club that night, he asked, "Where is the boy?"

"He is asleep."

"So early!"

"He didn't have a wink of sleep the whole of last night," said Swami's mother.

"Where is he sleeping?"

"In his usual place."

"Sleeping beside his granny again!" Father exclaimed. "That is why he wanted to be asleep before I returned home. Clever boy!"

"Let him sleep where he likes," Mother said angrily. "You needn't risk his life again."

"All right, pamper him and spoil him as much as you like," Father mumbled as he walked away to his room.

Swami was following the whole conversation from under the blanket. He felt a great relief to hear his father giving him up.



Jiossary

-R.K. Narayan

crossly (adv): a little angrily

scowl (n): an angry look or expression

porch (n): a covered entrance to a building; a verandah

sternly (adv): seriously and strictly disgraceful (adj): very bad; shameful

tiptoed (v): walked quietly on the tips of his toes

curled (v): drew up his legs close to the body and curved his back

snoring (v): breathing roughly and noisily while sleeping

stirred (v): moved slightly

groaned (v): made a deep sad sound

pleaded (v): requested

scorpions (n): small creatures with a poisonous sting in the long tail

laughing-stock: someone or something which seems stupid

tumbling (v): falling helplessly

scout (n): one who is trained in doing acts of public service

notorious (adj): well-known for some bad quality or act

faint (v): likely to lose consciousness

crouched (v): bent the knees close to the body in fear

encased (v): covered himself completely

crawled (v): moved slowly, keeping the body close to the ground

How well did I read?

Fill in the boxes using yes/ somewh	nat/ no.
I enjoyed reading the passage.	
I got the idea of the passage on my own.	
I got the idea with the help of my friends in the group.	
The teacher helped me to understand the passage.	
I used the glossary given at the end of the passage.	

	I.	Answer	the	following	questions
--	----	--------	-----	-----------	-----------

- 1) According to the newspaper's report who fought with the tiger?
- 2) Can you say why Swami's father read the news to his son?
- 3) Did Swami believe the story? Give reasons for your answer.
- 4) What did Swami's father ask him to prove?
- 5) Why did Swami try to change the topic when his father asked him to sleep alone?

II. Read the following sentences and say whether they are true or false. Write T for true and F for false statements in the brackets. Correct the false statements.

1.	Swamı said that he would sleep alone from the following week.	()
2.	Swami's father looked like a ghost in darkness.	()
3.	When Swami was snoring, his grandmother pulled the blanket away.	()
4.	Swami was really afraid of darkness.	()
5.	Swami wished that the tiger had killed the boy.	()

III. Tick the correct option to make the sentence true.

- 1) Swami was almost faint with fear because
 - a) his father would beat him.
- b) he was afraid of ghosts.
- c) a ghost entered his room.
- d) he had a terrible dream.
- 2) Swami clutched the leg of
 - a) his father.
- b) his grandmother.
- c) a chair.
- d) the thief.

Vocabulary

I. Pick out synonyms from the story for each of the following words.

1. clear	2. bravery	3. shameful	4. hide	5. upset
6. argued	7. swore	8. unpleasant	9. tapped	10. damage

II. Read the conversation given below and fill in the blanks with appropriate words from the box.

grateful, respect, certain, courage, sternly, afraid of, terrible, hesitated, disturb, disgraceful

Ruchira : I don't know why the teacher to give his mobile number?

Suhas : He might be worried that you would him with your phone calls.

Ruchira: I have great for him. I will never behave in a..... manner.

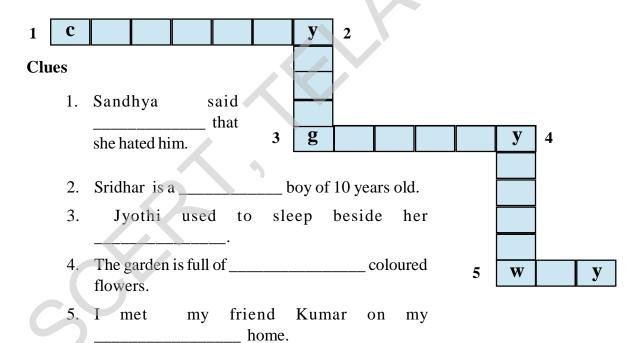
Suhas : I am that our teacher will not give his number. Anyhow, I like your

...... We are all him.

Ruchira: I don't think our teacher is but he says everything

Once he gave me a wonderful gift so I am always to him.

III. Read the following clues given below to complete the word ladder.



Sometimes grown ups can trouble us by breaking body safety rules and that can leave us scared or confused. Did you know that you can say 'NO' to an adult if they trouble you? You can also GO away from that place and TELL an adult that you trust about it.

This is called NO-GO-TELL. This is a simple rule that we can follow whenever we feel unsafe around others.

IV. Proverbs

A proverb is a short sentence, usually known to many people, stating something commonly experienced or giving advice. Here are some English proverbs:

- Tit for tat.
- Where there is a will there is a way.
- A bad workman always blames his tools.

Every language has proverbs. In Telugu we call them 'saamethalu'. Here is one example from Telugu:

'kukka kaatuki cheppu debba'. It is important to know the meaning of a proverb before you use it.

Match the parts under A and B to make some proverbs. You can use the clues given within the brackets. The first one is done for you.

A B a. is a friend indeed. 1. An apple a day(search for a profession) [d] 2. A friend in need (rhymes with need) b. saves nine. 3. Failure is (search for 'achievement') c. mightier than the sword. 4. A stitch in time (search for a number) d. keeps the doctor away. 5. Γ The pen is (search for a weapon) e. the stepping stone to success. 6. Empty vessels (search for noise) f. the mighty ocean. [] 7. Little drops of water make [] g. seldom bite. 8. Honesty (ends with 'cy') [] h. while the sun shines. 9. Make hay (search for a star) [] i. is the best policy. 10. Barking dogs (search for what dogs do) [] j. make much noise.



Look at the following sentences from the text.

- 1. Father was sitting under the lamp and reading the newspaper.
- 2. He looked over the newspaper.

Sentence 1 is in the Past Continuous Tense form. It conveys that the action was in progress at a particular point of time in the past. In sentence 2, the verb *looked* is in the Simple Past Tense. It shows that the action was complete in the past.

I. Pick out 5 sentences from the story that use the Simple Past Tense and 5 sentences that use the Past Continuous Tense. Write them down in your notebook.

II. Read the following paragraph and fill in the blanks with the simple past or past continuous forms.

While Swami's father	(read) the newspaper, Swami
(listen) to it. His father	(ask) him to sleep alone. But
he(be) afraid of ghosts. He	(want) to
sleep in his grandmother's room. While h	ne(sleep), he
(have) a terrible d	ream. A tiger
(chase) him and he	(try) to escape.

III. Editing

Read the following passage. Every numbered sentence has an error. Identify and edit it.

(1)Akbar was on his way for the dining room. Hirachand was brought to him. (2)At the same time a messenger come to say that the Queen was ill. (3)Akbar left Hirachand and spent the whole morning by his sick wife. (4)By the time he returned to a dining room, his meal was cold. He ordered a fresh meal. (5)It took so long to get the meal ready that Akbar began to felt ill.



- I. Swami's classmates, teachers and headmaster congratulated him on his courage and bravery. Imagine yourself as Swami and write a diary entry describing your feelings about the appreciation that you have received.
- II. Write a description about an act of bravery that you or your family member or anyone of your friends may have shown at some stage in your life.

How well did I write?

Fill in the boxes using yes/ some	ewhat/ no.
I was able to write description / diary.	
The sentences I used were properly connected.	
I was able to express my ideas in apt words.	
The ideas were arranged in proper sequence.	
I used proper punctuation marks.	

III. Change the story of "A Hero" into a drama/play use the following ideas to write the script and enact it before the class.

- Read Swami's story once again.
- Identify the characters.
- Pick out the dialogues of the characters.
- Identify the locations of the events.
- Decide scenes and setting accordingly.
- Assign roles to the members of the groups.
- Enact the drama before the whole class.

IV. Have a discussion in the whole class on how the performance could be improved in terms of delivery of dialogues, costumes, actions, settings, etc.

We are all unique and different. Sometimes we wish we lived somewhere else, and sometimes we wish that we could look different. Answer the following questions according to how you feel.

- 1. Have you ever wished that you were born as a Boy/ Girl. (other than what you are now.) Why?
- 2. Are you expected to behave differently because you are boy or a girl?
- 3. Is there any job/profession that only boys can do and girls can't?
- 4. Are looks more important than behaviour?
- 5. We can't change how we look, but we can change how we behave. True or False? Explain.
- 6. Below is a list of statements. Write B or G depending on whether the statements are generally made for Boys or Girls.
 - Be adventurous and explore.
 - Don't laugh loudly.
 - Don't cry, you will look silly.
 - Be gentle and soft spoken
 - Be brave and strong
 - Family honour depends on your behaviour.




Change the words given in the box into different parts of speech. Some words may not have all the forms given in the table. You may use a dictionary if you like.

Noun	Verb	Adjective	Adverb
courage	discourage	courageous	courageously
	encourage		
	wake		
		strong	
grace			
sleep			
	disturb		
	hesitate		
		dark	
	try		
		notorious	
		heavy	

Listening & Speaking

I. Your teacher will read the story 'Carried Away by an Eagle'. Listen carefully and answer the questions that follow.



- 1. How old was the child when she was picked up by the eagle?
- 2. In which country did the child live when she was picked up by the eagle?
- 3. Why did the eagle leave the child on a rock?
- 4. Why did the eagle fly round and round over the rock?
- 5. Why do you think that the girl was lucky?
- 6. Why do you think Svenhild still keeps the torn dress?
- II. Work in groups and retell the story 'Carried Away by an Eagle' in your own words.

B Reading (Poem)

My Nasty Adventure

My plane was just about to crash. So, I grabbed my bag and Took out my big blue parachute to glide me down and land. At last, I found a spot to land. But there was a big breeze. And so, I had to painfully land on these sharp pine trees. I was then filled with bruises as a pine fell on my ear. I sat down on the ground to rest. A thorn then poked me. I slept on the ground frantically. Mosquitoes bit my nose. Bugs crept all over me and tickled my body. I scratched myself when I woke up, appearing like a fool. And after the whole thing I thought I'd rather go to school.





crash(v): fall or come down violently

bruises(n): dark marks left on the skin when one has been hit

breeze(n): a gentle wind

poked(v): pushed a pointed object into something or someone

frantically(adv): very anxiously bugs(n): small insects

tickled(v): touched lightly in a sensitive part of the body causing laughter

scratch(v): to cut or damage a surface with something sharp or rough

How well did I read?

Fill in the boxes using yes/ somewhat/ no.		
I enjoyed reading the poem.		
I was able to interpret the poem on my own.		
I got the idea with the help of my friends in the group.		
The teacher helped me to understand the poem.		
I used the glossary given at the end of the poem.		

I. Answer the following questions:

- 1. Who do you think is the speaker in the poem?
- 2. Which line in the poem suggests that the speaker was only dreaming?
- 3. Why did the speaker feel like a fool?
- 4. What did the speaker finally want to do?
- 5. Have you ever experienced any adventure in your life? If yes, share it with your classmates.
- 6. Do you think the title 'My Nasty Adventure' is suitable for this poem? Give reasons. Give your own title and tell the class why you have chosen it.
- 7. Why is the poem titled 'My Nasty Adventure'?
- 8. List all the rhyming words in the poem.



Collect one story of adventure from the newspapers/magazines/story books. Paste it in your notebook and write your reflections. Present it before the class.




Learn How to Climb Trees

(Many tigers roamed about in the thick forests in the Kumaon and Garhwal hills till the beginning of the 20th Century. Jim Corbett was brought up in this region. He loved mountains, forests and animals. He was an excellent shooter. He killed many man-eaters and saved the lives of countless people.)

Kunwar Singh was the first to visit me the day I was given my first gun. I was eight then. He came early, and I put the old double-barrelled gun into his hands with great pride. He laid the gun aside and said to me, "You are no longer a boy, but a man; and with this good gun you can go anywhere you like in the jungles and never be afraid provided you learn how to climb trees. I'll now tell you a story to show how necessary it is for us, who shoot in the jungles, to know how to climb trees.

Har Singh and I went to shoot one day last April. We started when the stars were paling. Since we found nothing to shoot, we started for home towards evening. While we were taking a sandy nullah that ran through dense scrub and thorn-bamboo jungle, a tiger was looking at us. It stared at us for some time but went back.

We continued on our way and the tiger came out again and it was growling and twitching its tail. We stood still and luckily, the tiger left the nullah. Being disturbed by the tiger, a number of jungle fowl rose cackling out of the dense scrub. One of them alighted on a branch and Har Singh fired at it.



The tiger came towards us with a terrifying roar. I had

climbed up a *runi* tree but Har Singh could not climb up a tree as he had not learnt to climb trees when he was a boy.

The tiger sprang at him and he was screaming. Now I fired the gun off into the air. The tiger went away and Har Singh collapsed at the foot of the tree. I climbed down very silently

and went to Har Singh. I found that one of the tiger's claws had entered his stomach and torn the lining from his navel to within a few fingers breadth of the back-bone. All his inside had fallen out. I could not know what to do. Har Singh told me to put his intestines back into his stomach. I stuffed them all back along with the dry leaves, grass and twigs that stuck to them.

Later I wound my *pugree* (turban) round his stomach and knitted it tight to keep everything from falling out again. We started for home walking for seven miles. I led the way and Har Singh followed me. Holding the *pugree* in position Har Singh told me that he wanted to meet the doctor. We walked for the extra three miles to the hospital. It was night and the hospital was closed. But the doctor-babu who lived nearby was awake. He asked me to call Aladia, the tobacco-seller. When I returned, the doctor had laid Har Singh on a string bed. Aladia held the lantern and I held the two pieces of flesh together. The doctor was very kind. He sewed up the hole in Har Singh's stomach. I offered him two rupees but he refused to take it. When we went home, the woman folk were crying.

-Jim Corbett



paling (v): appearing less bright

nullah(n): a water course, especially a dry one

scrub (n): an area of dry land covered with small bushes and trees

cackling (v): making a loud unpleasant noise

collapse (v): to fall down suddenly because of loss of strength/support

sew (ed)(v): to join / attach something using a needle and thread

How well did I read?

Fill in the boxes using yes/ somew	vhat/ no.
I enjoyed reading the passage.	
I got the idea of the passage on my own.	
I got the idea with the help of my friends in the group.	
The teacher helped me to understand the passage.	
I used the glossary given at the end of the passage.	

I. Answer the following questions:

- 1. What do you think is the main reason for the tiger's attack on Har Singh?
- 2. What kind of person was the doctor? Justify your answer.
- 3. What would you have done if you were in the narrator's place when the tiger attacked Har Singh? Do you think that it is appropriate to give an eight years old a gun?
- 4. What do you think the narrator wants to convey through this story?

Self Assessment

How well have I understood this unit?

Read and tick (\checkmark) in the appropriate box.



Indicators	Yes	Somewhat	No
I was able to talk on the fortune favours the brave (Face sheet)			
I read and understood the text:			
A. A Hero			
B. My Nasty Adventure(poem)			
C. Learn How to Climb a Trees			
I was able to do the exercises on synonyms and proverbs given under 'Vocabulary'.			
I was able to understand the do the exercises on simple past and past continuous tense given under 'Grammar'.			
I was able to write a diary given under 'Writing'.			
I was able to do the activity given under Study Skills.			
I listened to and understood the story "Carried Away by an Eagle" answered the questions and retold the story given under 'Listening and Speaking'.			
I was able to complete the 'Project Work' and present it to the class.			


Unit 7

The Wonderful World of Chess



Look at the following pictures.

Hide & seek	Longjump	Cricket	Weight lifting	Hockey
Shuttle	Volleyball	Highjump	Hopscotch	Javelin throw
Hurdles	Football	Chess	Relay	Kabaddi
Kho-kho	Basketball	Table-tennis	Skipping	Discus throw
Carrom	Tennis	Gilli-danda	Badminton	



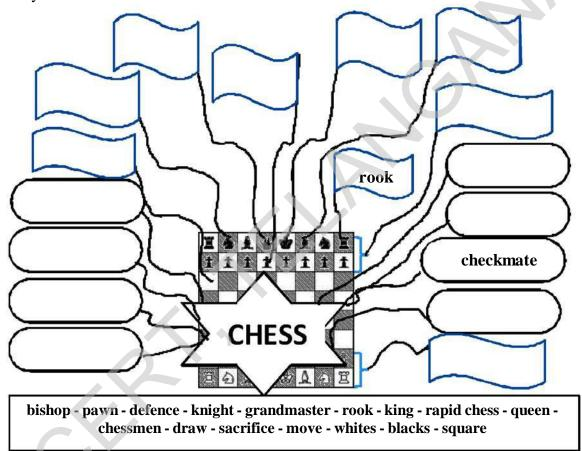
- 1. Name the games and sports that you see in the picture.
- 2. Name the games and sports that you play.
- 3. Write the names under the appropriate picture.

Oral Discourse: Talk on - Your favorite game or sport.

A Reading

Read the following:

Which game or sport do you like? Of all the games, don't you think chess is very special? For example, it is one of the games that needs a lot of mental activity and almost no physical activity. Can you say a few more differences? What words come to your mind when you think of chess? Write them in the bubbles. Use the words in the box.



What do you know about chess? What do chessmen do? How do they move? What does the word 'checkmate' mean? To find answers to these questions and to know some interesting things about chess, let us read and understand this essay.

I. Read quickly and answer the following questions:

- 1. Is chess played only in a few countries or all over the world?
- 2. Who invented chess?
- 3. Is chess an expensive game?
- 4. Can the chessmen move in any way they like?
- 5. What is the national body for chess?
- 6. Do we have good chess players in India? Name a few.
- II. Now read the essay paying special attention to the words in bold print. Guess their meanings and check them with the glossary.

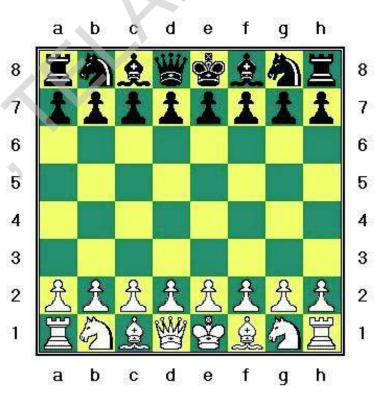
The Wonderful World of Chess

Introduction

Kingdoms have vanished.
Kings have gone. But one game they played remained with us; and probably remains with us forever:
CHESS. It has won the hearts of Indians, Egyptians, Persians, Chinese, Japanese and every thinking animal on the earth.
What is it that made it so dear to our hearts? Different people give different reasons.

History

This wonderful game of chess is a gift of India to the world. The Hindus believe that it



was invented by Queen Mandodari, the wife of King Ravana. However, historian H.J.R.Murray holds that it was invented by a scholar from North-West India around fifth century. In those days it was called 'chaturanga' – the four divisions of the military. Legend

has it that this inventor was ordered by the ruler to ask for a reward for his invention. He requested the king to give him 1 grain of rice for the first square, 2 for the second one, 4 for the third one, and so on - doubling the number of grains continuously up to the 64th square. Everybody thought that he was a fool. But when the royal **accountants** announced the quantity of rice that should be given to the inventor, everyone was **awestruck**. The **figure** was **gigantic**. No one had ever heard of such an enormous number. It was 18,446,774,073,709,551,615. The accountants told the king that it could not be paid even with all the rice available on earth. What a number! If you want an idea of how big this number is, imagine you have this much money. Then, if you spend one crore rupees every second of your life, it takes approximately 60,000 years for you to spend all the money.

The Rules of the Game

Just like any other game, chess is also governed by rules. The pieces or the chessmen like the rook, the knight, the bishop, etc., move on the board in quite a **restricted** way. The movement of each piece is important because if a piece can move to a square, it can capture the piece in that square, whoever it may be.

The king (raju) and the queen (mantri) can move in any direction. Nevertheless, the king cannot go beyond one square whereas the queen has no such restrictions.

The bishop (sakatu) and the rook (enugu) can move to any square provided it is on their path. The bishop goes diagonally whereas the rook goes straight.

The knight (gurram) and the pawn (bantu) are very special in their own ways. The knight is the only piece that can jump over other pieces. He goes two squares forward (or backward) and one square sideways (to the left or to the right). The pawn, like a brave soldier, marches only forward. When it starts from the second row, it has the option of going one square or two squares forward. However, after the first move, it can only move one square forward. The pawn has a special move. It can go one square diagonally when it captures one of his opponent's men; even if it is the mighty king. The pawn has another speciality. It is the only piece that can have promotion to any rank. This is possible only when it reaches any square on the first row of the opponent.

Aplayer marches her chessmen and tries to capture the opponent's king. If she does that, she calls out 'checkmate' and wins the game. It sounds simple, but it is very, very complicated. Do you know how many ways are there to do that? Mathematicians say that around 10^{120} unique games are possible in chess. Compare this jumbo number with the earlier number $2^{64} - 1$. How big is this? There aren't even that many electrons in this universe.

Competitions and Governing bodies

Each district and state has a chess association, which conducts training camps and tournaments. The state associations are affiliated to All India Chess Federation, which in turn is affiliated to the World Chess Federation. It is also called FIDE. It acts as the governing body of international chess competitions. It gives a rating to every player in the world depending upon the number of games won, drawn or lost - the greater the rating the better the player. If you are on the lookout, you will find many invitation tournaments conducted at school, village, mandal, district and state levels. You can rise to the ranks of an International Grandmaster, (or simply 'Grandmaster' as is used nowadays) by winning more and more games and becoming a Candidate Master, then the FIDE Master, and then an International Master.

The Benefits of the Game

The benefits of playing chess are innumerable. Some say it refreshes their mind while others say it improves their **memory**, **concentration**, and **logical thinking**. In fact, some experiments have proved that it does all these things. Since chess **involves** a number of calculations, it increases our **mathematical abilities** and **problem solving skills**. That is why it is taught as a school subject in as many as 30 countries including Venezuela, Iceland, and Russia. So, what are you waiting for? Start playing chess right away!



vanish (v): to disappear or stop being present or existing

pauper (n): a very poor person

penetrate (v): to move into or through something

opponent (n): a person being competed against in a game or a sport

accountant (n): someone who keeps the records of money received, paid and owed

awestruck (adj): filled with feelings of admiration or respect

figure (n): a number

gigantic (adj): enormous, extremely large

restricted (adj): limited, especially by rules, laws, etc

capture (v): to take someone as a prisoner, especially by force

affiliated (v): become part of a larger group or organization

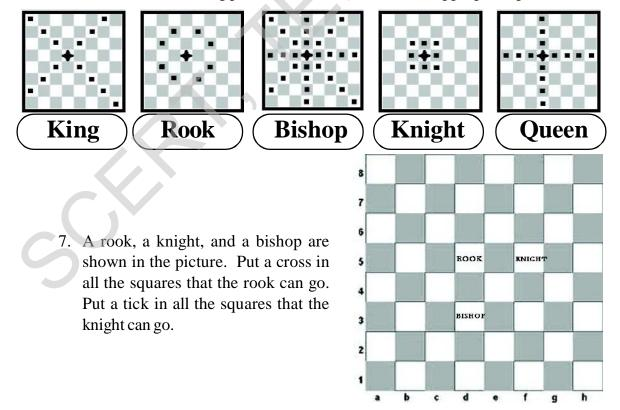
limelight (n): public attention

involve (v): include

How well did I read?

Fill in the boxes using yes/ somewhat/ no.				
I enjoyed reading the passage.				
I got the idea of the passage on my own.				
I got the idea with the help of my friends in the group.				
The teacher helped me to understand the passage.				
I used the glossary given at the end of the passage.				

- I. Answer the following questions individually. Then, discuss your answers with the members of your group.
 - 1. Who do you think invented chess, Mandodari or the scholar from North-west India? Why?
 - 2. The story did not tell anything about what the king had done. What do you think had happened? What would you have done if you were the inventor (or the king)?
 - 3. Can a pawn capture the queen? Support your answer quoting from the essay.
 - 4. In what way are the rook and the bishop similar?
 - 5. Which of the chessmen do you think is the most powerful one? Why?
 - 6. The possible positions of some chessmen (represented by a four-point star) are dotted in the following pictures. Match them with the appropriate piece.

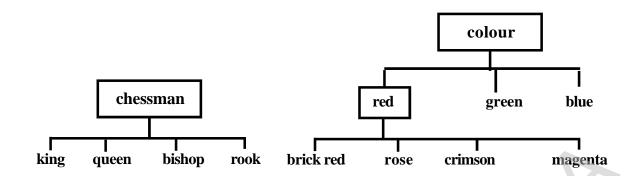




I. In an expository essay like this, you often find many clues that help you guess the meaning of unfamiliar words; if there are any. For example, in the first two sentences, if the word 'vanish' is unfamiliar to you, you can guess its meaning from the next sentence. Both the sentences are similar. You know that 'kings' in the second sentence is related to 'kingdoms' in the first sentence. Hence you can guess the meaning of 'vanished' from 'gone'. This is supported by 'but' and 'remained with us' in the third sentence. While guessing the meaning, the overall theme, the meaning of the paragraph, and the meaning of other sentences help you.

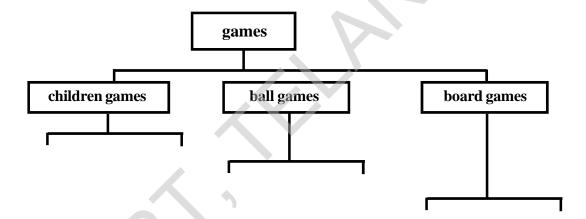
Look at the following sentences taken from the essay. Discuss them in your group and discover the clues that help you guess the meaning of unfamiliar words. The next time you read a text, try to guess the meaning using the available clues.

- 1. Kingdoms have vanished. Kings have gone. But one game they played remained with us.
- 2. Even if you are a pauper, it makes you a king and gives you..... (line 5)
- 3. At will I can order a knight to **penetrate** the *enemy's* forces and surprise the **opponent**.
- 4. The **figure** was **gigantic**. No one had ever heard of such an **enormous** *number*. It was 18,446,774,073,709,551,615
- 5. The pieces or the chessmen <u>like</u> the rook, the knight, the bishop etc., move on the board in quite a restricted way.
- 6. It sounds simple, but it is very very complicated.
- II. You have learnt that the king, the queen, the bishop, etc. are called 'chessmen'. So, you can call any of them a 'chessman'. This is a special word that represents six names. Such a word that includes the meanings of other particular words is called a 'superordinate' word or a 'hypernym'. The words that are included in a hypernym are called hyponyms. In the above example, chessman is the hypernym. Its hyponyms are 'king', 'queen', 'bishop', 'knight', 'rook', and 'pawn'. Ahypernym can be a hyponym of another hypernym. For example, rose, brick red, dark red, and crimson are hyponyms of 'red'. But red is a hyponym of 'colour'. This can be illustrated like this.



Look at the 24 pictures and the words given at the beginning of the unit and identify hypernyms and hyponyms. Use the diagram given below. You can add some more words from your vocabulary.

III. In groups, draw similar diagrams on charts to show hypernyms and hyponyms related to sports, strength sports, athletics, runs, sprints, relays, jumps, and throws. Display them in the class.





I. Study these sentences

- 1. If you want an idea of how big this number is, imagine you have this much money.
- 2. Then, if you spend one crore rupees every second of your life, it takes approximately 60,000 years for you to spend all the money.
- 3. If she does that, she calls out 'checkmate' and wins the game.
- 4. If you are on the lookout, you will find many invitation tournaments conducted at school, village, mandal, district and state levels.

In the above sentences, a condition is expressed using an 'if-clause'. Notice the comma at the end of the clause. The clause that follows it is the main clause.

Notice the tense in both the clauses – it is simple present. However, sentence 4 has 'will', denoting 'future'.

Sentences 2 and 3 talk about what happens when the condition is met, whereas the first sentence asks the listener/reader to do something when the condition is met with (notice the imperative in the main clause).

If- clauses: type 0 and 1

Sentences 2 and 3 talk about what is <u>certain</u> according to mathematics and according to the rules of chess respectively. This type of condition is called if-clause type 0. This is also used to talk about universal truths, common sense, experience, and facts decided by science. Eg. 1. If you heat ice, it melts. 2. If you put blue litmus paper in any acid, it turns red. 3. If you step on a snake, it bites.

Sentence 4 is an example of if-clause type 1. Here 'will' is used in the main clause to talk about the <u>possibility</u> of an action in the future.

Sentence 1 has an imperative in the main clause. We do not know whether it will be fulfilled or not. Since this too expresses possibility, it comes under if-clause type 1.

Notice that if-clause type 0 does not talk about possibility. Usually, it talks about certainty. It does not use 'will' or any other auxiliary in the main clause.

- II. Read the following sentences and underline the if-clauses. Then, decide whether they are type 0 or type 1. Discuss and then write '0' or '1' against each sentence. The first one is done for you.
 - 1. You need not buy pink colour. If you mix red and white, you get pink. -0
 - 2. Listen to your father. If you do not listen to him, you will be in trouble.
 - 3. My brother said, "If you want to get good marks, why don't you study harder?"
 - 4. Do not take away my homework book. If you do it once again, I will take you to the headmaster.
 - 5. I have a number in my mind. If you divide it by 2, you get zero. If you multiply it by 2, you still get zero. What is it?
 - 6. My science teacher said, "If you keep phosphorous in the air, it catches fire."
 - 7. It is getting late. If we do not take a taxi, we will not catch the train.
 - 8. Miss Bhanu is very strict. If I am late, she will make me stand in the corner.

- 9. My social teacher said, "If the demand increases, the prices go up."
- 10. My English teacher said, "If you want to learn English, read a lot."
- III. Take three type 0 clauses and three type 1 clauses. Replace 'if' with 'when' and write the sentences. What did you observe? Which sentence sounds natural?
- IV. Write ten sentences with if clause type 0 and type 1. Use the following clues if you like.
 - 1. oil water turn steam
- 2. divide an even number by two-zero

3. disturb a snake - bite

4. save money – help in old age

5. keep quiet – tell a story

- 6. take medicine get well
- 7. meet Ravi Varma ask see me
- 8. buy two pairs one pair free
- 9. help me with English help with Maths
- 10. miss bus what you do?



I. Collect some information about your favourite sport or game and write a brief essay on it.

How well did I write?

Fill in the boxes using yes/ somewhat/ no.			
I was able to write an essay.			
The sentences I used were properly connected.			
I was able to express my ideas in apt words.			
The ideas were arranged in proper sequence.			
I used proper punctuation marks.			

How well did I edit my work?

Fill in the boxes using yes/ somewhat/ no.		
I deleted the excess words.		
I corrected the wrong forms of words.		
I corrected the punctuation errors.		
I added new words wherever necessary.		
I corrected the misspelt words.		

II. The following paragraph has some errors in capitalization, punctuation, prepositions and forms of verbs. Correct them and rewrite the paragraph in your notebook.

"Health is wealth." If we understand this, we can kept ourselves fit. apart from a balanced diet, sports is necessary to maintain our health

We may feel that, if we spend our time in playing, when should we study Here is solution' study on the morning as the mind is fresh. after you return home from school, play for about one to two hours as the mind is tired Then you can study again. So friends, always remember the proverb, all study and no play makes Jack a dull boy. This proverb not only apply to jack but for all of us



I. Reference material is usually available in the following forms (See the box below.) Each of them serves a specific purpose. If we know what is what, we will be able to get the information we want without much effort.

manual: a book which gives you practical instructions on how to do something

or how to use something, such as a machine

handbook or companion or blue book :

a manual which summarizes a subject and is useful for ready reference

directory: a list of references, used for ease of locating their subject

atlas: a set of maps, often of geographical locations

dictionary or lexicon:

(the latter generally provides more grammatical analysis): an

alphabetical listing of words and their definitions

compendium: a short but complete account of a particular subject

encyclopedia: a book or set of books containing many articles arranged in

alphabetical order which deal either with the whole of human

knowledge or with a particular part of it:

almanac: a book of information in specific fields, often by date

thesaurus: a list of words with similar, related, or opposite meanings

- II. Some books on chess are given below. The name of the author is in regular font and the title of the book is in italics. The year of publication is within the brackets. Using this information and the information given in the above box, try to answer the following questions:
 - 1. Who wrote *Chess Training for Budding Champions?*
 - 2. When was *The Diary of a Chess Queen* written?
 - 3. Name two authors who wrote books for children.

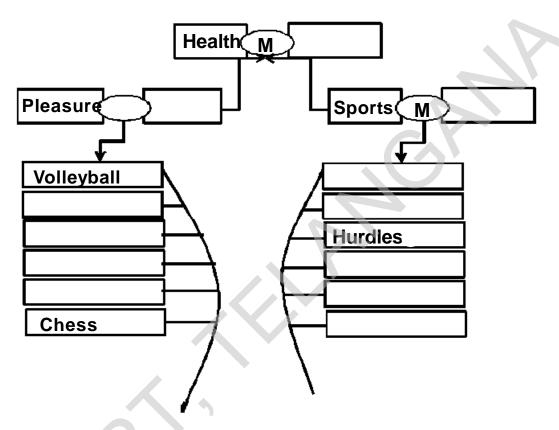
- 4. You do not know chess. You want to learn it. Which books will you choose?
- 5. You have come across an unknown term like 'king's Indian' while reading a book. Which book do you consult?
- 6. You are learning chess, and you want to know the rules. Which book do you turn to?
- 7. Name a few books which are good for people who are already good players.
- 8. What do you expect to see in the book, *How Computers Play Chess*?
- 9. Pick out the books that give biographical sketches of chess players.
- 10. Look at the title of the book, *How I Became a Grandmaster at Age 14*. What does 'I' refer to? Give the name of the person.

Books on Chess

- 1. Harkness, Kenneth (1967). Official Chess Handbook. David McKay. LCCN 66-13085.
- 2. Chandler, Murray (2003). Chess Tactics for Kids. Gambit. ISBN 1901983994.
- 3. Wolf, Patrick. The Complete Idiot's Guide to Chess.
- 4. Giddins, Stephen (2006). 50 Essential Chess Lessons.
- 5. Harkness, Kenneth (1970), Official Chess Rulebook, McKay, ISBN 0-679-13028
- 6. Hall, Jesper. Chess Training for Budding Champions.
- 7. Kongsted, Christian (2003). *How to Use Computers to Improve Your Chess*. Gambit Publications.
- 8. Harkness, Kenneth (1956). *The Official Blue Book and Encyclopedia of Chess*. David McKay. OCLC 1578704
- 9. Kosteniuk, Alexandra (2009). *Diary of a Chess Queen*. Mongoose Press. ISBN 978-0-9791482-7-9.
- 10. Cherney, Irving (1976). *Twelve Great Chess Players and Their Best Games*. Dover (1995 ed.). ISBN 978-0486286747 (1995 ed.).
- 11. Kosteniuk, Alexandra (2001). *How I Became a Grandmaster at Age 14*. Moscow. ISBN 5829300435.
- 12. Alexander Kotov (Jun 30, 2003). *Play Like a Grandmaster*.
- 13. Levy, David; Newborn, Monty (1991). *How Computers Play Chess*. Computer Science Press. ISBN 0-7167-8121-2.
- 14. Bobby, Fischer. My 60 Memorable Games
- 15. John Nunn. Learn Chess.
- 16. Euwe, Max; Timman, Jan (2002). Fischer World Champion!. ISBN 978-90-5691-095-2.
- 17. Kidder, Harvey (1960). *Illustrated Chess for Children*. Doubleday. ISBN 0-385-05764-4.

Listening & Speaking

I. Your teacher will read a story about "Health and Strength." Listen to her carefully. When she reads it for the second time, fill in the blanks in the family tree.



Once an intelligent girl has written some words about herself. The words start with letters A-Z.				
Agreeable Becoming Careful Desirable English	Facetious Generous Honest Industrious Jovial	Keen Lively Merry Natty Obedient	Philosophic Quiet Regular Sociable Tasteful	Useful Vivacious Womanish Xantippish Youthful Zealous etc

II. Work in groups. Ask and answer the following questions and complete the table.

	How many players play on each side?	Is it a game or a sport?	Does it need a big playground?	Is it an indoor / outdoor game /sport?	Is it played only in India or all over the world?	What things do we need to play the game \ sport?
Weight-lifting	1	sport	no	indoors	world	gym
Hockey						
Carrom						
Hopscotch						
Tennis						
Chess						
Running						
Volleyball	6	game	no	outdoors	world	ball and net
Badminton						
Javelin throw						
Table-tennis						
Cricket						

Now, look at the table and try to describe any game or sport. While describing, you can give the information in the columns in any order. For example, you can say, "Volleyball is played all over the world. It does not require a big playground. We need a ball, a net, and 12 players - 6 on each side, to play it. It is an outdoor game."

You can also say. "We do not require a big playground to play volleyball. What we need are 6 players on each side. We also need a net, a ball, and a small playground. It is an outdoor game played all over the world. It requires good skill to be good at this game."

You can describe it in many other ways depending upon what you want to focus on. The first description focuses on whether the game is played only in India or all over the world. The second description focuses on the size of the ground required to play the game.

B Reading

Of all the games and sports you know, in which event do players get hurt most? In which event do players argue, scold one another, or sometimes fight? In what way chess is different from such games? Do you consider it a game of war or a game of peace?

Chess

I like to think chess is a courteous game, I play it with family and friends.
I like to think chess is a peaceful game,
Nobody gets hurt when it ends.

I never distract my opponent, I don't want to act like a pest. I hope they behave in the very same way, So both of us play at our best.

I know chess is not really gentle, It's more like a war or a fight. I always shake hands at the start and the end, So we can stay friends day and night,

On the board we're enemies, Off the board we're friends. On the board there's never peace, But that is just pretend.


On the board we're enemies,
Off the board we're friends.
On the board there's never peace,
But off the board I hope for peace that never,
never ends.

I like to think chess is a courteous game, I play it with family and friends. I like to think chess is a peaceful game, Nobody gets hurt when it ends.

- Nathan J. Goldberg









courteous(adj): polite and respectful; well-mannered

distract(v): to take somebody's attention away from what they are trying to do

I. Answer the following questions:

1. How does the poet consider chess: a game of peace or a game of war?

- 2. Which line strongly supports that chess is a peaceful game?
- 3. Why does the author shake hands at the start and at the end?

 Do you think that the writer is special in doing that? Do you find this happens in other games too?
- 4. What happens if you are distracted while playing chess? Do players try to distract their opponents to have the advantage? Is it fair?
- 5. Stanza 4, line 1 says, "On the board we're enemies". Line 3 of the same stanza says, "On the board there's no peace". Then how can it be a peaceful game?
- 6. Stanza 1, line 1 says that chess is a courteous game. Is the author courteous? Support your answer quoting from the poem.
- II. You know that words like 'friends' and 'ends' rhyme with each other. But do you know that complete lines can also rhyme with one another? For example, lines 1 and 3 in stanza 1 rhyme with each other. Both the lines have the same structure. This is called parallelism. Sometimes, they carry the same theme too like these two lines. But they can contrast with each other too. There is such a pair in this poem. Pick it out.
- III. Parallelism is used in prose too. The author uses this technique to reinforce ideas of importance or to make the text more pleasurable to the reader, or both. Pick out the lines that show parallelism. What is its purpose?
- IV. 'Repetition' is another poetic device used by poets to reinforce ideas or to make a poem pleasing to the ears or both. In this poem you will find complete stanzas repeated. What are they? What is the purpose of repetition here?
- V. Try to write a parody replacing 'chess' with 'cricket' or any other game of your choice.



I. How many of your friends play chess? Is there any remarkable player in your school, mandal or district? Write a short profile of that person and display it on your wall magazine.



(You have read an essay on chess. You have also read about some good chess players in India. Here is an interesting passage about one of the greatest women chess players in the world. Read and answer the questions.)

Koneru Humpy

Koneru Humpy is an Indian chess player, and the best woman at the chess board that the nation has ever produced. Among the female chess players of India, she is considered to be on par with Vishwanathan Anand. She holds the World No. 2 rank (Judit Polgar is No.1) among the female chess players.

Early Life and Introduction to the Game of Chess

She was born on the 31st of March, 1987 at Gudivada, Krishna district of Andhra Pradesh. Her father, Koneru Ashok worked as a lecturer in Chemistry. He was a wonderful chess player, who won the South India Open Championship in 1985.



Young Humpy got attracted towards the game at a very young age of just 5 years. Her father soon spotted her extraordinary skills in the game and realized she could become a great player if conditioned properly. Ashok took the bold decision of giving up his job to concentrate fully upon Humpy's chess career.

The Impressive Beginning upon the Chess Board

The little Humpy showed her remarkable prowess as an excellent chess player as soon as she began playing the game. She caught everybody's attention for the first time when she won the Under 8 National Chess Championship in the year 1995.

Remarkable Performance at the International Level


Soon after proving her excellence at the national level, Koneru entered the International Chess Circuit. After taking the world by storm and clinching the World Chess titles in the Under 10, Under 12 and Under 14 age groups, Humpy got an International Master title in the year 1999, at the age of 12 years. Further, she achieved her 3rd Grandmaster norm in the Elekes Memorial Grandmaster Tournament held at Budapest, Hungary. Koneru created a world record by earning the International Grandmaster title at the age of 15 years 1 month and 29 days. She broke Judit Polgar's record to achieve the feat, and became the youngest woman ever to have earned the coveted title. Later, Hou Yifan broke Humpy's record by earning the title at the age of 14 years 6 months in the year 2008. Koneru Humpy has been the First Indian Woman to have received an International Grandmaster title in the game of chess.

Performance at the World Chess Championship

In the year 2001 she won the World Junior Chess Championship. She lost in the Second Round of the Women's World Chess Championship 2006. Her performance in 2008 was better. She reached the Semi Final Round, where she lost to Hou Yifan of China. Humpy participated in the FIDE Women's Grand Prix 2009–2011 and finished in overall second position, in turn qualifying as challenger for Women's World Chess Championship 2011.

Pride of the Nation

At Doha Asian Games 2006, Koneru Humpy made the nation proud by bagging two Gold Medals in the Individual as well as Team Event of Chess. She also won the International Open Chess



Tournament 2007 held at Kaupthing, Luxembourg. In October 2007, Humpy scored the FIDE rating of 2606 points, just behind the World No. 1 female chess player, Judit Polgar. Humpy has broken the world record set by Susan Polgar who had a rating of 2577 points while she was at the World No. 2 spot. Humpy has also been the second woman ever in the history of chess who has crossed the 2600 points mark. Judit Polgar has done it for the first time.

Awards & Honours

For showing extraordinary talent as a chess player and making the nation proud several times at the international level, Koneru Humpy has been honoured with a number of awards and recognitions. To commend her exceptional skills and achievements, the Government of India bestowed upon her the coveted *Arjuna Award* in the year 2003. Further, in the year 2007 she was awarded with the prestigious *Padma Shri* Award. Humpy was also conferred upon the *Raja-Lakshmi Award* in the year 2008 by Raja-Lakshmi Foundation of Chennai.

I. Answer the following questions:

- 1. What was Humpy's first remarkable achievement?
- 2. At present, who do you think is the youngest woman grandmaster? Why?
- 3. Was Humpy's father right in giving up his job for Humpy? What would you have done if you were her father? Support your answer.
- 4. What qualities helped Humpy to reach the top in chess? Do they help you in any way? Share your ideas in groups.

Self Assessment

How well have I understood this unit?

Read and tick (\checkmark) in the appropriate box.



Indicators	Yes	Somewhat	No
I was able to talk on, "My favourite game" (Face sheet)			
I read and understood the text:			
A. V.V.S. Laxman			
B. Chess (poem)			
C. Koneru Humpy			
I was able to classify the sports and games and name the sports items given under 'Vocabulary'.			
I was able to understand the usage of 'adjectives, order of adjectives and forms of the verbs' given under 'Grammar'.			
I was able to write a profile, a letter and a message given under 'Writing'.			
I was able to do the activity given under Study Skills.			
I listened to and understood the story "The Olympic Champion and the Ducks" and did the exercises given under 'Listening and Speaking'.			
I was able to complete the 'Project Work' and present it to the class.			

Fun With Language

CHESS

Challenges brains

 \boldsymbol{H} elps them get smarter

Excites, explores

Simulates war

Strengthens wits

Have you noticed? The first letters of these words/phrases make the word 'chess'. This kind of text or a poem, in which the first letters of each line spell a word or phrase, is called an acrostic. Try to write an acrostic for your favourite game or sport.

Unit 8

Snakes in India



Garden Snake

I saw a snake and ran away....

Some snakes are dangerous, they say;
But mother says, that kind is good,
And eats up insects for his food.
So when he wiggles in the grass
I'll stand aside and watch his pass
And tell myself, "There is no mistake,
It's just a harmless garden snake."



- 1. Where do you normally find snakes?
- 2. Name the snakes that you know.
- 3. In what way(s) are snakes useful?

Oral Discourse: Talk on - Talk about your reaction when you see a snake.



Snakes in India

What are the most dangerous animals on the Indian subcontinent? They are not lions, tigers or wolves but poisonous snakes. They attack far more frequently than most people suspect. Over 20,000 humans are bitten by venomous snakes in India each year. Unfortunately, the death-rate from snake bites is high, largely because of widespread ignorance about snakes and snakebite prevention. Also, proper medical treatment is often delayed or unobtainable. According to an estimate made by the World Health Organization, about 15,000 deaths from snakebites occur annually in India—nearly half the world total of such deaths. Even for those who survive, it is a dreadful experience, usually resulting in days or weeks of agony.

Take what happened to Tengal Kamal on a rainy evening in August 1981. Kamal, a 25-year-old farmer living near Goregaon, a suburb of Mumbai, was working barefoot in his fields when he suddenly felt a sharp sting on his right foot.

Kamal examined his foot and saw two tiny marks near the ankle. Convinced it was a snake-bite, he hastily tied a rope just above his knee, and called out to a relative working

nearby, who immediately took him by taxi to a local doctor's dispensary. Unfortunately, the doctor was not a fully qualified allopathic practitioner and did not know about antivenin serum (anti-snake venom) or how to administer it. He gave Kamal a pain- killing injection and antibiotic tablets. He told him to rest at home until the pain subsides.

But during the next few hours, Kamal felt increasingly giddy and vomited continually. His right foot and lower leg swelled alarmingly and the pain was unbearable. Kamal's relatives rushed him to a large public hospital in central Mumbai.

By then it was more than five hours since Kamal had been bitten and blood had



begun to ooze from the snake-bite marks. His gums were also bleeding and a soft thin tube put through Kamal's nose into his stomach revealed a large amount of blood. Fearing that it might already be too late, the doctor gave Kamal an injection of antivenin, and began an emergency blood transfusion.

Over the next three days, Kamal was given 15 such transfusions as well as a repeat shot of antivenin. It was only after the fifth day that he was declared out of danger. After about a fortnight he was finally discharged from hospital.

Only about 50 of the more than 200 species of snakes in India are venomous. Of these, only four—Russell's viper, saw-scaled viper, Indian cobra and common krait—are really dangerous. They are found across the country, from desert to fertile plains. While all the four are most common in rural India, Indian cobras and common kraits can be found in and around any human dwelling, posing danger even in the suburbs of major cities like Mumbai, Kolkata, and New Delhi.



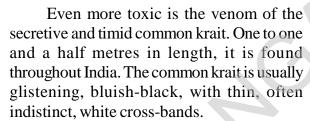
Of the death-dealing quartet, the Russell's viper is found from the paddy fields and river valleys of north India to the densely forested hills of Tamil Nadu, Kerala, and Karnataka in the south. Tan or brownish, thick-bodied, and reaching a length of one metre, it has long, movable fangs that inject a large amount of venom, making it even more dangerous than the Indian cobra.



The Indian cobra, a relative of some killer snakes of Asia, Africa and Australia, is readily recognized by the 'spectacle' (picture on the right) and 'monocle' (picture on the left) marks on its back. However, the black cobra has no distinguishing marks.

About one and a half to two metres long, the cobra spends much of its time underground or beneath dead logs or stones, feeding mainly on frogs and rats. The cobra's bite is shallow and delivers a smaller dose of venom. But the venom is three times as toxic as







Spectacle Cobra





Indian Cobra

Contrary to what many people believe, most snakes are timid, nocturnal creatures, feeding mostly on rats, mice, frogs, toads, lizards or birds. They attack humans only when actually stepped upon, or provoked in some way. Precautions, such as wearing shoes and long trousers when walking through high grass and undergrowth, will lessen the risk of being bitten, for most snake-bites in India occur as people walk barefoot. Carry a lantern or a torch when you venture out at night.

Beat the ground ahead with a long stick as you walk—snakes will perceive the vibrations and slither away. The snakes move around as long as they have rats to feed on. Hence, keep your home and its surroundings rat-free. One should be alert during the monsoon season when snakes are most active.



ignorance (n): lack of knowledge or information about something

convinced (v): completely sure about

giddy (adj): feeling that everything is moving and that you are going to fall

unbearable (adj): too painful, annoyingly unpleasant

reasonable (adj): acceptable

toxic (adj): containing poison, poisonous nocturnal (adj): active only during the night

How well did I read?

Fill in the boxes using yes/ somewhat/ no.			
I enjoyed reading the passage.			
I got the idea of the passage on my own.			
I got the idea with the help of my friends in the group.			
The teacher helped me to understand the passage.			
I used the glossary given at the end of the passage.			

I. Answer the following questions:

- 1. Why do many people die of snakebite?
- 2. If 100 people died in a year in India, how many people might have died in the rest of the world?
- 3. What opinion do you form about the first doctor who treated Kamal?
- 4. What does a Russell's Viper do when provoked?
- 5. What is the death-dealing quartet?
- 6. What are the poisonous and non-poisonous snakes?
- 7. What is the writer's opinion about snakes?
- 8. What are people's misconceptions about snakes?
- 9. What precautions should we take if we want to lessen the risk of a snakebite?
- 10. If you had been in Kamal's position, what would you have done?
- 11. Why do you think some people worship cobras even though they are poisonous and very harmful?



I. Fill in the blanks with words given below:

cor	vinced,	repeat,	occur,	contrary,	venture	
Sometim	nes cyclone	s		in the	ocean	to our
opinion fisher	men are ne	ver		that it is dan	gerous to	
into the ocean	during the	cyclones.	They		the same mist	take and lose
their precious	lives.					

II. Look at the following words from the text: 1. precaution 2. dangerous

The word 'precaution' consists of two parts – 'pre-' and 'caution' (prefix+root). The word 'dangerous' consists of two parts 'danger' and '-ous' (root+suffix).

Add appropriate prefixes / suffixes to the following roots to make new words. The first one is done for you.

Prefix	Root	New Word
dis-	courage	discourage
	active	
	legal	
	able	
	believe	

Root	Suffix	New Word
king	-dom	kingdom
rich		
brave		
fame		
boy		

Fill in the blanks in the following sentences with suitable forms (after adding a prefix/suffix) of the words in brackets.

1.	He was acting in a very	way. (child)	
2.	This word is very difficult to spell, and even	worse, its	(pronounce)
3.	You shouldn't have done that! It was very_		of you. (think)
4.	He didn't pass his exam. He was	in the second att	empt. (succeed)
5.	Some of the Indian cities are dreadfully		. (crowd)
6.	The team won the	(champion)	
7.	There is a very high	_ that they will be late	e. (likely)
8.	I couldn't find any	in his theory. (weak)	
9.	There was a three-hour	because of the s	trike. (stop)
10.	You need aof motivation	on, organization and 1	revision to learn



I. Read the following sentences.

- 1. The snakes move around <u>as long as</u> they have rats to feed on.
- 2. He told him to rest at home <u>until</u> the pain subsides
- 'Until' refers to a point of time or an event.
- 'As long as' refers to a period of time (duration) over which an activity lasts.

Fill in the blanks with 'until' or 'as long as'.

- 1. Kamal went on playing foot ballthere was light.
- 2. We went on watching TV10 p.m.
- 3. The cricket match continued the rain stopped it.
- 4. You should go on taking this medicineyou have the pain.
- 5. Do not waitluck knocks at your door. If you start work, you will be lucky.

II. Look at the following sentences from the text.

1. Kamal examined his foot.

1 2

2. <u>It</u> <u>was a snake-bite.</u>

1

Normally all sentences have a subject and a predicate. In the above sentences, the first part is called the subject and the second part is called the predicate. The subject is usually a noun or a pronoun. The predicate gives information about the subject. You will notice that some sentences do not have subjects as in 'Shut the door.' Here, the subject is 'you.'

Now observe some more examples:

- 1. Nagamani came.
 - 1 2
- 2. She taught a wonderful lesson.
 - 1
- 3. <u>A number of students</u> <u>liked it</u>.

The subjects in these sentences are a noun, a pronoun, and a noun phrase respectively. So the subject of a sentence can be a noun, a pronoun, or a noun phrase.

2

The predicate in the first sentence consists of a single word, which is a verb. In sentences 2 and 3, the predicate consists of more than one word but it has essentially a verb. So, the predicate can consist of one or more words but it must contain a verb.

Now read the following sentences and pick out the subject and the predicate in each sentence. The first one is done for you.

- (1) Poisonous snakes are very dangerous.
- (2) The cobra is a poisonous snake.
- (3) Many people die of snake bite.
- (4) Some snakes are timid and harmless.
- (5) Doctors can save snake bite victims.
- (6) We should be cautious of poisonous snakes.

Sentence	Subject	Predicate
No.		
1	Poisonous snakes	are very dangerous
2		
3		
4		
5		
6		

III. Editing - Read the following passage. Every numbered sentence has an error. Identify and edit it.

(1)Mr.Narayan Rao slowly bent and sit in his armed chair. (2)He leaned back removing his spectacle. (3)He said, "Koushik, can you bring down my old box from the upper shelf in me bedroom?" The boy mounted a chair as quick as a lizard and brought the box down. (4)"What do it contain?" he murmured and tried to open it. (5) His sister snatched it on his hands and ran away.



I. Prepare a poster giving a list of Dos and Don'ts when a snake bites. Here are two Dos and two Don'ts:

Dos

- Keep the person calm.
- Keep the affected area below the heart level.

Don'ts

- Do not wait to see if the bite causes any problems; treat it straight away.
- Do not cut, wash, or suck the bite.

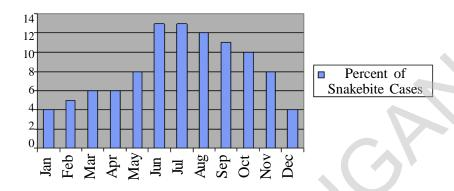
How well did I prepare the poster?

Fill in the boxes using yes/ somewhat/ no.				
I used apt words.				
I used a good lay out.				
I was able to convey the message through my poster.				
I used proper punctuation marks.				



Study the bar-chart given below.

Month-wise distribution of 1379 snakebite incidences during the period 1999-2003.



Source: Department of Biochemistry, University College of Science, Osmania University, Hyderabad.

I. Answer the following questions:


- 1. What is this bar-chart about?
- 2. Which months recorded the highest number of snakebite cases?
- 3. The lowest percent of snakebite cases occurred in _____.
- 4. In which months did 8 per cent of snake bites occur?
- 5. What is the average percentage of snake bites in T.S. per month?
- 6. What other inferences can you draw from this chart?

Listening & Speaking

Your teacher will read the story 'The Farmer and the Cobra' Listen to your teacher and answer the questions given below.

I. Say whether the following statements are true or false.

The farmer returned home in the afternoon.
 The owner of the tree wanted to have the tree to construct a house.
 The farmer did not like the tree to be cut down.
 The farmer died when the tree was cut down.
 The cobra died in front of its hole.

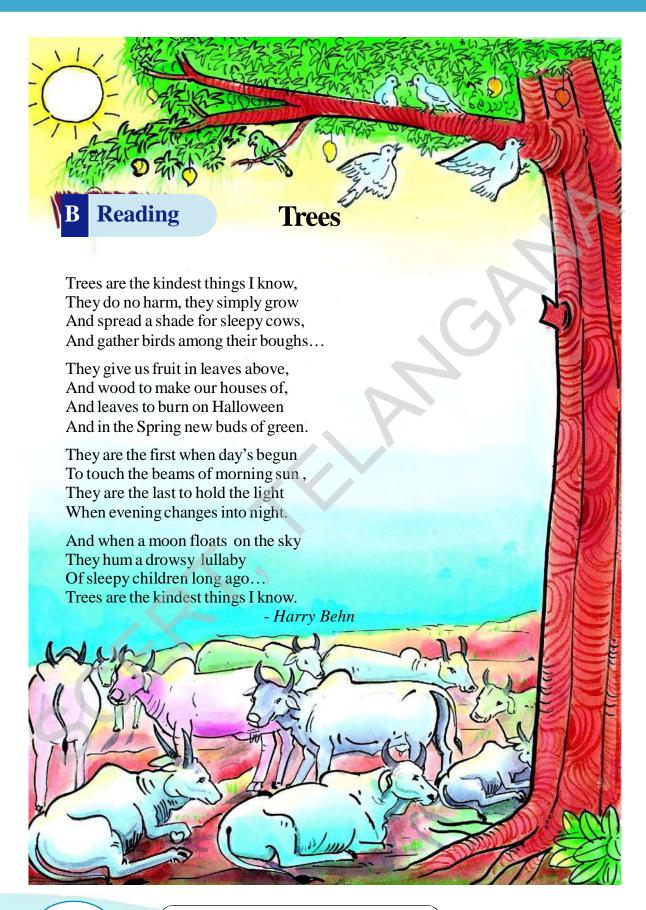


II. Listen to the story and answer the following questions:

- 1. Why did the people leave the farmer to himself?
- 2. Did the farmer talk to the cobra? Why did he refer to the cobra as a friend?
- 3. What kind of a man was the farmer? Support your answer.

III. Work in groups and discuss the following

- 1. If you were the farmer, would you feel sorry for the cobra?
- 2. Would you like to make friends with a cobra as the farmer did? Why?
- 3. Do you think the farmer is really a peculiar person? Do you find any person of this kind in your locality? Share your ideas with your friends.
- IV. Imagine that you are a reporter of a local television channel. You want to cover the celebrations of "Nagula Chavithi" in your area. One of you can act as a TV reporter and some of you can act as devotees.





boughs (n): branches (literary use)

Halloween (n): the night of 31 October when children dress in special clothes and

people try to frighten each other

beams (n): rays drowsy (adj): sleepy

lullaby (n): a song we sing to help a child fall asleep

I. Answer the following questions:

- 1. Who is 'I' in this poem?
- 2. What do trees give us?
- 3. What is the tree compared to in this poem?
- 4. What is the poet's attitude towards trees? Pick out lines or words that describe his attitude.
- 5. Do you like trees? Give reasons for your views.
- 6. What is the most touching stanza in the poem? Why do you think so?

II. Try to write a parallel poem about an animal you like. You may follow the structure of the above poem and start like this:

Cows are the useful animals I know They give us milk and dung, you know.

.....



Collect the pictures of poisonous, and non-poisonous snakes. Collect related news items from newspapers and paste them on a chart. Make a presentation in the class. Later, display it on the wall magazine.

Share this joke

A man walks into a shop and sees a cute little dog. He asks the shopkeeper, "Does your dog bite?" The shopkeeper says, "No, my dog does not bite."

The man tries to play with the dog and the dog bites him.

"Abbaa!" He says, "I thought you said your dog does not bite!"

The shopkeeper replies, "That is not my dog!"



A Letter from Mother Earth

Dear children,

All of you are bright children. You know me well. For centuries, poets and great thinkers have written in praise of me. They call me Mother Earth with love and affection. That is because, for hundreds of years, I have taken good care of people, just as mother takes care of her children.

Do you know how old I am? I am 4.6 billion years old, much older than your father, your grandfather and any of your great grandfathers.

I give you food to eat, like rice, wheat, and fruits. You also wear clothes made of cotton and live in houses made of leaves, wood, and bricks; all of which come from me. Long ago, humans used to worship me as a goddess and they used to care for me. But now they have big axes to cut my trees down; and cars and buses to pollute my air with smoke and fumes.

They don't respect me any more.

Your teacher must have told you how my forests and mountains help to make rain and keep life on earth going. But nowadays, even my mountains and forests are being destroyed. You humans are yourselves destroying my bountiful forests and making my lands barren. Don't you under-



stand that I need them to give you enough rain? Without rain, you will not have any food to survive.

I am very sad about what is being done to me. That is why I am talking to you. You will all grow up and become good citizens and I want you to take care of me. Plant more trees in your houses, in your schools, and in your towns and villages.

Think now, after all you have just one Mother Earth.

I trust you will take care of me well.

Yours lovingly, Mother Earth



affection (n): a feeling of liking and caring about someone or something.

billion (n): 1,000,000,000

pollute (v): to make air, water or land too dirty and dangerous for people to use

in a safe way

destroy (v): to damage so severely that it no longer exists

bountiful (adj): available in large quantities

barren (adj): barren land is dry and plants cannot grow there

survive (v): to stay alive

I. Answer the following questions:

1. What is the change in the attitude of the human beings towards Mother Earth?

2. How do forests and mountains help to make rain and keep life on earth moving?

3. Do you love her as much as you love your mother? If so, what are you doing to save her?

4. Write a reply to her expressing your concern and display it on the wall magazine.

5. What is the most touching thing that you find in this letter?

Self Assessment

How well have I understood this unit?

Read and tick (\checkmark) in the appropriate box.



Indicators	Yes	Somewhat	No
I was able to talk about my feelings on seeing a snake (Face sheet)			
I read and understood the text:			
A. Snakes in India			
B. Trees (poem)			
C. A Letter from Mother Earth			
I was able to do the exercises on prefixes and suffixes given under 'Vocabulary'.			
I was able to understand the usage of 'until', 'as long as', 'subject and predicate' and did the exercises given under 'Grammar'.			
I was able to prepare a poster given under 'Writing'.			
I was able to do the activity given under Study Skills.			
I listened to and understood the story "The Farmer and the Cobra" and did the exercises given under 'Listening and Speaking'.			
I was able to complete the 'Project Work' and present it to the class.			

Appendix - I Texts for Listening

Unit-1

Conversation

Sulochana : Hi! Madhavi, welcome to city. How are you?

Madhavi : I am fine. Thank you. How about you?

Sulochana : Pretty well. Why are you waiting outside? Come in. When did you

return from your village?

Madhavi : Just this morning.
Sulochana : How was Pongal?

Madhavi : It was great fun. I really enjoyed every moment in the village.

I wish I could spend some more time there.

Sulochana : Oh! Did the village life impress you that much?

Madhavi : Yes, it was wonderful.

Sulochana : What fascinated you so much there?

Madhavi : Well! It was pollution free. Fresh air, fresh water, clear sky... and

what not. Everything there.

Sulochana : Was there anything else?

Madhavi : Yes, I liked green fields, strange birds, sheep, cows, bulls etc.,

Sulochana : Oh! That's interesting. Why don't you take me with you the next

time you go to your village?

Madhavi : Done.

Unit -2

The Inventor of Inventors

'Genius is one percent inspiration and ninety-nine percent perspiration.'

- Thomas Alva Edison

Thomas Alva Edison, the greatest inventor of all times, is the most suitable example of his own saying. This great, outstanding US inventor had the credit of making 1001 inventions. Can you imagine a world without electric light, recorded music, cinema etc., which are the contributions of this great genius?

Edison was born on February 11, 1847 at Milan, Ohio. His father was in-charge of a light house at Lake Huron. Although he could not continue his studies in his school, he was very inquisitive from his boyhood to learn by understanding. When he was only ten years old, he set up a laboratory in the basement of his father's work place. He loved to mix liquids and powders to observe the reactions.

At the age of 12, he began selling newspapers and candy in trains. As a very keen observer, he learnt some preliminary techniques of telegraphy from the station master, which led him later to work as a roving telegrapher. During his stint as a supervisor in a Telegraph company, he created a stock printer. With the money received from it, he set up a laboratory for carrying out his experiments and research work. In subsequent years he invented phonograph — the machine for recording and reproducing sound. Edison thus made man's voice immortal. In 1878, he demonstrated the light bulb — a carbon filament electric bulb.

While experimenting on electric lamp, he discovered an important scientific principle known as 'Edison Effect'. This discovery led to the invention of electron valves and the modern electronics industry rests on this principle. In 1882, he set up a power generating station which supplied power to a few residents of New York City. Later, he developed the kinetograph which was the first step towards motion picture camera. Cinema houses are here today because of the inventive genius of Edison. His other inventions include the spheres of X-rays, telephone and other electronic items. His inventions made him one of the richest men in America.

This great genius passed away on 18 October, 1931.

Unit - 3

Nepal and the Himalayas

Nepal lies between India and Tibet, among the Himalayan mountains. It is a country of mountains and valleys. The tallest mountain in the world, the Mount Everest, is in Nepal. And there are several other mountains nearly as high as the Mount Everest. When mountaineers try to climb Mount Everest, they take the help of the Sherpas, who live in these mountains, to carry heavy loads and to act as guides.

A long time ago, the Sherpas crossed over the mountains from Tibet and made their homes along the slopes of the Himalayas in Nepal. So, they are rather like the people of Tibet to look at. Here, life is hard, and the entire family, including the children, have to work to get enough to eat.

The Sherpas grow potatoes, barley, garlic, and other vegetables. They also graze their yaks on the higher mountain slopes in the summer and on the lower slopes in the winter. The Sherpas use them for almost everything they need. They ride them, plough with them, and use them to carry their goods. The hairy wool of these animals is made into cloth and their skins into leather boots and tents. The yaks also provide milk, fat and meat. Their dung is dried and used as a fuel instead of wood or coal.

There are hardly any roads in the Himalayas, and everything has to be carried either on animals like yaks and donkeys or on human backs. Even children learn to carry heavy loads in large baskets which are tied to them. The baskets are big enough to carry a person.

The highest mountain tops of the Himalayas are cold, cheerless and covered with snow, but lower down one can find flowers in the spring and summer, and fir trees too. There are colourful butterflies, kites and eagles in the skies, and black and red Himalayan bears hiding in the rocks.

Though the Sherpas lead a tough life in their beautiful country, these small, dark-haired people are always cheerful, and like most Buddhist people, they are friendly and kind.

Unit - 4

The Miser

Once there was a very rich man. He was a miser. He ate cheap food and spent very little money. He lent money to small shopkeepers at a high rate of interest. In this way, he earned a lot of money.

Every morning he went out to see the shopkeepers and came home at midday. The miser had a watchman to look after his house. The watchman lived in a hut near the gate. He liked fish, and his wife cooked it for him every day. The watchman told his wife, "Cook the fish before midday. Our master will be out then. He doesn't eat meat or fish, and he will not like the smell of fish."

One day the master came home early. He walked past the watchman's hut and caught the smell of fish. It was a nice smell and he liked it very much.

That afternoon, he called the watchman and asked him, "What were you cooking today?"

The watchman said quickly, "I won't do it again, sir. Please forgive me."

The miser said, "Don't be afraid. I am not angry. What was your wife cooking? Please tell me."

The watchman said, "We were cooking fish."

The miser said, "Please cook it every day. I like the smell very much."

The watchman and his wife thought, "Our master is mad." But they cooked fish every day.

After a month, one evening, the watchman and his wife came to see their master.

"Sir, you like the smell of fish," the watchman said to his master, "so we cook it every day. But fish is not cheap. It is very expensive. It costs us a lot of money. I earn only thirty rupees a month. You ordered us to cook fish even though we cannot afford it. So please give us money for the fish."

The miser thought for a while. Then he said, "Oh, all right. Wait here." He went into his room and shut the door behind him. He took out some silver coins from a bag. He

dropped them one by one on the floor. The watchman and his wife heard the tinkle of the coins and were very happy. They said, "He is going to give us all that money!"

After some time their master came out and sat down on a chair. He then asked the watchman and his wife, "Did you hear the tinkling of the coins?"

"Yes, sir, we did," said the watchman.

"Did you enjoy it?" asked the miser.

"Yes, sir," said the watchman and his wife.

The miser then said, "All right. I enjoyed the smell of your fish and you enjoyed the sound of my coins. I didn't ask for your fish, so don't ask me for my money. Now go away."

Unit – **5**

Gulliver in Lilliput

Gulliver was a doctor on a ship. He was an Englishman. There was a bad storm and the ship hit a rock and broke into two pieces. It was night time. However, Gulliver swam forward and at last reached an island called Lilliput. The people were called Lilliputians. Gulliver was too tired. He could not open his eyes. He soon went to sleep. Next morning when he woke up he could not move. He was held down by some ropes. His long hair was also pinned to the ground. Then something climbed on to his leg and came up to his chin. It was a little man about fifteen centimetres high. He carried a bow and an arrow in his hand.

Then forty more little people climbed onto Gulliver's body. He was very surprised and gave a loud shout. Immediately all the little men ran away. But they came back soon.

At first the ropes were too strong for him to break. But somehow, after a long struggle Gulliver broke some of them. He could move one of his arms. When they saw this, the little people shouted and shot their little arrows into him. But the arrows did not hurt Gulliver very much. They were like little pins.

Gulliver lay still. He did not move. After some time the little people stopped shooting arrows at him. Gulliver asked for some food. Over a hundred people brought baskets full of meat and loaves of bread. Gulliver ate them and fell asleep.

The little men took Gulliver to their king. The king liked Gulliver very much. He told his officers to take Gulliver to the biggest building in the land. No house was big enough for Gulliver to live in, but he was able to creep inside the building and lie down. The beds were too small for Gulliver, so they took hundreds of beds and joined them together!

Gulliver lived among the little people for some time. He wanted to go home. Fortunately, one day Gulliver found a boat floating near the seashore. He sailed out to sea in that boat. Later a big ship found him and took him back to England.

Unit – 6

Carried Away by an Eagle

We often speak in fun about a bird carrying away a child. A mother might say to her little one, "Don't be naughty, or a crow will carry you away." But do such things really happen?

The following story however, is from real life. The place was a farmhouse near Trondheim in Norway. It was June 1932. A four-year-old child, Svenhild Hansen, was playing in the yard in front of the farmhouse. Suddenly a large eagle came down. It caught hold of the child in its claws and flew up. Luckily, only the child's dress was held in his claws, so the child was not hurt.

The big bird carried the child for more than a kilometre. It was flying towards its nest. Eagles build their nests on high rocks. This one's nest was on the side of a mountain. Growing tired, the bird put the child down on a flat rock. This rock was eight hundred feet high on the side of the mountain. The bird's nest was just fifty feet away.

But by this time, the child's mother and father, and a large party of men had set out to look for the child. They noticed the eagle flying round and round over a rock in the mountain. They thought that the child might be there, and climbed quickly to the place. But they did not have much hope that they would find her alive.

When they finally reached there, the little Svenhild was fast asleep. She was not even hurt except for a few scratches.

People say that usually, an eagle kills the animal it catches, before taking it to its nest. Why didn't the eagle kill the child? We do not know. We can only say that the child was very, very lucky.

Svenhild is now a grown-up woman. She is married. But she still keeps the torn dress she wore during this amazing adventure.

Unit – **7**

Health and Strength

Hello children! My name is Health and my husband's name is Strength. The world is our home. We have two daughters. Their names are Games and Sports. They are twins. They look alike. People often mistake Games for Sports and Sports for Games. But if you observe carefully, you will know who is who.

Sports has grace and dignity in every movement and she likes a lot of physical activity. She is not proud, but she doesn't like the company of others much. Therefore, you hardly find anybody with her except on festive occasions.

Games, unlike her sister, likes the company of others. You will find at least 2 or 3; and sometimes, as many as 11 people with her. They talk to each other, encourage one another, and enjoy themselves by taking sides and playing against each other. One day, Games told me that she wanted to marry Pleasure, who loved her so much. I remember his name. He is the son of my close relative Entertainment. I performed

their marriage in a big stadium. Soon, they had a lot of children (some of them are twins). She gave her wonderful names. I'll just tell you the names as they come to my mind. OK.? Here you are. Volleyball, Football, Cricket, Carrom, Kabaddi, Hockey, Table-tennis, ooooom Ah! Yes, Chess. That's it for now.

OK. Now, let me tell you about my second daughter. One day, as I was taking my evening walk, I found her with a young and energetic boy called Confidence. He is the son of my distant relative from my husband's side. "They will make a good couple," I thought. Soon they were married in a very big place called Olympiad. They too had children. In fact as many as Games had. Confidence, my son-in-law, is very much interested in giving children fancy names. I can never tell you all the names unless you give me enough time. For now, I'll give you a few. Right! Here you are. Where can I start?.oooooom. Let me start with my dynamic girl Running. Yes, then you have High Jump, Long Jump, Hurdles, Discus Throw, Swimming, Javelin Throw. ..Ah! My memory fails me. OK children. Though I cannot give you the names of all my grandchildren, I can show you some pictures of them. I'm sure you will recognize them since they have become popular all over the world. O.K. That's it for now. Bye!

Unit – 8

The Farmer and the Cobra

At the far end of the village lived a poor farmer. He lived in a small hut, in the middle of a small piece of land. Years before, when he had come to live in the village, people had tried to be friendly. But the farmer was a strange man. He did not talk much to the people. Soon they went about doing their own work and left him to himself.

Near the farmer's hut was an old tree. The tree had a hole, and in the hole lived a cobra. When the days were hot, the cobra would come out of its hole and coil itself up in the shade of the tree. The farmer sat on the ground nearby until the sun had set and he would then return to his house.

One day, the man who owned the place came to the farmer and said to him, "I must have firewood for my home. I want you to cut down the tree. Tomorrow I will ask a man to come and help you with the cutting." And then the land owner left. The farmer watched him as he disappeared down the road.

The farmer stood there thinking. His tree was to go - his tree which gave him shade and comfort! And the cobra? Yes, what about the cobra? If the tree were cut down, he would lose more than shade. He would lose the cobra too, his friend of the summer days.

The farmer sat on the ground in the cool shade of the tree to think. Near the opening of the hole, the cobra lay coiled and the two remained in complete stillness. The sun set, but the man did not return to his house. The cobra sank into its coils as if it understood the great trouble of its friend. The next day, a man came to the farmer's hut. "I've been sent by the land owner to help you cut down the tree, he said." "Well," the farmer said sadly, "if it must be so, let's begin."

They walked from the hut towards the tree, the farmer stopped suddenly and his heart sank. In front of its hole lay the cobra, cold and dead.

Appendix II

About the Textbook and Assessment Procedures

'Our World through English' Class VII has been prepared in accordance with the syllabus for a ten-year course in English as a second language.

Teachers should act as facilitators and encourage children to do individual and group work, in order to make them as autonomous users of the language. Interactive approach should be followed while transacting the language activities in each unit.

The Goals

After the completion of the course, the students are expected

- to attain the basic proficiency, such as is acquired in natural language learning i.e., the spontaneous and appropriate use of language for at least everyday use,
- to develop his/her linguistic competence for abstract thought and knowledge acquisition and,
- to construct discourses (oral and written) such as narratives, descriptions, essays, conversations, diary, plays, script writing, profile writing, dramas, posters, slogans, letters, etc.

Learning Outcomes / Academic Standards

At the end of the academic year the children are expected to achieve certain academic standards. The everyday classroom transaction should focus on the following areas.

- 1. Listening and Speaking
- 2. Reading Comprehension
- 3. Vocabulary
- 4. Grammar
- 5. Conventions of Writing
- 6. Creative Expression (Oral and Written Discourses)

In order to achieve the above learning outcomes, the new textbooks have eight units with different themes and genres.

Features of the Textbook

The following are the features of the Textbook:

- Units are thematically organized with passages meant for listening and reading. Activities focus on reading comprehension, vocabulary, grammar and study skills.
- Measures have been taken to help learners get the rules familiarised with different genres such as narratives, essays, biographical sketches, plays, poems, etc. and construct them in oral as well as written forms.

- Though the components in a unit have been organised as listening, speaking (oral activity), reading and writing, an integrated treatment of these skills has been worked out.
- Vocabulary and grammar exercises have been contextually designed.
- A few questions and activities, given under comprehension, do not target any fixed responses; instead, they demand the learners to use language authentically both orally and in writing. These comprehension questions and the language activities are merely stepping stones for the learners to gain proficiency in the language and as such are not goals by themselves.

Components of a Unit

Face Sheet / Trigger: Each unit starts with a picture / quotation / poem followed by some interactive questions. This is to warm-up the students and to generate genuine interest towards the theme and the reading texts in the unit. The teacher can put more number of questions that demand divergent responses from children in order to encourage them to interact more effectively.

Reading Texts: Every unit consists of three reading texts (Reading A, B and C). The reading texts include different genres such as stories, narratives, biographical sketches, short plays, speeches, monologues, letters, interviews and essays related to the theme of the unit. All texts are followed by glossary, and a few comprehension questions. You will find the questions that help students think critically, reflect on what they have read, and interpret the text in their own words. Teachers should follow the suggested transaction process in the classroom.

Language Activities

Vocabulary: This section contains some vocabulary tasks/activities/exercises. You will find matching questions, finding synonyms / antonyms, phrasal verbs, multiple shades of meanings, collocations, homonyms, homophones, homographs, idioms, wordformation activities, etc.

Grammar: This section contains some grammar tasks/activities/exercises. You will find tasks that make the students explore the language. You will also find activities that help students identify grammatical errors and edit them.

Writing: This section contains some written discourses that help students write conversations, descriptions, narratives / stories, messages, e-mails, SMSes, diary entries, letters, paragraph, an essays, biographical sketches, songs / poems and some other discourses. You will also find some tasks that need group discussion, collation of information from various sources, and then writing a piece collaboratively.

Study Skills: This section contains some tasks/activities/exercises to improve study skills. You will find some verbal and nonverbal activities like pie charts, bar diagrams, tables, advertisements, dictionary entries, route maps, etc. These activities help children interprete, analyze and transfer the data, and use the language appropriately.

Listening: This section contains a listening text (given in Appendix-I) and a few tasks/ activities/exercises to improve speaking and listening competencies. You will find some listening comprehension questions, and questions that call for the students' reflection on what they have listened to.

Oral Activity: This section contains some oral discourses to improve speaking competencies. In this section you will find some oral activities that encourage the children to participate in the conversations, discussions, debates, compering, presenting reports, speeches, etc.

Project: This section contains one or two projects related to the theme of the unit. They require students to find resources, to work out the task i.e. collection, analysis and interpretation of data, to prepare a report and to present their findings before the class.

Self -Assessment Checklist: The checklist given at the end of each unit helps the learner to assess his / her own learning. The self-assessment tools reflect all the sections in a unit. This check list also helps the teacher to assess the learning levels of children.

The Assessment

Language learning is a continuous process. Assessment is not an activity distinct from learning. Since learning is facilitated through group discussions, pair discussions and individually, assessment also operates at the individual level, in peers and in groups. This will help the learners to compare their strengths and weaknesses and make modifications in their learning. We propose Continuous and Comprehensive Assessment at all levels of language learning.

CCE is an attempt to shift from rote-learning to constructing knowledge and applying it as and when required. CCE is an ongoing process and is an integral part of the lesson. At every point of classroom transaction, we will have to assess what the child has learnt for which the same activities that are used for teaching / learning are used. The questions in the examination paper shall not simply be based on information given in the textbooks but shall create slots for the learner to use language in a meaningful way applying what she has learnt. So 'mugging up' by the student will not be of any use to him or her.

Types of Assessment

There are two types of assessment

- 1. Formative Assessment
- 2. Summative Assessment

Guidelines for Formative Assessment

Formative assessment is done based on four tools that cover all the language competencies (Academic Standards). These are:

- 1. Read and Reflect
- 2. Written Works
- 3. Project Work
- 4. Slip Test

Teacher has to assess the performance of the learners for each term. 20 marks allotted for Formative test in which 5 marks are allotted for each tool. This is not a single day activity; it is a cumulative account of what has happened in day- to-day class room transaction.

Criteria for awarding marks under each tool:

Read and Reflect: The child has to read one reading text (other than text book) such as story, news report, article etc. Children have to read, comprehend and express their opinion in oral and written. The oral and written reflections are the evidences for awarding marks.

Written Works: This is with regard to: 1. Exercises given in the text book, 2. Discourses assigned to individuals during classroom transaction. 3. Answers to a few extrapolating questions.

The facilitator has to go through the written works and award marks based on the children's performance in view of the presentation of their own thoughts with well formed sentences.

The child has to maintain 2 note books. The first one is meant for read and reflect, project work and slip test. The second one is exclusively for written works.

Projects: The oral and written performance of children which cover all the academic standards / learning outcomes should be considered while awarding marks in various stages i.e. planning, execution, analysis and interpretation of data, report writing and presentation with feedback.

Slip Test: This test should be conducted without giving any prior notice to children. This test should cover the targeted discourses (by taking two / three targeted discourses in each formative assessment). This practice will help children in attempting the written discourses in Summative Tests successfully. The teacher may conduct the slip test for 20 marks so as to cover more number of questions. Finally it has to be reduced to 5 marks.

Teacher's unit cum period plan should reflect children's oral performance.

Summative Assessment

There will be a Summative Assessment after every term. The test is for 100 marks. Out of these, 20 marks are allotted for Formative assessment and 80 marks are allotted for written test.

The average marks of Formative 1 and 2 should be added to first Summative-I. The average marks of four Formative tests should be added to final Summative-II (Public exam).

As CCE is a school based assessment, every school should prepare their own question papers for summative assessment.

There are two papers (Paper-I & II) in Summative -I & II. Each paper carries 40 marks.

The following are the domains of assessment for both papers.

- 1. Oral performance (10 marks)
- 2. Reading comprehension (25 marks)
- 3. Vocabulary and grammar (20 marks)
- 4. Conventions of writing & spelling (5 marks)
- 5. Creative writing (Discourses) (20 marks)

Note: The marks (10) allotted for oral performance in summative assessment are based on the children oral performance during the period of particular summative assessment.

The teachers unit cum period plan should be the evidence for awarding the marks.

Details of the Major and Minor written Discourses included in the summative assessment under the domain of creative expression.

Major discourses:

Sl. No.	Group A	Group B		
1	Story/Narrative	Biography		
2	Conversation	Essay		
3	Description	Letter		
4	Play/Skit (script)	New report		
5	Interview	Speech (script)		

Minor discourses:

Sl. No.	Group A	Group B		
1	Message	Poster		
2	Notice	Invitation		
3	Diary	Profile		
4	Slogan	Placard		

Targeted discourses with indicators/ features

Conversations: Contains dialogues with ten to twelve exchanges - proper sequence of exchanges - sustaining the conversation with social norms - discourse markers (well, precisely, etc.) - dialogues apt to the context - appropriate cohesive devises - voice modulation

Descriptions: Description of objects/ things/persons creating vivid images - variety of sentence forms - proper sequence of the ideas - personal reflections on the event or person - appropriate cohesive devices.

Poems / Songs: Suitable structural patterns. - rhyme scheme - specific patterns (rhythm / structure /metre / music / theme, etc.) - expressing emotions and reflections – use of images, thoughts and feelings - use of figures of speech - assonance and alliteration - point of view.

Narrative/Story: Sequence of events and dialogues – evoking of sensory perceptions and emotions - images, setting and other details - use characterization – coherence - point of view

Diary: Expression of personal reflections, thoughts and feelings – use of variety of sentences - use of language appropriate to the mood - self criticism and future plans - point of view- coherence

Letter: Appropriate language to the context - appropriate format, layout and conventions – expressing ideas sequentially - use of persuasive language - maintaining coherence

Messages/e-mail/SMS: Relevant ideas to the context – maintaining brevity – use of conventions, layout and format – appropriate language to the content and context.

Notice /Poster / Ads / Invitation: Occasions and purposes showing the context details of venue, date, time, salutation, invitation, programme - persuasive language - organisation, layout and design – maintaining brevity – design and graphics – rhythm in language (for ads)

Slogans/Placards: Appropriate to the context - maintaining brevity and rhythm

Drama/Skit: Dialogues relevant to the context with emotions and feelings - stage directions, movements and settings - dramatic conflict: beginning, rising actions and ending - reference to costumes and props – dramatisation - theatrical performance like dialogue delivery, actions, stage sense, costumes, etc..

Compering: Arrangement of the programme sequentially as required by the context – presenting the background - highlighting the persons and the events - reviews and reflections relevant to the context – use of polite and entertaining expressions - following the conventions of the stage - use of spontaneous language in a lively manner – modulation of voice in an appealing way.

Choreography: Identification of the main theme and stanza wise themes - bringing out a single and multiple themes - identification and sequences of actions of the protagonists (main characters) – identification and sequence of actions of the chorus - maintaining proper layout of script – performance of the actions of the protagonist and the chorus.

Essay (All types): Title, introduction, thesis statement, body and conclusion - appropriate paragraphing with main ideas - supporting details and examples – organization of ideas and use of cohesive devices - maintaining coherence - point of view.

News report / Report: Appropriate headline - lead sentence (five W's) - body of the news- organisation and use of cohesive devices – coherence - reporting style (reported speech, passivization, appropriate tense) - point of view

Speech: Makes speeches /talks contextually - organisation of ideas – use of argumentative/persuasive / interactive language to substantiate views and ideas – use of discourse markers—citation of examples, quotations, etc - coherence, voice modulation and body language.

Review: States the context of the review (story/novel/drama/essay/film) - highlights and comments on certain features of the item reviewed (e.g. characters/theme/setting/events/turning points etc.) – brevity - citation from the text to substantiate the point. (authenticity)-making personal impressions – maintaining coherence.

Debates and Discussions: Expression of ideas as main points and sub points – presentation of arguments in a sequential order - citing suitable examples, quotations, and evidences – defending one's own point of view and rebutting opponent's point of view – use of discourse markers for agreeing, disagreeing, substantiating, enumerating, etc.. – use of polite expressions respecting other's views – use of logical and emotional appeals.

Biographical sketch/Profile/Autobiography: Details of the person - presentation of relevant ideas and information - organization of the data – interpretation of data and drawing inference - reflections, thoughts and feelings - anecdotes, events, achievements - point of view - organisation and the use of cohesive devices – maintaining coherence and flow.

Learning Outcomes

ENGLISH CLASS VII

The learner....

- () Responds to different kinds of instructions, requests, directions in varied contexts viz. school, bank, railways etc.
- (Participates in different activities such as role play, recitation of poetry, skit, drama, debate, speech, elocution, declamation, quiz etc, organized by school and other such organizations.
- Speaks about excerpts, dialogues, skits, short films, news and debate on television and radio, audio-video programmes from suggested websites.
- () Reads variety of texts both verbal and non verbal analytically and identifies themes, sub themes and interpret them.
- () Thinks critically, compares and contrasts characters, events, ideas, themes and relates to day to day life.
- () Reads a variety of texts for pleasure and develops one's own perceptions.
- () Uses appropriate and grammatical aspects in communication (e.g. noun, pronoun, verb, determiners, time and tense, passivization, adjectives, adverb, discourse markers and follow social etc).
- Uses appropriate vocabulary for expressing oneself using a variety of discourse makers in conversations / writing.
- () Coins new words appropriate to the context: Infers the meaning of the unfamiliar words by reading them in context.
- () Refers to a dictionary, thesaurus and encyclopedia to find meanings /spelling of words while reading and writing.
- (1) Develops mind maps about persons, events, places, and social issues; and incorporate their reflections wherever possible while writing.
- () Writes short profiles and biographical sketches depicting the characteristics and contributions of people organizes sentences coherently in English / in Braille with the help of visual / verbal clues and with a sense of audience.
- () Writes songs and poems on various themes involving various images evoking emotions.
- Writes formal and personal letters; diary, list, e-mail / SMS, etc. uses proper capitalization and punctuation.
- Writes descriptions/narratives showing sensitivity to gender, environment and appreciation of cultural diversity.
- () Writes scripts/dialogues for a drama/play and skit
- (Reads and reflect on choosen texts.







Irregular Verbs

1. beatbeatbeaten24. fallfellfallen2. becomebecome25. feedfedfed	
2. become became become 25. feed fed fed	
	•
3. begin began begun 26. feel felt felt	
4. bend bent bent 27. fight fought fought	
5. bet bet 28. find found found	
6. bite bit bitten 29. fly flew flown	
7. bleed bled bled 30. forget forgot forgotte	n
8. blow blown 31. forgive forgave forgive	ı
9 break broke broken 32 freeze froze frozen	
10. bring brought brought 33 get got gotten	
11. build built built 34 give gave given	
12. buy bought bought 35 go went gone	
13. catch caught caught 36 hang (up) hung hung	
14. choose chosen 37 have had had	
15. come came come 38 hear heard heard	
16. cost cost 39. hide hid hidden	
17. cut cut 40. hit hit	
18. dig dug dug 41. hold held held	
19. do did done 42. hurt hurt hurt	
20. draw drew drawn 43. keep kept kept	
21. drink drank drunk 44. know knew known	
22. drive drove driven 45. lay laid laid	
23. eat ate eaten	

Irregular Verbs

Present Tense	Past Tense	Present Participle	Present Tense	Past Tense	Present Participle
46. lead	led	led	74. sing	sang	sung
47. leave	left	left	75. sink	sank	sunk
48. lend	lent	lent	76. sit	sat	sat
49. let	let	let	77. sleep	slept	slept
50. lie (down)	lay	lain	78. slide	slid	slid
51. light	lit	lit	79. speak	spoke	spoken
52. lose	lost	lost	80. spend	spent	spent
53. make	made	made	81 spin	spun	spun
54. mean	meant	meant	82. stand	stood	stood
55. meet	met	met	83. steal	stole	stolen
56. pay	paid	paid	84. stick	stuck	stuck
57. put	put	put	85. sting	stung	stung
58. quit	quit	quit	86. swear	swore	sworn
59. read	read	read	87. sweep	swept	swept
60. ride	rode	ridden	88. swim	swam	swum
61. ring	rang	rung	89. take	took	taken
62. rise	rose	risen	90. teach	taught	taught
63. run	ran	run	91. tear	tore	torn
64. say	said	said	92. tell	told	told
65. see	saw	seen	93. think	thought	thought
66. sell	sold	sold	94. throw	threw	thrown
67. send	sent	sent	95. understand	understood	understood
68. set	set	set	96. wake	woke	woken
69. shake	shook	shaken	97. wear	wore	worn
70 shine	shone	shone	98. win	won	won
71. shoot	shot	shot	99 wind	wound	wound
72. shrink	shrank	shrunk	100. write	wrote	written
73. shut	shut	shut			

General Service List - Common Words of English 1001 to 1250 Words

1001.	tear	1031.	bitter	1061.	blow	1001	double
1001.		1031.			mistake	1091.	wood
	expression		yesterday	1063.		1093.	1 0
	exception		scientific	1064.		1094.	
1005.	application		flower		divide	1095.	
	belong	1036.	wheel	1066.		1096.	content
1007.		1037.		1067.		1097.	_
1008.	failure	1038.	aim		exchange	1098.	
1009.	struggle		gather	1069.	rare	/ ·	literary
		1040.	invite	1070.	commercial	1100.	
1011.	variety	1041.	moreover	1071.	request	1101.	tie
1012.	narrow	1042.	fresh	1072.	appoint	1102.	flat
1013.	theater	1043.	forest	1073.	agent	1103.	message
1014.	collection	1044.	winter	1074.	dependence	1104.	neck
1015.	rain	1045.	box	1075.	bird	1105.	hate
1016.	review	1046.	belief	1076.	wild	1106.	dirt
1017.	preserve	1047.	ordinary	1077.	motion	1107.	delight
1018.	leadership	1048.	impossible	1078.	guess	1108.	trust
1019.	clay	1049.	print	1079.	neighbor	1109.	nobody
1020.	daughter	1050.	gray	1080.	seed	1110.	valley
1021.	fellow	1051.	taste	1081.	fashion	1111.	tool
1022.	swing	1052.	lip	1082.	loan	1112.	presence
1023.	thank	1053.	speech	1083.	correct	1113.	cook
1024.	library	1054.	reference	1084.	plain	1114.	railroad
1025.	fat	1055.	stain	1085.	mail	1115.	minister
1026.	reserve	1056.	connection	1086.	retire	1116.	coffee
1027.	tour	1057.	otherwise	1087.	opposite	1117.	brush
1028.	nice	1058.	stretch	1088.	prefer	1118.	beside
1029.	warn	1059.	knife	1089.	safe	1119.	collect
1030.	ring	1060.	village	1090.	evil	1120.	guide

1122. profit 1155. brown 1188. proposal 1221. ear 1123. lord 1156. disease 1189. ought 1222. fish 1124. everybody 1157. hat 1190. victory 1223. shore 1125. prison 1158. excellent 1191. quarter 1224. operator 1126. eloud 1159. formal 1192. engine 1225. civilize 1127. slave 1160. snow 1193. customer 1226. being 1128. chairman 1161. sheet 1194. waste 1129. soil 1162. somehow 1195. fool 1130. distinguish 1163. unity 1196. intend 1229. bind 1131. introduce 1164. sky 1197. intention 1229. bind 1132. urge 1165. rough 1198. desk 1230. earn 1133. blind 1166. smooth 1299. polities 1231. pack 1134. arise 1167. weather 1200. passage 1232. colony 1135. upper 1168. steady 1201. lawyer 1233. besides 1137. membership 1170. depth 1203. climb 1235. cousin 1138. key 1171. oppose 1204. metal 1236. scale 1139. entertain 1172. deliver 1205. gradual 1237. relief 1140. soul 1173. ancient 1206. hunt 1238. explore 1141. neighborhood 1174. pray 1207. protection 1239. stem 1144. stone 1177. appearance 1210. branch 1241. musician 1144. stone 1177. appearance 1210. branch 1241. musician 1242. defend 1143. mystery 1181. coast 1214. nose 1244. somebody 1149. welcome 1182. forth 1215. mine 1246. mix 1247. smoke 1180. hurry 1213. loose 1244. somebody 1181. coast 1214. nose 1245. shadow 1185. female 1216. band 1247. smoke 1185. female 1218. risk 1249. fruit 1153. stream 1186. hide 1219. tomorrow 1250. guilt	1121.	luck	1154.	avenue	1187.	wire	1220.	remind
1124. everybody 1157. hat 1190. victory 1223. shore 1125. prison 1158. excellent 1191. quarter 1224. operator 1126. cloud 1159. formal 1192. engine 1225. civilize 1127. slave 1160. snow 1193. customer 1226. being 1227. silent 1129. soil 1162. somehow 1195. fool 1228. screen 1229. bind 1231. introduce 1164. sky 1197. intention 1231. pack 1133. blind 1166. smooth 1299. polities 1231. pack 1134. arise 1167. weather 1200. passage 1232. colony 1135. upper 1168. steady 1201. lawyer 1233. besides 1137. membership 1170. depth 1203. climb 1235. cousin 1138. key 1171. oppose 1204. metal 1236. scale 1139. entertain 1172. deliver 1205. gradual 1237. relief 1140. soul 1173. ancient 1206. hunt 1238. explore 1141. neighborhood 1174. pray 1207. protection 1239. stem 1144. stone 1177. appearance 1210. branch 1241. musician 1242. defend 1244. somebody 1145. lean 1176. birth 1209. roof 1244. somebody 1145. lean 1177. appearance 1210. branch 1244. somebody 1145. lean 1178. universe 1211. pleasure 1244. somebody 1145. lean 1176. birth 1209. roof 1244. somebody 1245. shadow 1246. mix 1249. forth 1215. mine 1246. mix 1247. smoke 1150. knee 1183. smell 1216. band 1247. smoke 1151. jump 1184. furnish 1217. aside 1249. fruit	1122.	profit	1155.	brown	1188.	proposal	1221.	ear
1124. everybody 1157. hat 1190. victory 1223. shore 1125. prison 1158. excellent 1191. quarter 1224. operator 1126. cloud 1159. formal 1192. engine 1224. operator 1127. slave 1160. snow 1193. customer 1226. being 1128. chairman 1161. sheet 1194. waste 1227. silent 1129. soil 1162. somehow 1195. fool 1228. screen 1130. distinguish 1163. unity 1196. intend 1229. bind 1131. introduce 1164. sky 1197. intention 1229. bind 1133. blind 1166. smooth 1299. politics 1231. pack 1134. arise 1167. weather 1200. passage 1232. colony 1135. upper 1168. steady 1201. lawyer 1233. besides 1137. membership 1170. depth 1203. climb 1235. cousin 1138. key 1171. oppose 1204. metal 1236. scale 1139. entertain 1172. deliver 1205. gradual 1237. relief 1140. soul 1173. ancient 1206. hunt<	1123.	lord	1156.	disease	1189.	ought	1222.	fish
1125. prison 1158. excellent 1191. quarter 1224. operator 1126. cloud 1159. formal 1192. engine 1225. civilize 1127. slave 1160. snow 1193. customer 1226. being 1128. chairman 1161. sheet 1194. waste 1227. silent 1129. soil 1162. somehow 1195. fool 1228. screen 1130. distinguish 1163. unity 1196. intend 1229. bind 1131. introduce 1165. rough 1198. desk 1230. earn 1133. blind 1166. smooth 1299. politics 1231. pack 1135. upper 1168. steady 1201. lawyer 1233. besides 1136. curve 1169. threaten 1202. root 1234. slip 1137. membership 1170. depth 1203. climb 1235. cousin 1138. key 1171. oppose 1204. metal 1236. scale 1139. entertain 1172. deliver 1205. gradual 1237. relief 1140. soul 1173. ancient 1206. hunt 1238. explore 1141. neighborhood 1174. pray 1207. protectio	1124.	everybody	1157.	hat	1190.	victory	1223.	shore
1126. cloud 1159. formal 1192. engine 1225. civilize 1127. slave 1160. snow 1193. customer 1226. being 1128. chairman 1161. sheet 1194. waste 1227. silent 1129. soil 1162. somehow 1195. fool 1228. screen 1131. introduce 1164. sky 1197. intention 1229. bind 1132. urge 1165. rough 1198. desk 1230. earn 1133. blind 1166. smooth 1299. politics 1231. pack 1134. arise 1167. weather 1200. passage 1232. colony 1135. upper 1168. steady 1201. lawyer 1233. besides 1136. curve 1169. threaten 1202. root 1234. slip 1137. membership 1170. depth 1203. climb 1235. cousin 1138. key 1171. oppose 1204. metal 1236. scale 1139. entertain 1172. deliver 1205. gradual 1237. relief 1140. soul 1173. ancient 1206. hunt 1238. explore 1141. neighborhood 1174. pray 1207. protection	1125.	prison	1158.	excellent	1191.	quarter	1224.	
1127. slave 1160. snow 1193. customer 1226. being 1128. chairman 1161. sheet 1194. waste 1227. silent 1129. soil 1162. somehow 1195. fool 1228. sorcen 1130. distinguish 1163. unity 1196. intend 1229. bind 1131. introduce 1164. sky 1197. intention 1230. earn 1133. blind 1166. smooth 1299. politics 1231. pack 1134. arise 1167. weather 1200. passage 1232. colony 1135. upper 1168. steady 1201. lawyer 1233. besides 1136. curve 1169. threaten 1202. root 1234. slip 1137. membership 1170. depth 1203. climb 1235. cousin 1138. key 1171. oppose 1204. metal 1236. scale 1139. entertain 1172. deliver 1205. gradual 1237. relief 1140. soul 1173. ancient 1206. hunt 1238. explore 1141. neighborhood 1174. pray 1207. protection 1239. stem 1144. stone 1177. appearance 1210. branch<	1126.	cloud	1159.	formal	1192.	engine		1
1128. chairman 1161. sheet 1194. waste 1227. silent 1129. soil 1162. somehow 1195. fool 1228. screen 1131. introduce 1164. sky 1197. intention 1229. bind 1132. urge 1165. rough 1198. desk 1230. earn 1133. blind 1166. smooth 1299. politics 1231. pack 1134. arise 1167. weather 1200. passage 1232. colony 1135. upper 1168. steady 1201. lawyer 1233. besides 1136. curve 1169. threaten 1202. root 1234. slip 1137. membership 1170. depth 1203. climb 1235. cousin 1138. key 1171. oppose 1204. metal 1236. scale 1139. entertain 1172. deliver 1205. gradual 1237. relief 1140. soul 1173. ancient 1206. hunt 1238. explore 1141. neighborhood 1174. pray 1207. protection 1239. stem 1142. friendly 1175. adopt 1208. satisfy 1240. brain 1144. stone 1177. appearance 1210. branch	1127.	slave	1160.	snow	1193.	customer		
1129. soil 1162. somehow 1195. fool 1228. screen 1229. bind 1230. earn 1231. pack 1231. pack 1231. pack 1232. colony 1233. blind 1166. smooth 1299. polities 1231. pack 1232. colony 1233. besides 1232. colony 1233. besides 1234. slip 1235. cousin 1236. curve 1169. threaten 1202. root 1234. slip 1235. cousin 1236. scale 1237. relief 1239. entertain 1170. depth 1203. climb 1235. cousin 1236. scale 1237. relief 1239. entertain 1172. deliver 1205. gradual 1237. relief 1236. scale 1237. relief 1238. explore 1241. neighborhood 1174. pray 1207. protection 1238. explore 1241. neighborhood 1174. pray 1207. protection 1239. stem 1240. brain 1240. brain 1241. musician 1241. musician 1242. defend 1243. bend 1244. somebody 1245. shadow 1246. mix 1246. mix 1247. smoke 1248. description 1250. knee 1183. smell 1216. band 1248. description 1252. snake 1185. female 1218. risk 1249. fruit	1128.	chairman	1161.	sheet	1194.	waste		
1130. distinguish 1163. unity 1196. intend 1229. bind 1230. earn 1131. introduce 1165. rough 1198. desk 1230. earn 1231. pack 1231. pack 1232. colony 1134. arise 1167. weather 1200. passage 1232. colony 1135. upper 1168. steady 1201. lawyer 1233. besides 1136. curve 1169. threaten 1202. root 1234. slip 1137. membership 1170. depth 1203. climb 1235. cousin 1138. key 1171. oppose 1204. metal 1236. scale 1139. entertain 1172. deliver 1205. gradual 1237. relief 1140. soul 1173. ancient 1206. hunt 1238. explore 1141. neighborhood 1174. pray 1207. protection 1239. stem 1142. friendly 1175. adopt 1208. satisfy 1240. brain 1144. stone 1177. appearance 1210. branch 1144. stone 1177. appearance 1210. branch 1241. musician 1242. defend 1243. bend 1244. somebody 1145. lean 1178. universe 1211. pleasure 1244. somebody 1245. shadow 1246. mix 1149. welcome 1182. forth 1215. mine 1246. mix 1247. smoke 1151. jump 1184. furnish 1217. aside 1248. description 1152. snake 1185. female 1218. risk 1249. fruit	1129.	soil	1162.	somehow	1195.	fool	· ·	
1131. introduce 1164. sky 1197. intention 1230. earn 1231. pack 1231. pack 1231. pack 1232. colony 1134. arise 1167. weather 1200. passage 1232. colony 1233. besides 1236. curve 1168. steady 1201. lawyer 1233. besides 1236. curve 1169. threaten 1202. root 1234. slip 1235. cousin 1236. scale 1237. membership 1170. depth 1203. climb 1235. cousin 1236. scale 1237. relief 1238. explore 1239. entertain 1172. deliver 1205. gradual 1237. relief 1240. soul 1173. ancient 1206. hunt 1238. explore 1241. neighborhood 1174. pray 1207. protection 1239. stem 1240. brain 1240. brain 1240. brain 1240. brain 1241. musician 1241. musician 1242. defend 1243. bend 1244. somebody 1245. shadow 1245. shadow 1246. mix 1246. mix 1247. smoke 1150. knee 1183. smell 1216. band 1248. description 1152. snake 1185. female 1218. risk 1249. fruit	1130.	distinguish	1163.	unity	1196.	intend		
1132. urge 1165. rough 1196. desk 1133. blind 1166. smooth 1299. politics 1231. pack 1134. arise 1167. weather 1200. passage 1232. colony 1135. upper 1168. steady 1201. lawyer 1233. besides 1136. curve 1169. threaten 1202. root 1234. slip 1137. membership 1170. depth 1203. climb 1235. cousin 1138. key 1171. oppose 1204. metal 1236. scale 1139. entertain 1172. deliver 1205. gradual 1237. relief 1140. soul 1173. ancient 1206. hunt 1238. explore 1141. neighborhood 1174. pray 1207. protection 1239. stem 1142. friendly 1175. adopt 1208. satisfy 1240. brain 1143. pair 1176. birth 1209. roof 1241. musician 1144. stone 1177. appearance 1210. branch 1242. defend 1145. lean 1178. universe 1211. pleasure 1242. defend 1146. protect 1179. busy 1212. witness 1244. somebody 1148. mystery 1181. coast 1214. nose	1131.	introduce	1164.	sky	1197.	intention		
1134. arise 1167. weather 1200. passage 1232. colony 1135. upper 1168. steady 1201. lawyer 1233. besides 1136. curve 1169. threaten 1202. root 1234. slip 1137. membership 1170. depth 1203. climb 1235. cousin 1138. key 1171. oppose 1204. metal 1236. scale 1139. entertain 1172. deliver 1205. gradual 1237. relief 1140. soul 1173. ancient 1206. hunt 1238. explore 1141. neighborhood 1174. pray 1207. protection 1239. stem 1142. friendly 1175. adopt 1208. satisfy 1240. brain 1143. pair 1176. birth 1209. roof 1241. musician 1144. stone 1177. appearance 1210. branch 1242. defend 1145. lean 1178. universe 1211. pleasure 1243. bend 1147. advertise 1180. hurry 1213. loose 1244. somebody 1148. mystery 1181. coast 1214. nose 1245. shadow 1149. welcome 1182. forth 1215. mine 1246. mix 1150. knee 1183. smell	1132.	urge	1165.	rough	1198.	desk		
1135. upper 1168. steady 1201. lawyer 1233. besides 1136. curve 1169. threaten 1202. root 1234. slip 1137. membership 1170. depth 1203. climb 1235. cousin 1138. key 1171. oppose 1204. metal 1236. scale 1139. entertain 1172. deliver 1205. gradual 1237. relief 1140. soul 1173. ancient 1206. hunt 1238. explore 1141. neighborhood 1174. pray 1207. protection 1239. stem 1142. friendly 1175. adopt 1208. satisfy 1240. brain 1143. pair 1176. birth 1209. roof 1241. musician 1144. stone 1177. appearance 1210. branch 1242. defend 1145. lean 1178. universe 1211. pleasure 1242. defend 1146. protect 1179. busy 1212. witness 1243. bend 1147. advertise 1180. hurry 1213. loose 1244. somebody 1148. mystery 1181. coast 1214. nose 1245. shadow 1149. welcome 1182. forth 1215. mine 1246. mix 1150. knee 1183. smell <	1133.	blind	1166.	smooth	1299.	politics		-
1136. curve 1169. threaten 1202. root 1234. slip 1137. membership 1170. depth 1203. climb 1235. cousin 1138. key 1171. oppose 1204. metal 1236. scale 1139. entertain 1172. deliver 1205. gradual 1237. relief 1140. soul 1173. ancient 1206. hunt 1238. explore 1141. neighborhood 1174. pray 1207. protection 1239. stem 1142. friendly 1175. adopt 1208. satisfy 1240. brain 1143. pair 1176. birth 1209. roof 1241. musician 1144. stone 1177. appearance 1210. branch 1242. defend 1145. lean 1178. universe 1211. pleasure 1242. defend 1147. advertise 1180. hurry 1213. loose 1244. somebody 1148. mystery 1181. coast 1214. nose 1245. shadow 1149. welcome 1182. forth 1215. mine 1246. mix 1150. knee 1183. smell 1216. band 1247. smoke 1151. jump 1184. furnish 1217. aside 1248. description 1152. snake 1185. female	1134.	arise	1167.	weather	1200.	passage		,
1137. membership 1170. depth 1203. climb 1235. cousin 1138. key 1171. oppose 1204. metal 1236. scale 1139. entertain 1172. deliver 1205. gradual 1237. relief 1140. soul 1173. ancient 1206. hunt 1238. explore 1141. neighborhood 1174. pray 1207. protection 1239. stem 1142. friendly 1175. adopt 1208. satisfy 1240. brain 1143. pair 1176. birth 1209. roof 1241. musician 1144. stone 1177. appearance 1210. branch 1242. defend 1145. lean 1178. universe 1211. pleasure 1242. defend 1146. protect 1179. busy 1212. witness 1243. bend 1147. advertise 1180. hurry 1213. loose 1244. somebody 1148. mystery 1181. coast 1214. nose 1245. shadow 1149. welcome 1182. forth 1215. mine 1246. mix 1150. knee 1183. smell 1216. band 1247. smoke 1151. jump 1184. furnish 1217. aside	1135.	upper	1168.	steady	1201.	lawyer	1233.	
1138. key 1171. oppose 1204. metal 1236. scale 1139. entertain 1172. deliver 1205. gradual 1237. relief 1140. soul 1173. ancient 1206. hunt 1238. explore 1141. neighborhood 1174. pray 1207. protection 1239. stem 1142. friendly 1175. adopt 1208. satisfy 1240. brain 1143. pair 1176. birth 1209. roof 1241. musician 1144. stone 1177. appearance 1210. branch 1242. defend 1145. lean 1178. universe 1211. pleasure 1242. defend 1146. protect 1179. busy 1212. witness 1243. bend 1147. advertise 1180. hurry 1213. loose 1244. somebody 1148. mystery 1181. coast 1214. nose 1245. shadow 1149. welcome 1182. forth 1215. mine 1246. mix 1150. knee 1183. smell 1216. band 1247. smoke 1151. jump 1184. furnish 1217. aside 1248. description 1152. snake 1185. female 1218. risk 1249. fruit	1136.	curve	1169.	threaten	1202.	root	1234.	slip
1139. entertain 1172. deliver 1205. gradual 1237. relief 1140. soul 1173. ancient 1206. hunt 1238. explore 1141. neighborhood 1174. pray 1207. protection 1239. stem 1142. friendly 1175. adopt 1208. satisfy 1240. brain 1143. pair 1176. birth 1209. roof 1241. musician 1144. stone 1177. appearance 1210. branch 1242. defend 1145. lean 1178. universe 1211. pleasure 1242. defend 1146. protect 1179. busy 1212. witness 1243. bend 1147. advertise 1180. hurry 1213. loose 1244. somebody 1148. mystery 1181. coast 1214. nose 1245. shadow 1149. welcome 1182. forth 1215. mine 1246. mix 1150. knee 1183. smell 1216. band 1247. smoke 1151. jump 1184. furnish 1217. aside 1248. description 1152. snake 1185. female 1218. risk 1249. fruit	1137.	membership	1170.	depth	1203.	climb	1235.	cousin
1140. soul 1173. ancient 1206. hunt 1238. explore 1141. neighborhood 1174. pray 1207. protection 1239. stem 1142. friendly 1175. adopt 1208. satisfy 1240. brain 1143. pair 1176. birth 1209. roof 1241. musician 1144. stone 1177. appearance 1210. branch 1242. defend 1145. lean 1178. universe 1211. pleasure 1243. bend 1146. protect 1179. busy 1212. witness 1243. bend 1147. advertise 1180. hurry 1213. loose 1244. somebody 1148. mystery 1181. coast 1214. nose 1245. shadow 1149. welcome 1182. forth 1215. mine 1246. mix 1150. knee 1183. smell 1216. band 1247. smoke 1151. jump 1184. furnish 1217. aside 1248. description 1152. snake 1185. female 1218. risk 1249. fruit	1138.	key	1171.	oppose	1204.	metal	1236.	scale
1141. neighborhood 1174. pray 1207. protection 1239. stem 1142. friendly 1175. adopt 1208. satisfy 1240. brain 1143. pair 1176. birth 1209. roof 1241. musician 1144. stone 1177. appearance 1210. branch 1242. defend 1145. lean 1178. universe 1211. pleasure 1243. bend 1146. protect 1179. busy 1212. witness 1244. somebody 1148. mystery 1181. coast 1214. nose 1245. shadow 1149. welcome 1182. forth 1215. mine 1246. mix 1150. knee 1183. smell 1216. band 1247. smoke 1151. jump 1184. furnish 1217. aside 1248. description 1152. snake 1185. female 1218. risk 1249. fruit	1139.	entertain	1172.	deliver	1205.	gradual	1237.	relief
1142. friendly 1175. adopt 1208. satisfy 1240. brain 1143. pair 1176. birth 1209. roof 1241. musician 1144. stone 1177. appearance 1210. branch 1242. defend 1145. lean 1178. universe 1211. pleasure 1243. bend 1146. protect 1179. busy 1212. witness 1244. somebody 1147. advertise 1180. hurry 1213. loose 1244. somebody 1148. mystery 1181. coast 1214. nose 1245. shadow 1149. welcome 1182. forth 1215. mine 1246. mix 1150. knee 1183. smell 1216. band 1247. smoke 1151. jump 1184. furnish 1217. aside 1248. description 1152. snake 1185. female 1218. risk 1249. fruit	1140.	soul	1173.	ancient			1238.	explore
1143. pair 1176. birth 1209. roof 1241. musician 1144. stone 1177. appearance 1210. branch 1242. defend 1145. lean 1178. universe 1211. pleasure 1146. protect 1179. busy 1212. witness 1147. advertise 1180. hurry 1213. loose 1148. mystery 1181. coast 1214. nose 1149. welcome 1182. forth 1215. mine 1150. knee 1183. smell 1216. band 1151. jump 1184. furnish 1217. aside 1248. description 1152. snake 1185. female 1218. risk 1249. fruit	1141.	neighborhood	1174.	pray		•	1239.	stem
1144. stone 1177. appearance 1210. branch 1241. musician 1145. lean 1178. universe 1211. pleasure 1242. defend 1146. protect 1179. busy 1212. witness 1243. bend 1147. advertise 1180. hurry 1213. loose 1244. somebody 1148. mystery 1181. coast 1214. nose 1245. shadow 1149. welcome 1182. forth 1215. mine 1246. mix 1150. knee 1183. smell 1216. band 1247. smoke 1151. jump 1184. furnish 1217. aside 1248. description 1152. snake 1185. female 1218. risk 1249. fruit		•				•	1240.	brain
1145. lean 1178. universe 1211. pleasure 1242. defend 1146. protect 1179. busy 1212. witness 1243. bend 1147. advertise 1180. hurry 1213. loose 1244. somebody 1148. mystery 1181. coast 1214. nose 1245. shadow 1149. welcome 1182. forth 1215. mine 1246. mix 1150. knee 1183. smell 1216. band 1247. smoke 1151. jump 1184. furnish 1217. aside 1248. description 1152. snake 1185. female 1218. risk 1249. fruit		•		birth			1241.	musician
1146. protect 1179. busy 1212. witness 1147. advertise 1180. hurry 1213. loose 1148. mystery 1181. coast 1214. nose 1149. welcome 1182. forth 1215. mine 1150. knee 1183. smell 1216. band 1151. jump 1184. furnish 1217. aside 1152. snake 1185. female 1218. risk				**			1242.	defend
1147. advertise 1180. hurry 1213. loose 1244. somebody 1148. mystery 1181. coast 1214. nose 1245. shadow 1149. welcome 1182. forth 1215. mine 1246. mix 1150. knee 1183. smell 1216. band 1247. smoke 1151. jump 1184. furnish 1217. aside 1248. description 1152. snake 1185. female 1218. risk 1249. fruit						-	1243.	bend
1147. advertise 1180. hurry 1213. loose 1148. mystery 1181. coast 1214. nose 1149. welcome 1182. forth 1215. mine 1150. knee 1183. smell 1216. band 1151. jump 1184. furnish 1217. aside 1152. snake 1185. female 1218. risk				•			1244.	somebody
1148. mystery 1181. coast 1214. nose 1149. welcome 1182. forth 1215. mine 1150. knee 1183. smell 1216. band 1151. jump 1184. furnish 1217. aside 1152. snake 1185. female 1218. risk 1246. mix 1247. smoke 1248. description 1248. description 1249. fruit				•				,
1149. Welcome 1182. Torth 1213. mine 1150. knee 1183. smell 1216. band 1151. jump 1184. furnish 1217. aside 1152. snake 1185. female 1218. risk 1247. smoke 1248. description 1249. fruit								
1150. kliee 1185. shieh 1210. balld 1151. jump 1184. furnish 1217. aside 1248. description 1152. snake 1185. female 1218. risk 1249. fruit								
1152. snake 1185. female 1218. risk 1249. fruit								
								•
1155. stream 1186. nide 1219. tomorrow 1250. guilt								
	1153.	stream	1186.	піае	1219.	ıomorrow	1230.	guiii

Mid Day Meal Scheme Upper Primary Classes (VI - VIII)

I. Menu:

Day	Menu
Monday	Egg and Sambar
Tuesday	Vegetables
Wednesday	Dal and Green leaves
Thursday	Egg and Sambar
Friday	Vegetables
Saturday	Dal and Green leaves

II. Food Norms:

CI		Upper Primary (VI - VIII)				
Sl. No.	Food item	Quantity (in gms.)	Calories	Protein content (in gms.)		
1	Food Grains (Wheat/Rice)	150	510	12		
2	Pulses	30	100	4		
3	Vegetables	75	30	_		
4	Oil & Fat	7.5	55	4		
5	Any other item [Egg/Banana]	Twice a Week	160	12		

III. Cooking cost w.e.f. 01-04-2012:

Upper Primary							
Central	State	Total					
3.49	1.16	4.65					

IV. Age-wise Height and Weight for Boys and Girls:

Sl.		Girls		Age in	Boys	
No.	Class	Height (Cm.)	Weight (Kg.)	years	Height (Cm.)	Weight (Kg.)
1	VI	137.5	31.4	11	138.3	32.5
2	VII	140.0	32.2	12	142.2	33.5
2	VIII	147.0	37.0	13	148.0	38.7

Note to the students

Dear Student,

- As you all know, your English textbook is student-friendly and interactive in nature.
- The new teaching methods and the activities given in the textbook demand your active participation.
- The questions the teacher asks at various stages of learning may have more than one answer;
- you are expected to express your ideas and thoughts freely.

What you have to do

- You learn most of the things through interactions, discussions and sharing; better learning takes place when you participate in them actively.
- Try to understand the main ideas by guessing the meaning of words and sentences. You may use the glossary given at the end of the text or use a dictionary.
- Try to identify the features of the text (such as story, essay, poem, etc.) you are reading and share them with your classmates.
- While working in groups, take turns to share what you could understand, what you could not understand and the parts you liked the most.
- Think critically (offer multiple points of view) to answer the questions the teacher asks you.
- Your teacher will give you a possible writing task (conversation, description, narrative, etc.) after reading a part of the text. Brainstorm the task in the whole class and then attempt it individually and present it before the group /class.
- After getting further inputs/feedback from your teacher / group, work individually to improve your writing. Share your writing with your group to refine it.
- The project work and the study skills are as important as the other components in a unit.
- Most of the examination will be text independent. You will get unseen texts to answer writing tasks relating to language.
- At the end of each unit you will find a page meant for self assessment. You are expected to read the statements and respond to them.
- Since most of the examination will be text independent, the guides and question banks may not be of much use to you for your examinations.
- You can improve your language by interacting in English with your friends and teachers and by reading stories, newspapers, etc. and by listening to and watching, English programmes on TV.
- If you are not able to express your ideas in English, you can share them in your mother tongue. Later, collectively decide how to say it in English.

Wish you happy learning!

TEXTBOOK DEVELOPMENT & PUBLISHING COMMITTEE

Chief Production Officer : Smt B. Seshu Kumari, Director, SCERT, Hyderabad.

Chief Production Organiser : Sri B. Sudhakar, Director, Govt. Textbook Press, Hyderabad.

Organising Incharge : Dr. Nannuru Upender Reddy, Prof. & Head,

Curriculum and Textbook Department, SCERT, Hyderabad.

Asst. Organising Incharge : Sri K. Yadagiri, Lecturer, C&T Dept, SCERT, Hyderabad.

Textbook Development Committee

Members -

Sri Navuluri Peraiah, SA, ZPHS, Ponnaluru, Prakasam District.

Smt K. Arogyam, SA, ZPSS, Nagineniprolu, Khammam Dist.

Sri V. Johnson, Chief Tutor, DCE, Krishna Dist.

Sri V. Krishna, SA, ZPHS, Settipeta, Nidadavole, W.G.Dist.

Dr. T.T.P. Mohan Babu, SA, ZPHS, Mudigubba, Anantapur Dist.

Sri J.V.L. Narasimha Rao, SA, ZPHS, Mummidivaram, E.G.Dist.

Smt V.V.R. Padmavathi, SA, GHS, Mudfort, Hyderabad Dist.

Sri B. Paul, PGT, APSWR Jr. College, Naidupeta, Nellore Dist.

Sri S.D. Ravi Pratap, SA, ZPSS, Hemachandrapuram, Khammam Dist.

Sri K. Ramesh Rao, SA, GHS, Huzurabad, Karimnagar Dist.

Academic Coordinator

Sri K. Venkata Rama Rayudu, HM, ZPHS, Patha Tungapadu, E.G. Dist.

Chief Coordinator

Dr. P. Jani Reddy, Lecturer, DIET, Vikarabad, Ranga Reddy Dist.

Academic Advisors

Dr. Javasheelan, Rtd. Professor, E.F.L.U., Hyderabad

Dr. D. Kanakadurga, Rtd. Professor, Osmania University, Hyderabad.

Smt Adithi Majumder, Faculty Assistant, Vidya Bhawan Education Resource Centre, Udaipur.

Editors

Dr. A.L.Khanna, ELT Consultant, Formerly Assoc. Professor, University of Delhi. **Dr. K. N. Anandan**, Linguist & ELT Expert, Kerala.

Chief Editor

Dr. Rama Kant Agnihotri, Rtd. Professor, University of Delhi.

Illustrators

Sri Syed Hashmathullah, DM, GHS, Kazipet, Warangal Dist. **Sri J. Venkataswamy,** SA, CTE, Mahaboobnagar Dist.

